

Clerk: Lisa Antrobus Governance Support

Telephone: 01803 207013

E-mail address: <u>governance.support@torbay.gov.uk</u>

Date: Thursday, 19 September 2019

Town Hall
Castle Circus
Torquay
TQ1 3DR

Dear Member


AUDIT COMMITTEE - WEDNESDAY, 25 SEPTEMBER 2019

I am now able to enclose, for consideration at the Wednesday, 25 September 2019 meeting of the Audit Committee, the following reports that were unavailable when the agenda was printed.

Agenda No	Item	Page	
5.	Grant Thornton - The Audit Findings for Torbay Council	(Pages 54 - 83)	
6.	Statement of Accounts and Annual Governance Statement 2018/2019	(Pages 84 - 245)	
9.	Corporate Fraud Update	(Pages 246 - 282)	

Yours sincerely

Lisa Antrobus Clerk



The Audit Findings for Torbay Council

Year ended 31 March 2019
On
17 September 2019



Contents



Your key Grant Thornton team members are:

Sarah Ironmonger

A. Action plan

Audit adjustments

Follow up of prior year recommendations

Key Audit Partner

T: 020 7865 2997

Sarah.L.Ironmonger@uk.gt.com

Mark Bartlett

Manager

T: 0117 305 7896 E: mark.bartlett@uk.gt.com

Jonathan Stancombe

Executive

T: 0117 305 7733

E: jonathan.p.stancombe@uk.gt.com

Section	Page
1. Headlines	3
2. Financial statements	4
3. Value for money	15
4. Independence and ethics	21
Appendices	

D. Fees 26 E. Audit Opinion 27

The contents of this report relate only to those matters which came to our attention during the conduct of our normal audit procedures which are designed for the purpose of expressing our opinion on the financial statements. Our audit is not designed to test all internal controls or identify all areas of control weakness. However, where, as part of our testing, we identify control weaknesses, we will report these to you. In consequence, our work cannot be relied upon to disclose all defalcations or other irregularities, or to include all possible improvements in internal control that a more extensive special examination might identify. This report has been prepared solely for your benefit and should not be quoted in whole or in part without our prior written consent. We do not accept any responsibility for any loss occasioned to any third party acting, or refraining from acting on the basis of the content of this report, as this report was not prepared for, nor intended for, any other purpose.

Grant Thornton UK LLP is a limited liability partnership registered in England and Wales: No.OC307742. Registered office: 30 Finsbury Square, London, EC2A 1AG. A list of members is available from our registered office. Grant Thornton UK LLP is authorised and regulated by the Financial Conduct Authority. Grant Thornton UK LLP is a member firm of Grant Thornton International Ltd (GTIL). GTIL and the member firms are not a worldwide partnership. Services are delivered by the member firms. GTIL and its member firms are not agents of, and do not obligate, one another and are not liable for one another's acts or omissions.

22

23

Headlines

This table summarises the key findings and other matters arising from the statutory audit of Torbay Council ('the Council') and the preparation of the group and Council's financial statements for the year ended 31 March 2019 for those charged with governance.

Financial Statements

Under International Standards of Audit (UK) (ISAs) and the National Audit Office (NAO) Code of Audit Practice ('the Code'), we are required to report whether, in our opinion, the [group and] Council's financial statements:

- give a true and fair view of the financial position of the group and Council and the group and Council's income and expenditure for the year; and
- have been properly prepared in accordance with the CIPFA/LASAAC code of practice on local authority accounting and prepared in accordance with the Local Audit and Accountability Act 2014.

We are also required to report whether other information published together with the audited financial statements (including the Annual Governance Statement (AGS), Narrative Report and Pension Fund Financial Statements), is materially inconsistent with the financial statements or our knowledge obtained in the audit or otherwise appears to be materially misstated.

Following discussions with officers during May 2019, we revised our onsite visit from June to August 2019 due to resourcing constraints within Grant Thornton for which we apologise. Torbay Council met the requirement to publish your accounts by 31 July 2019 with an explanation setting out that the audit was ongoing. Our audit work was completed on site during August. We anticipate being able to give our audit opinion before the statutory audit deadline of 30 September 2019. For 2019/20 we are working to resolve the challenges on resource constraints with the aim of enabling you to publish audited accounts by 31 July 2020.

Our findings are summarised on pages 5 to 14. We have not identified any amendments to the financial statements that have resulted in an adjustment to your Comprehensive Income and Expenditure Statement. Audit adjustments are detailed in Appendix C. Audit adjustments are detailed in Appendix C. We have also raised recommendations for management as a result of our audit work in Appendix A. Our follow up of recommendations from the prior year's audit are detailed in Appendix B.

Our work is substantially complete and there are no matters of which we are aware that would require modification of our audit opinion [Appendix E] or material changes to the financial statements, subject to the following outstanding matters;

- final clearance of officer responses on grants income, related parties and EFA
- completion of our internal quality review processes;
- receipt of management representation letter; and
- review of the final set of financial statements.

We have concluded that the other information to be published with the financial statements is consistent with our knowledge of your organisation and the financial statements we have audited.

Our anticipated audit report opinion will be unmodified.

Headlines (continued)

Value for Money arrangements	Under the National Audit Office (NAO) Code of Audit Practice ('the Code'), we are required to report if, in our opinion, the Council has made proper arrangements to secure economy, efficiency and effectiveness in its use of resources ('the value for money (VFM) conclusion').	We have completed our risk based review of your value for money arrangements. We have concluded that Torbay Council has proper arrangements to secure economy, efficiency and effectiveness in its use of resources, except for in relation to understanding and using appropriate and reliable financial and performance information to support informed decision making and performance management and for planning, organising and developing the workforce effectively to deliver strategic priorities.
		We therefore anticipate issuing a qualified 'except for' value for money conclusion, as detailed in Appendix E. Our findings are summarised on pages 14 to 20.
Statutory duties	The Local Audit and Accountability Act 2014 ('the Act') also	We have not exercised any of our additional statutory powers or duties.
	requires us to: • report to you if we have applied any of the additional powers and duties ascribed to us under the Act; and	We have completed the majority of work under the Code and expect to be able to certify the completion of the audit when we give our audit opinion.
Page	 To certify the closure of the audit. 	

Acknowledgements

We would like to take this opportunity to record our appreciation for the assistance provided by the finance team and other staff during our audit.



Summary

Overview of the scope of our audit

This Audit Findings Report presents the observations arising from the audit that are significant to the responsibility of those charged with governance to oversee the financial reporting process, as required by International Standard on Auditing (UK) 260 and the Code of Audit Practice ('the Code'). Its contents have been discussed with management.

As auditor we are responsible for performing the audit, in accordance with International Standards on Auditing (UK) and the Code, which is directed towards forming and expressing an opinion on the financial statements that have been prepared by management with the oversight of those charged with governance. The audit of the financial statements does not relieve management or those charged with governance of their responsibilities for the preparation of the financial statements.

Audit approach

Our audit approach was based on a thorough understanding of your business and is risk based, and in particular included:

• On evaluation of your internal controls environment, including its IT systems and Controls;

- An evaluation of the components of the group based on a measure of materiality
 considering each as a percentage of your gross revenue expenditure to assess the
 significance of the component and to determine the planned audit response. From this
 evaluation we determined that specified audit procedures for the Property, Plant and
 Equipment balances of the Torbay Economic Development Company was required,
 and
- Substantive testing on significant transactions and material account balances, including the procedures outlined in this report in relation to the key audit risks

We have not had to alter or change our audit plan, as communicated to you on 26 March 2019.

Conclusion

We have substantially completed our audit of your financial statements and subject to outstanding queries being resolved, we anticipate issuing an unqualified audit opinion following the Audit Committee meeting on 25 September 2019, as detailed in Appendix E. These outstanding items include:

- completion of our internal quality review processes;
- receipt of management representation letter; and
- review of the final set of financial statements.

Our approach to materiality

The concept of materiality is fundamental to the preparation of the financial statements and the audit process and applies not only to the monetary misstatements but also to disclosure requirements and adherence to acceptable accounting practice and applicable law.

Materiality calculations remain the same as reported in our audit plan. We detail in the table below our determination of materiality for Torbay Council.

	Group Amount (£)	Council Amount (£)	Qualitative factors considered
Materiality for the financial statements	6,208k	5,748k	Based on 2% for your gross expenditure for the year
Performance materiality	4,656k	4,311k	Using 75% of materiality to reflect our assessment of risk
Trivial matters	310k	287k	5% of materiality
Materiality for senior officer remuneration	20k	20k	Potential public interest in these figures



Significant findings – audit risks

Risks identified in our Audit Plan

Commentary



Improper revenue recognition

Under ISA (UK) 240 there is a rebuttable presumed risk that revenue may be misstated due to the improper recognition of revenue.

This presumption can be rebutted if the auditor concludes that there is no risk of material misstatement due to fraud relating to revenue recognition.

Auditor commentary

Having considered the risk factors set out in ISA240 and the nature of your revenue streams, we have determined that the risk of fraud arising from revenue recognition can be rebutted, because:

- there is little incentive to manipulate revenue recognition
- · opportunities to manipulate revenue recognition are very limited
- the culture and ethical frameworks of local authorities, including Torbay Council, mean that all forms of fraud are seen as unacceptable

Therefore we do not consider this to be a significant risk for Torbay Council.



Management override of controls

Under ISA (UK) 240 there is a non-rebuttable presumed risk that the risk of management override of controls is present in all entities. You face external scrutiny of your spending and this could potentially place management under undue pressure in terms of how they report performance.

We therefore identified management override of control, in particular journals, management estimates and transactions outside the course of business as a significant risk, which was one of the most significant assessed risks of material misstatement.

Auditor commentary

We have undertaken the following work in relation to this risk:

- evaluated the design effectiveness of management controls over journals
- · analysed the journals listing and determine the criteria for selecting high risk unusual journals
- tested unusual journals recorded during the year and after the draft accounts stage for appropriateness and corroboration
- gained an understanding of the accounting estimates and critical judgements applied made by management and considered their reasonableness with regard to corroborative evidence
- evaluated the rationale for any changes in accounting policies, estimates or significant unusual transactions.

Our audit work has not identified any issues in relation to management override of controls.



Significant findings – audit risks

Risks identified in our Audit Plan

Commentary



Valuation of land and buildings

You revalue your land and buildings on a rolling fiveyearly basis. This valuation represents a significant estimate by management in the financial statements due to the size of the numbers involved (£297m) and the sensitivity of this estimate to changes in key assumptions. Additionally, where a rolling programme is used, management needs to ensure the carrying value in your financial statements is not materially different from the current value or the fair value (for surplus assets) at the financial statements date.

We therefore identified valuation of land and buildings, particularly revaluations and impairments, as a significant risk, which was one of the most significant assessed risks of material misstatement, and a key audit matter.

Auditor commentary

We have undertaken the following work in relation to this risk:

- evaluated management's processes and assumptions for the calculation of the estimate, the instructions issued to the valuation expert and the scope of their work
- · evaluated the competence, capabilities and objectivity of the valuation expert
- · written to the valuer to confirm the basis on which the valuation was carried out
- challenged the information and assumptions used by the valuer to assess completeness and consistency with our understanding
- · tested revaluations made during the year to see if they had been input correctly into your asset register
- evaluated the assumptions made by management for those assets not revalued during the year and how management has satisfied themselves that these are not materially different to current value at year end.

Our audit work has not identified any significant issues in relation to the valuation of land and buildings.



Significant findings – audit risks

Risks identified in our Audit Plan

Commentary



Valuation of pension fund net liability

Your pension fund net liability, as reflected in its balance sheet as the net defined benefit liability, represents a significant estimate in the financial statements.

The pension fund net liability is considered a significant estimate due to the size of the numbers involved (£186m) in your balance sheet) and the sensitivity of the estimate to changes in key assumptions.

We therefore identified valuation of your pension fund net liability as a significant risk, which was one of the most significant assessed risks of material misstatement, and a key audit matter.

Auditor commentary

We have undertaken the following work in relation to this risk:

- updated our understanding of the processes and controls put in place by management to ensure that your pension fund net liability is not materially misstated and evaluate the design of the associated controls
- evaluated the instructions issued by management to their management expert (an actuary) for this estimate and the scope of the actuary's work
- · assessed the competence, capabilities and objectivity of the actuary who carried out your pension fund valuation
- assessed the accuracy and completeness of the information provided by you to your actuary to estimate the liability
- tested the consistency of the pension fund asset and liability and disclosures in the notes to the core financial statements with the actuarial report from the actuary
- undertaken procedures to confirm the reasonableness of the actuarial assumptions made by reviewing the report of the consulting actuary (as auditor's expert) and performing any additional procedures suggested within the report
- obtained assurances from the auditor of Devon Pension Fund as to the controls surrounding the validity and accuracy
 of membership data; contributions data and benefits data sent to the actuary by the pension fund and the fund assets
 valuation in the pension fund financial statements
- considered your arrangements in respect of the McCloud judgement and undertaken procedures to confirm the reasonableness of the actuary's estimate of the potential impact on the Council.

Our work concluded that the actuary's estimate of £2,859k for the McCloud judgement should be adjusted for in the accounts. See page 8 for further details on this matter.

Significant findings - other issues

This section provides commentary on new issues and risks which were identified during the course of the audit that were not previously communicated in the Audit Plan and a summary of any significant control deficiencies identified during the year.

Auditor view Issue Commentary Potential impact of the McCloud judgement The Court of Appeal has ruled that there was age Discussion is ongoing in the sector regarding the We have reviewed the analysis performed by the actuary, discrimination in the LGPS and firefighters pension potential impact of the ruling on the financial statements and consider that the approach that has been taken to schemes where transitional protections were given to of Local Government bodies. arrive at this estimate is reasonable. scheme members. It is our view this relates to a past event with an obligation Although we are of the view that there is sufficient evidence and so should be reflected within the pension liability in The Government applied to the Supreme Court for to indicate that a liability is probable, we also acknowledge permission to appeal this ruling, but this permission to the accounts. the significant uncertainties relating to the estimation of the appeal was unsuccessful. The case will now be impact on the Council's liability. You requested an estimate from your actuary of the refated back to employment tribunal for remedy. potential impact of the McCloud ruling. The actuary's

The legal ruling around age discrimination (McCloud - Cours of Appeal) has implications not just for pension funds, but also for other pension schemes where they have implemented transitional arrangements on changing benefits.

Management's view is that the impact of the ruling is not material for Torbay Council, and will be considered for within future years' actuarial valuations.

estimate was of a possible increase in pension liabilities

of £2,859k.

We have included this as an unadjusted misstatement within Appendix C.

Significant findings – key judgements and estimates

Summary of management's policy Audit Comments Assessment

Land and Buildings – Other - £200 million

Other land and buildings comprises £123 million of specialised assets where there is no active market, which are required to be valued at depreciated replacement cost (DRC) at year end, reflecting the cost of a modern equivalent asset necessary to deliver the same service provision. The remainder of other land and buildings (£77 million) are not specialised in nature and are required to be valued at existing use in value (EUV) at year end. You engaged the TDA to complete the valuation of properties as at 1 April on a five yearly cyclical basis. The valuation of properties valued by the valuer has resulted in a net increase/decrease of £5.5 million.

Management has considered the year end value of non-valued properties and the potential valuation change in the assets revalued at 1 April 2018 using the valuer's knowledge of your asset base. Management's assessment of assets not revalued has identified no material change to the properties values.

We considered and completed the following in the course of our testing:

- · assessment of management's expert;
- assessment of completeness and accuracy of the underlying information used to determine the estimate;
- assessment of impact of any changes to valuation method;
- consistency of estimate against national and regional indices as per Gerald Eve report, and assessment of reasonableness of decrease in estimate; and
- assessment of adequacy of disclosure of estimate in the financial statements.

Our audit work to date has not identified any issues in respect of the estimation technique for valuation of land and buildings.

Page 6



- We disagree with the estimation process or judgements that underpin the estimate and consider the estimate to be potentially materially misstated
- We consider the estimate is unlikely to be materially misstated however management's estimation process contains assumptions we consider optimistic
 We consider the estimate is unlikely to be materially misstated however management's estimation process contains assumptions we consider cautious
- We consider management's process is appropriate and key assumptions are neither optimistic or cautious

10

Green

Significant findings – key judgements and estimates

Summary of management's policy

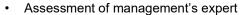
Audit Comments Assessment

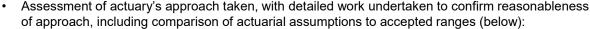
Net pension liability – £179m

Your net pension liability at 31 March 2019 is £178.6 million (PY £185.9 million)

You use Barnett Waddingham to provide actuarial valuations of your assets and liabilities derived from this scheme. A full actuarial valuation is required every three years. The latest full actuarial valuation was completed in 2016. A roll forward approach is used in intervening periods, which utilises key assumptions such as life expectancy, discount rates, salary growth and investment returns. Given the significant value of the net pension fund liability, small changes in assumptions can result in significant valuation movements.

We considered and completed the following in the course of our testing:





Assumption	Actuary Value	PwC range	Assessment
Discount rate	2.40%	2.35 - 2.45%	•
Pension increase rate	2.40%	2.40 - 2.45%	•
Salary growth	3.9%	3.10 – 4.35%	•
Life expectancy – Males currently aged 45	22.4	20.6 – 23.4	•
Life expectancy – Females currently aged 45	24.4	23.2 – 24.8	•

- Completeness and accuracy of the underlying information used to determine the estimate
- · Impact of any changes to valuation method
- · Reasonableness of your share of LGPS pension assets.
- Reasonableness of increase/decrease in estimate
- Adequacy of disclosure of estimate in the financial statements

Our work did not identify any issues in respect of the main pension fund liability, however we concluded that the actuary's estimate of £2,859k for the McCloud judgement should be adjusted for in the accounts. Management opted not to include this in the accounts as it is not material.

Assessment

- We disagree with the estimation process or judgements that underpin the estimate and consider the estimate to be potentially materially misstated
 We consider the estimate is unlikely to be materially misstated however management's estimation process contains assumptions we consider optimistic
- We consider the estimate is unlikely to be materially misstated however management's estimation process contains assumptions we consider optimistic we consider optimistic states of the estimate is unlikely to be materially misstated however management's estimation process contains assumptions we consider optimistic
- We consider management's process is appropriate and key assumptions are neither optimistic or cautious





Going concern

Our responsibility

As auditors, we are required to "obtain sufficient appropriate audit evidence about the appropriateness of management's use of the going concern assumption in the preparation and presentation of the financial statements and to conclude whether there is a material uncertainty about the entity's ability to continue as a going concern" (ISA (UK) 570).

Going concern commentary

Management's assessment process

Management does not carry out a formal written going concern assessment relying on your Medium Term Resource Plan (MTRP) that runs to 2022/23.

The CIPFA Code confirms that entities should prepare their financial statements on a Going Concern basis unless the services provided are to cease. There is no indication from Government that the services provided by you will cease.

Auditor commentary

Management has determined that there is no evidence of an intention to cease the provision of services, and have therefore adopted the going concern assumption.

Wook performed

We have:

- held regular discussions with officers about your financial standing;
- reviewed management's assessment of going concern assumptions and supporting information, including the Budget 2019/20 and Medium Term Resource Plan; and
- reviewed the completeness and accuracy of going concern disclosures in the financial statements.

Auditor commentary

- Management has a reasonable expectation that the services provided by you will continue for the foreseeable future.
 For this reason, they continue to adopt the going concern basis in preparing the financial statements.
- We have considered your MTRP as part of our work on the Value for Money Conclusion, and have concluded that the assumptions included within this plan appear to be reasonable.
- No material uncertainty was identified in relation to the going concern assumption.

Concluding comments

Auditor commentary

We are satisfied that the going concern assumption is appropriate for your financial statements and is in line with accounting standards and the CIPFA Code.

Other communication requirements

We set out below details of other matters which we, as auditors, are required by auditing standards and the Code to communicate to those charged with governance.

	Issue Commentary		
0	Matters in relation to fraud	 We have previously discussed the risk of fraud with the Audit Committee. We have not been made aware of any incidents in the period and no other issues have been identified during the course of our audit procedures. 	
2	Matters in relation to related parties	We are not aware of any related parties or related party transactions which have not been disclosed.	
3	Matters in relation to laws and regulations	 You have not made us aware of any significant incidences of non-compliance with relevant laws and regulations and we have not identified any incidences from our audit work. 	
4	Written representations	 A letter of representation has been requested from you, including specific representations in respect of the Group, which is included in the Audit Committee papers. 	
5 0	Confirmation requests from third parties	 We requested from management permission to send confirmation requests for bank and investment balances. This permission was granted and the requests were sent. All of the requests were returned with positive confirmation. 	
age 6		 We requested from management permission to send confirmation requests to the pension fund auditor. This permission was granted and the requests were sent. We have received the confirmation from the pension fund auditor and no issues were arising. 	
6 0,	Disclosures	Our review found no material omissions in the financial statements.	
7	Audit evidence and explanations/significant difficulties	All information and explanations requested from management was provided.	

Other responsibilities under the Code

	Issue	Commentary
0	Other information	 We are required to give an opinion on whether the other information published together with the audited financial statements (including the Annual Governance Statement and Narrative Statement), is materially inconsistent with the financial statements or our knowledge obtained in the audit or otherwise appears to be materially misstated.
		No inconsistencies have been identified. We plan to issue an unmodified opinion in this respect – refer to appendix E
2	Matters on which we report by	We are required to report on a number of matters by exception in a numbers of areas:
	exception	 If the Annual Governance Statement does not meet the disclosure requirements set out in the CIPFA/SOLACE guidance or is misleading or inconsistent with the other information of which we are aware from our audit
		If we have applied any of our statutory powers or duties
		We have nothing to report on these matters.
3	Specified procedures for Whole of Government	We are required to carry out specified procedures (on behalf of the NAO) on the Whole of Government Accounts (WGA) consolidation pack under WGA group audit instructions.
Page 67	Accounts	Note that work is not required as you do not exceed the threshold.
	Certification of the closure of the audit	We intend to certify the closure of the 2018/19 audit of Torbay Council in the audit opinion, as detailed in Appendix E.

Value for Money

Background to our VFM approach

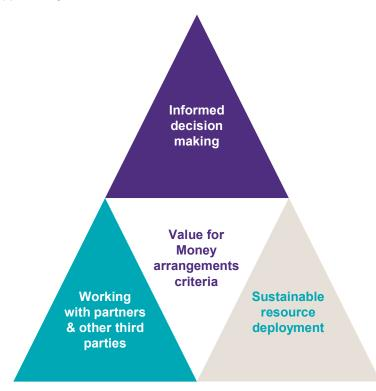
We are required to satisfy ourselves that the Council has made proper arrangements for securing economy, efficiency and effectiveness in its use of resources. This is known as the Value for Money (VFM) conclusion.

We are required to carry out sufficient work to satisfy ourselves that proper arrangements are in place at the Council. In carrying out this work, we are required to follow the NAO's Auditor Guidance Note 3 (AGN 03) issued in November 2017. AGN 03 identifies one single criterion for auditors to evaluate:

"In all significant respects, the audited body takes properly informed decisions and deploys resources to achieve planned and sustainable outcomes for taxpayers and local people."

This is supported by three sub-criteria, as set out below:

Page 68



Risk assessment

We carried out an initial risk assessment in January 2019 and identified a number of significant risks in respect of specific areas of proper arrangements using the guidance contained in AGN03. We communicated these risks to you in our Audit Plan dated 5 February 2019.

We have continued our review of relevant documents up to the date of giving our report, and have not identified any further significant risks where we need to perform further work.

We carried out further work only in respect of the significant risks we identified from our initial and ongoing risk assessment. Where our consideration of the significant risks determined that arrangements were not operating effectively, we have used the examples of proper arrangements from AGN 03 to explain the gaps in proper arrangements that we have reported in our VFM conclusion.

Value for Money

Our work

AGN 03 requires us to disclose our views on significant qualitative aspects of your arrangements for delivering economy, efficiency and effectiveness.

We have focused our work on the significant risks that we identified in your arrangements. In arriving at our conclusion, our main considerations were:

- The progress made by you in addressing the issues raised in the August 2018 Ofsted re-inspection report which rated your Children's Services as inadequate again
- How reasonable the assumptions made by you were in your latest Medium Term Resource Plan
- The arrangements in place to support your Investment Fund activity and your Transformation Programme.

We have set out more detail on the risks we identified, the results of the work we performed, and the conclusions we drew from this work on pages 16 to 19.

ge

Overall conclusion

Based on the work we performed to address the significant risks, we concluded that:

 except for the matter we identified in respect of the Ofsted report on Children's Services, the Council had proper arrangements for securing economy, efficiency and effectiveness in its use of resources. We therefore propose to give a qualified 'except for' conclusion.

The text of our proposed report can be found at Appendix E.

Recommendations for improvement

We discussed findings arising from our work with management and have agreed recommendations for improvement.

Our recommendations and management's response to these can be found in the Action Plan at Appendix A

Significant difficulties in undertaking our work

We did not identify any significant difficulties in undertaking our work on your arrangements which we wish to draw to your attention.

Significant matters discussed with management

There were no matters where no other evidence was available or matters of such significance to our conclusion or that we required written representation from management or those charged with governance.

We set out below our key findings against the significant risks we identified through our initial risk assessment and further risks identified through our ongoing review of documents.

Significant risk

- Pudget

Budget delivery and savings

You are forecasting an overspend of £2.4 million in 2018/19, due to budget pressures in Children's Services. While the budget consultation for 2019/20 is based on a balanced budget, you need to identify savings in the region of £11 million for 2020/21 and 2021/22 in order to achieve a balanced budget.

Findings

We reviewed your latest MTRP and the 2019/20 budget, considering the assumptions that underpin the figures within them. We also reviewed the 2018/19 savings achieved against those originally planned.

The revenue outturn for 2018/19 showed an surplus of £0.5 million however this was after the application of one-off funding of £2.6 million to counter the overspend in Children's' Services of £5 million in the year, offset by savings elsewhere. You monitor the savings being achieved against those planned throughout the year with a Savings tracker going to Senior Leadership Team (SLT) on a monthly basis.

A balanced budget was set for 2019/20, which included savings of £6 million. Your latest update to the Medium Term Resource Plan was in April 2019. This shows the budget gap in 2020/21 to 2022/23 to be £18.3m, with savings of £10.5 million required in 2020/21. The MTRP is a public document and is updated regularly to reflect changes as they are known. It is a comprehensive document that clearly sets out the financial challenges facing Torbay over the next three years. The MTRP contains reasonable assumptions about the figures over the next four years. 2020/21 is a key challenge for you with the predicted budget gap of £10.5m and the Risk Share Agreement with the Integrated Care Organisation (ICO) running out in March 2020. Negotiations on a new RSA remain in progress at the time of audit.

You are currently working on the development of the 2020/21 budget, with the consultation on the 2020/21 budget scheduled for October 2019.

The LGA Finance Peer Challenge identified a number of key recommendations for you. An action plan has been agreed to take these forward.

Conclusion

Your MTRP has a gap of £18.3m over the 2020/21 - 2022/23 period. This represents a considerable challenge for you given the savings it has already had to make in recent years. You must urgently develop realistic savings plans to bridge the budget gap while carefully monitoring the achievement of planned savings in 2019/20.

The agreement of a new Risk Share Agreement with the ICO is crucial for you with Adult Social Care being your largest area of spend.

On that basis we concluded that while the level of savings needed represents a significant challenge for you, the risk was sufficiently mitigated and you have proper arrangements in place for planning finances effectively to support the sustainable delivery of strategic priorities and using appropriate cost and performance information to support informed decision making.

We set out below our key findings against the significant risks we identified through our initial risk assessment and further risks identified through our ongoing review of documents.

Significant risk

Findings

Conclusion



OFSTED inspection of children's services

Ofsted report issued in August 2018 rated Children's Services in Torbay as inadequate, following a previous inadequate rating in January 2016. As of 1 April 2018 Torbay's Children's Services have been managed by a single Director of Children's Services who is also the Director of Children's Services for Plymouth City Council.

We reviewed the progress being made by you under your new arrangements with Plymouth City Council, considering the actions being taken to address the continuing pressures on this service.

Your Children's Services were rated as inadequate back in January 2016 and now have a contractual arrangement with Plymouth City Council, with a Joint Director for Children's Services (DCS) for Torbay Council and Plymouth City Council.

Ofsted subsequently issued a follow-up report in August 2018 based on their July 2018 inspection visit, in which the inadequate rating remained in place. The report concluded that overall, the pace of change has been too slow and some recommendations from the previous inspection are not met. It stated that fundamental weaknesses remain in management oversight and supervision and in identification of and response to risk, as well as workforce development and capacity.

Since the report was issued there have been two monitoring visits.

The first of these was in January 2019. This concluded that "Senior leaders have failed to address the significant concerns identified during the re-inspection of Torbay children's services in June 2018."

The most recent monitoring visit was in April 2019, with the letter being issued on 8 May 2019. This comments that "The local authority is starting to make some progress, from an extremely low base, in improving services for its children and young people, but these improvements remain exceedingly fragile."

Despite the re-inspection rating of inadequate and the revised structure under the joint DCS with Plymouth City Council, the monitoring visit in January 2019 concluded that the significant concerns identified in the re-inspection has not been addressed. There were some signs of improvement following the April 2019 visit but these were described as fragile.

This is evidence of weaknesses in proper arrangements for understanding and using appropriate and reliable financial and performance information to support informed decision making and performance management, and for planning, organising and developing the workforce effectively to deliver strategic priorities.

We set out below our key findings against the significant risks we identified through our initial risk assessment and further risks identified through our ongoing review of documents.

Significant risk

- Organicant II

Investment arrangements / commercialisation

You have an Investment Fund of £200m was set up to maximise income generation, which has been financed by PWLB borrowing. A large commercial property portfolio may expose the Council's investments to volatility.

Findings

The Council has an investment fund of £200m, which was one of the areas identified as a way of bringing in additional income to offset reductions in central grant funding. The investment fund is financed by borrowing from PWLB, taking advantage of the low interest rates compared to the rental yields that are available from the investment property portfolio, which led to income of £2.9m in 2018/19.

You have an Investment and Regeneration Fund Strategy (the Strategy) which sets out the objectives and scope of the strategy, part of which is to support your Economic Strategy by delivering economic growth, tackling inequality and creating change for the benefit of residents. However, the Strategy also emphasises the importance of a balanced portfolio of investments to spread risk and notes that investment of the fund solely in Torbay would not achieve diversification of risk due to the small geographical location.

Decisions to spend monies from this fund are not Executive decisions and Full Council have delegated this to the Investment and Regeneration Committee who can approve individual investments up to £25m. Proposals are considered under two categories:

- Investment opportunities that meet criteria set out in section 4 of the Strategy and deliver both a financial return to you and a benefit, improvement or development of the area
- regeneration investment opportunities that meet criteria set out in section 5 of the Strategy and deliver significant regeneration benefits to the area, including Town Centre proposals.

You have further extend their area for the purchase of investment properties with a strategy statement that concluded that the Local Enterprise Partnership FEMA (Functional Economic Market Area) would be considered to be your area for investment purchases. This covers Devon, Cornwall, Somerset, Avon and Dorset. The Strategy updated in September 2018 also sets out that "opportunities in any geographic location will be considered if it can be objectively demonstrated that there are multiple benefits, including the improvement or development of Torbay, if supported by the Monitoring Officer and the Head of Finance."

Appendix 1 of the Strategy sets out the framework for the due diligence process that you undertake. This takes into accounts numerous factors and risks depending on the type of investment, and has led to you withdrawing from several purchases.

You have an Investments dashboard, which shows your portfolio. All properties are reviewed by nominated officers (Monitoring Officer, Chief Finance Officer and the lead Council officer for Asset Management) on a quarterly basis to review each property for potential disposal or investment depending on both current and future asset values and rental streams. It is not clear if this process extends to detailed scenario planning for your portfolio as a whole rather than considering individual properties in isolation.

Conclusion

You must ensure that scenario planning is carried out as part of your quarterly investment portfolio review that consider the entire portfolio as well as individual properties. As you look to extend both the size of the investment fund value, and the geographic area, you must ensure you takes appropriate advice to cover yourself in this fast moving developing area for local government.

No issues identified that impact on our VFM conclusion.

We set out below our key findings against the significant risks we identified through our initial risk assessment and further risks identified through our ongoing review of documents.

Significant risk

Findings

Conclusion



Transformation

You are progressing a number of projects through its Transformation Programme as it seeks alternative methods of service delivery. The need for you to consider if you have adequate capacity to support and deliver its transformation programme was raised in our 2017/18 Audit Findings Report.

We reviewed the arrangements being put in place by you for these projects, including whether appropriate advice has been taken. This included new initiatives such as the Housing Company as well as the work being done by you on the TOR2 contract. We also considered whether the restructure and recruitment actions proposed by you in response to our 2017/18 recommendation were successful in creating additional capacity to support the transformation programme.

Your Transformation Programme Manager reports to the Chief Executive, who is responsible for the Transformation Programme overall and chairs the Transformation Board.

The Transformation Board consists of the members of Senior Leadership Team (SLT), with members being kept informed via Programme Manager reports and updates to the Executive Group and all member communications. The Board meets monthly and considers new projects in the pipeline as well as monitoring the progress on existing projects. The reporting includes a dashboard of progress on all projects, with RAG rating of the savings being achieved against those planned. "Hot topics" updates concentrate on the progress on current schemes, with the future for TOR2 being a live topic in the year.

You have sought external advice previously, such as the development of the Housing Companies.

You have previously attempted to recruit a Director of Transformation to increase your capacity in this crucial area but were unsuccessful in attracting suitable candidates. As a result there was an SLT restructure to bring in some additional capacity, which in turn brought some additional capacity to the Transformation Programme. The restructure means that individual members of SLT are now responsible for individual projects in the Programme. Additional Project Officer support was recruited to the Transformation Team in order to support SLT in ensuring delivery of the projects and the programme.

The Transformation Programme is critically important for you if you are going to deliver the changes and savings required in the medium term. We concluded that you have adequate arrangements in place for managing and monitoring your transformation programme but you must ensure that you continue to seek external advice, legal or otherwise, as you move into new areas.

Independence and ethics

We confirm that there are no significant facts or matters that impact on our independence as auditors that we are required or wish to draw to your attention. We have complied with the Financial Reporting Council's Ethical Standard and confirm that we, as a firm, and each covered person, are independent and are able to express an objective opinion on the financial statements

We confirm that we have implemented policies and procedures to meet the requirements of the Financial Reporting Council's Ethical Standard and we as a firm, and each covered person, confirm that we are independent and are able to express an objective opinion on the financial statements.

Further, we have complied with the requirements of the National Audit Office's Auditor Guidance Note 01 issued in December 2017 which sets out supplementary guidance on ethical requirements for auditors of local public bodies.

Details of fees charged are detailed in Appendix D

Audit and Non-audit services

For the purposes of our audit we have made enquiries of all Grant Thornton UK LLP teams providing services to the Council. The following non-audit services were identified.

-	Fees £	Threats identified	Safeguards
Amdit related			
Contification of Housing benefits grant	10,407	Self-Interest (because this is a recurring fee)	The level of this recurring fee taken on its own is not considered a significant threat to independence as the fee for this work is £10,407 in comparison to the total fee for the audit of £78,581 and in particular relative to Grant Thornton UK LLP's turnover overall. Further, it is an indicative fee and there is no contingent element to it. These factors all mitigate the perceived self-interest threat to an acceptable level.
Teacher's Pension	3,900	Self-Interest (because this is a recurring fee)	The level of this recurring fee taken on its own is not considered a significant threat to independence as the fee for this work is £3,900 in comparison to the total fee for the audit of £78,581 and in particular relative to Grant Thornton UK LLP's turnover overall. Further, it is a fixed fee and there is no contingent element to it. These factors all mitigate the perceived self-interest threat to an acceptable level.
Non-audit related			
Harbour authority audit	950	Self-Interest (because this is a recurring fee)	The level of this recurring fee taken on its own is not considered a significant threat to independence as the fee for this work is £950 in comparison to the total fee for the audit of £78,581 and in particular relative to Grant Thornton UK LLP's turnover overall. Further, it is a fixed fee and there is no contingent element to it. These factors all mitigate the perceived self-interest threat to an acceptable level.

These services are consistent with your policy on the allotment of non-audit work to your auditors. All services have been approved by the Audit Committee. None of the services provided are subject to contingent fees.

Action plan

We have identified some recommendations for you as a result of issues identified during the course of our audit. We have agreed our recommendations with management and we will report on progress on these recommendations during the course of the 2019/20 audit. The matters reported here are limited to those deficiencies that we have identified during the course of our audit and that we have concluded are of sufficient importance to merit being reported to you in accordance with auditing standards.

	Assessment	Issue and risk	Recommendations
0		The Council's MTRP has a gap of £18.3 million over the 2020/21 - 2022/23 period. This represents a considerable challenge for the Council given the savings it has already had to make in recent years.	The Council must urgently develop realistic savings plans to bridge the budget gap while carefully monitoring the achievement of planned savings in 2019/20.
			Management response
Page 7			The Council has an ongoing plan for the balancing of future year budgets to meet the forecast gap. 20/21 budget proposals have been developed over the past few months and the Council expects to issue budget proposals, in line with its budget timetable in October 2019
		The LGA Financial Peer Challenge has identified some key recommendations for the Council coming out of its review in November 2018.	The progress with the LGA Financial Peer Challenge action plan must be regularly monitored and reported to ensure that momentum on these critical recommendations is maintained.
S			Management response
			Where relevant proposals from the LGA review are included in both budget proposals and the council's transformation programme

Controls

- High Significant effect on control system
- Medium Effect on control system
- Low Best practice

Follow up of prior year recommendations

We identified the following issues in the audit of Torbay Council's 2017/18 financial statements, which resulted in 2 recommendations being reported in our 2017/18 Audit Findings report. We are pleased to report that management have implemented all of our recommendations.

	Assessment	Issue and risk previously communicated	Update on actions taken to address the issue
0	√	Your MTRP has a gap of £14.7m over the 2019/20 - 2021/22 period. This represents a considerable challenge for you given the savings it has had to make in recent years, with £7.1m required for 2018/19. You must develop realistic savings plans to bridge the budget gap in 2018/19 to 2020/21.	A balanced budget was set for 2019/20. The Medium Term Resource Plan identifies budget gaps in 2020/21 to 2022/23, which have been considered as part of our VFM work.
2 rage 76	1	In the light of being unable to recruit a Director of Transformation, you need to consider whether it has adequate capacity to support and deliver its Transformation Programme.	A restructure of the Senior Leadership Team (SLT) was carried out to bring in some additional capacity, which in turn brought some additional capacity to the Transformation Programme. The restructure means that individual members of SLT are now responsible for individual projects in the Programme. Additional Project Officer support was recruited to the Transformation Team in order to support SLT in ensuring delivery of the projects and the programme.

Assessment

✓ Action completed

X Not yet addressed

Audit Adjustments

We are required to report all non trivial misstatements to those charged with governance, whether or not the accounts have been adjusted by management.

Impact of adjusted misstatements

All adjusted misstatements are set out in detail below along with the impact on the key statements and the reported net expenditure for the year ending 31 March 2019.

	Detail	Comprehensive Income and Expenditure Statement £'000	Statement of Financial Position £' 000	Impact on total net expenditure £'000
1	An investment property Assets under construction (AUC) balance of £1.4m was included in the main Property, Plant and Equipment AUC in 2017/18, this has been corrected in 2018/19.	-	1,400 (1,400)	-
2	An investment property in AUC has been revalued in year in error. Assets under Construction should not be revalued.	-	300 (300)	-
	verall impact	-	Nil	-

Misclassification and disclosure changes

The table below provides details of misclassification and disclosure changes identified during the audit which have been made in the final set of financial statements.

Detail	Adjusted?
The disclosure of the rolling revaluation programme within Note 13 incorrectly included the revaluation of the Energy from Waste (EfW) asset, in the 2018 rather than 2019. Your share of this asset is £33.8m.	√
Our testing of revaluation of assets to the FAR identified two assets where the adjustments to the Gross Book Value and Accumulated Depreciation went to the Revaluation Reserve and the Consolidated Income and Expenditure Statement respectively, when they should be the same place. This has led to a disclosure error of £516k.	√
The note disclosing staff being paid over £50k included three individuals who did not earn over £50k and should have been excluded from the note	✓
A number of presentational, grammatical and numerical adjustments were made to the financial statements to improve readability and disclosures and ensuring that they are in line with the current International Financial Reporting Standards	√

age

Audit Adjustments

Impact of unadjusted misstatements

The table below provides details of adjustments identified during the 2018/19 audit which have not been made within the final set of financial statements. The Audit Committee is required to approve management's proposed treatment of all items recorded within the table below:

Detail Reason for not adjusting

Potential impact of the McCloud judgement

The legal ruling around age discrimination (McCloud - Court of Appeal) has implications for pension schemes where transitional arrangements on changing benefits have been implemented.

Discussion is ongoing in the sector regarding the potential impact of the ruling on the financial statements of Local Government bodies.

You requested an estimate from its actuary of the potential impact of the McCloud ruling. The actuary's estimate was of a possible increase in pension liabilities of £2,859k.

We have satisfied ourselves that there is not a risk of material error as a result of this issue. We also acknowledge the simificant uncertainties relating to the estimation of the impact on your liability.

The figures provided by the second seco

 The figures provided by the actuary are an estimate, and not a formal actuarial valuation.
 Although we are of the view that there is sufficient evidence to indicate that a liability is probable, we are satisfied that the differences are not likely to be material. This issue will be considered as part of the next actuarial valuation exercise in 2019/20.

Impæt of prior year unadjusted misstatements

The table below provides details of adjustments identified during the prior year audit which had not been made within the final set of 2017/18 financial statements.

	Detail	Comprehensive Income and Expenditure Statement £'000	Statement of Financial Position £' 000	Impact on total net expenditure £'000	Reason for not adjusting
1	Internal trading recharges were included gross in the cost of services expenditure and income totals. The Code requires these to be accounted for net. Dr Gross expenditure Cr Gross income	506 506	<u>-</u>	<u>-</u>	Not material
2	Plant, property and equipment is overstated, due to two assets not being included within disposals when they have been transferred to academies.	517	-517	517	Not material
	Overall impact	517	-517	517	

© 2019 Grant Thornton UK LLP | Audit Findings Report for Torbay Council | 2018/19

Fees

We confirm below our final fees charged for the audit and provision of non-audit services.

Audit Fees

	2017/18 Fee £	Planned 2018/19 fee £	Final proposed 2018/19 fee £
Council Audit	102,053	78,581	87,581

The above final proposed fee includes proposed fee variations as set out below,. Management has not agreed these fees and these will therefore be subject to resolution with PSAA in line with the Terms of Appointment.

Area of work	Timing	Comment	£
Assessing the impact of the McCloud Ruling	July – August 2019	The Government's transitional arrangements for pensions were ruled discriminatory by the Court of Appeal last December. The Supreme Court refused the Government's application for permission to appeal this ruling. As part of our audit we considered the impact on the financial statements along with any audit reporting requirements. This included consultation with our own internal actuary in their capacity as an auditor expert.	3,000
Pensions – IAS 19	August 2019	The Financial Reporting Council has highlighted that the quality of work by audit firms in respect of IAS 19 needs to improve across local government audits. Accordingly, we have increased the level of scope and coverage in respect of IAS 19 this year.	3,000
PPE Valuation – work of experts	August 2019	As above, the Financial Reporting Council has highlighted that auditors need to improve the quality of work on PPE Valuations across the sector. We have increased the volume and scope of our audit work to reflect this.	3,000

Non Audit Fees

Fees for other services	Fees £			
Audit related services				
Housing benefits work under Module X 2017/17	5,000			
Certification of 2018/19 Housing benefits grant	10,407			
Teacher's Pension	3,900			
Non-audit services:				
Harbour authority audit	950			
Total	20,257			

- The fees reconcile to the financial statements.
 - £79k fees per financial statements
 - £79k total planned fees per above

© 2019 Grant Thornton UK LLP | Audit Findings Report for Torbay Council | 2018/19

Audit opinion

We anticipate we will provide you with a modified audit report

Independent auditor's report to the members of Torbay Council

Report on the Audit of the Financial Statements

Opinion

We have audited the financial statements of Torbay Council (the 'Authority') and its subsidiaries (the 'group') for the year ended 31 March 2019 which comprise the Comprehensive Income and Expenditure Statement, the Movement in Reserves Statement, the Balance Sheet, the Cash Flow Statement, the Collection Fund Summary Account, the Group Movement in Reserves Statement, the Group Comprehensive Income and Expenditure Statement, the Group Balance Sheet and the Group Cash Flow Statement and notes to the financial statements, including a summary of significant accounting policies. The financial reporting from work that has been applied in their preparation is applicable law and the CIPFA/LASAAC code of forcice on local authority accounting in the United Kingdom 2018/19.

Logur opinion, the financial statements:

- Ogive a true and fair view of the financial position of the group and of the Authority as at 31 March 2019 and of the group's expenditure and income and the Authority's expenditure and income for the year then ended:
- have been prepared properly in accordance with the CIPFA/LASAAC code of practice on local authority accounting in the United Kingdom 2018/19; and
- have been prepared in accordance with the requirements of the Local Audit and Accountability Act 2014.

Basis for opinion

We conducted our audit in accordance with International Standards on Auditing (UK) (ISAs (UK)) and applicable law. Our responsibilities under those standards are further described in the 'Auditor's responsibilities for the audit of the financial statements' section of our report. We are independent of the group and the Authority in accordance with the ethical requirements that are relevant to our audit of the financial statements in the UK, including the FRC's Ethical Standard, and we have fulfilled our other ethical responsibilities in accordance with these requirements. We believe that the audit evidence we have obtained is sufficient and appropriate to provide a basis for our opinion.

Conclusions relating to going concern

We have nothing to report in respect of the following matters in relation to which the ISAs (UK) require us to report to you where:

- the Chief Finance Officer's use of the going concern basis of accounting in the preparation of the financial statements is not appropriate; or
- the Chief Finance Officer has not disclosed in the financial statements any identified material
 uncertainties that may cast significant doubt about the group's or the Authority's ability to continue to
 adopt the going concern basis of accounting for a period of at least twelve months from the date when
 the financial statements are authorised for issue.

Other information

The Chief Finance Officer is responsible for the other information. The other information comprises the information included in the Financial Reports and Accounts, other than the Authority and group financial statements and our auditor's report thereon. Our opinion on the financial statements does not cover the other information and, except to the extent otherwise explicitly stated in our report, we do not express any form of assurance conclusion thereon.

In connection with our audit of the financial statements, our responsibility is to read the other information and, in doing so, consider whether the other information is materially inconsistent with the financial statements or our knowledge of the group and Authority obtained in the audit or otherwise appears to be materially misstated. If we identify such material inconsistencies or apparent material misstatements, we are required to determine whether there is a material misstatement in the financial statements or a material misstatement of the other information. If, based on the work we have performed, we conclude that there is a material misstatement of this other information, we are required to report that fact.

We have nothing to report in this regard.

Other information we are required to report on by exception under the Code of Audit Practice

Under the Code of Audit Practice published by the National Audit Office on behalf of the Comptroller and Auditor General (the Code of Audit Practice) we are required to consider whether the Annual Governance Statement does not comply with the 'Delivering Good Governance in Local Government: Framework (2016)' published by CIPFA and SOLACE or is misleading or inconsistent with the information of which we are aware from our audit. We are not required to consider whether the Annual Governance Statement addresses all risks and controls or that risks are satisfactorily addressed by internal controls. We have nothing to report in this regard.

Audit opinion

Opinion on other matter required by the Code of Audit Practice

In our opinion, based on the work undertaken in the course of the audit of the financial statements and our knowledge of the Authority gained through our work in relation to the Authority's arrangements for securing economy, efficiency and effectiveness in its use of resources, the other information published together with the financial statements in the Financial Reports and Accounts for the financial year for which the financial statements are prepared is consistent with the financial statements.

Matters on which we are required to report by exception

Under the Code of Audit Practice, we are required to report to you if:

- we issue a report in the public interest under section 24 of the Local Audit and Accountability Act 2014 in the course of, or at the conclusion of the audit; or
- we make a written recommendation to the Authority under section 24 of the Local Audit and Accountability Act 2014 in the course of, or at the conclusion of the audit; or
- Twe make an application to the court for a declaration that an item of account is contrary to law under Section 28 of the Local Audit and Accountability Act 2014 in the course of, or at the conclusion of the audit; or:
- — we make an application for judicial review under Section 31 of the Local Audit and Accountability Act 2014, in the course of, or at the conclusion of the audit.

We have nothing to report in respect of the above matters.

Responsibilities of the Authority, the Chief Finance Officer and Those Charged with Governance for the financial statements

As explained more fully in the Statement of Responsibilities for the Statement of accounts, the Authority is required to make arrangements for the proper administration of its financial affairs and to secure that one of its officers has the responsibility for the administration of those affairs. In this authority, that officer is the Chief Finance Officer. The Chief Finance Officer is responsible for the preparation of the Statement of Accounts, which includes the financial statements, in accordance with proper practices as set out in the CIPFA/LASAAC code of practice on local authority accounting in the United Kingdom 2018/19, for being satisfied that they give a true and fair view, and for such internal control as the Chief Finance Officer determines is necessary to enable the preparation of financial statements that are free from material misstatement, whether due to fraud or error.

In preparing the financial statements, the Chief Finance Officer is responsible for assessing the group's and the Authority's ability to continue as a going concern, disclosing, as applicable, matters related to going concern and using the going concern basis of accounting unless there is an intention by government that the services provided by the Authority will no longer be provided.

The Audit Committee is Those Charged with Governance. Those charged with governance are responsible for overseeing the Authority's financial reporting process.

Auditor's responsibilities for the audit of the financial statements

Our objectives are to obtain reasonable assurance about whether the financial statements as a whole are free from material misstatement, whether due to fraud or error, and to issue an auditor's report that includes our opinion. Reasonable assurance is a high level of assurance, but is not a guarantee that an audit conducted in accordance with ISAs (UK) will always detect a material misstatement when it exists. Misstatements can arise from fraud or error and are considered material if, individually or in the aggregate, they could reasonably be expected to influence the economic decisions of users taken on the basis of these financial statements. A further description of our responsibilities for the audit of the financial statements is located on the Financial Reporting Council's website at: www.frc.org.uk/auditorsresponsibilities. This description forms part of our auditor's report.

Report on other legal and regulatory requirements - Conclusion on the Authority's arrangements for securing economy, efficiency and effectiveness in its use of resources

Qualified conclusion

On the basis of our work, having regard to the guidance on the specified criterion issued by the Comptroller and Auditor General in November 2017, except for the effects of the matter described in the basis for qualified conclusion section of our report, we are satisfied that the Authority put in place proper arrangements for securing economy, efficiency and effectiveness in its use of resources for the year ended 31 March 2019.

Basis for qualified conclusion

In considering the Authority's arrangements for securing efficiency, economy and effectiveness in its use of resources we identified the following matter:

In January 2016, Ofsted issued its report on the inspection of the Authority's services for children in need of help and protection, children looked after and care leavers. The overall judgement was that children's services were rated as inadequate.

Ofsted subsequently issued a follow-up report in August 2018 based on their July 2018 inspection visit, in which the inadequate rating remained in place. The report concluded that overall, the pace of change has been too slow and some recommendations from the previous inspection are not met. It states that fundamental weaknesses remain in management oversight and supervision and in identification of and response to risk, as well as workforce development and capacity.

Since issuing its report, Ofsted has published the outcome of monitoring visits carried out, with the most recent being in April 2019. This most recent visit notes that the Authority is starting to make some progress, from an extremely low base, in improving services for its children and young people, but these improvements remain exceedingly fragile.

Having considered the findings and conclusions of the above inspections, together with the results of our audit work, we have concluded that this matter is evidence of weaknesses in proper arrangements for understanding and using appropriate and reliable financial and performance information to support informed decision making and performance management and for planning, organising and developing the workforce effectively to deliver strategic priorities.

Audit opinion

Responsibilities of the Authority

The Authority is responsible for putting in place proper arrangements for securing economy, efficiency and effectiveness in its use of resources, to ensure proper stewardship and governance, and to review regularly the adequacy and effectiveness of these arrangements.

Auditor's responsibilities for the review of the Authority's arrangements for securing economy, efficiency and effectiveness in its use of resources

We are required under Section 20(1)(c) of the Local Audit and Accountability Act 2014 to be satisfied that the Authority has made proper arrangements for securing economy, efficiency and effectiveness in its use of resources. We are not required to consider, nor have we considered, whether all aspects of the Authority's arrangements for securing economy, efficiency and effectiveness in its use of resources are operating effectively.

We have undertaken our review in accordance with the Code of Audit Practice, having regard to the guidance on the specified criterion issued by the Comptroller and Auditor General in November 2017, as to whether in all significant respects the Authority had proper arrangements to ensure it took properly incomed decisions and deployed resources to achieve planned and sustainable outcomes for taxpayers and all people. The Comptroller and Auditor General determined this criterion as that necessary for us to consider under the Code of Audit Practice in satisfying ourselves whether the Authority put in place proper arrangements for securing economy, efficiency and effectiveness in its use of resources for the year ended 31 March 2019.

We planned our work in accordance with the Code of Audit Practice. Based on our risk assessment, we undertook such work as we considered necessary to be satisfied that the Authority has put in place proper arrangements for securing economy, efficiency and effectiveness in its use of resources.

Report on other legal and regulatory requirements - Certificate

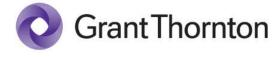
We certify that we have completed the audit of the financial statements of the Torbay Council in accordance with the requirements of the Local Audit and Accountability Act 2014 and the Code of Audit Practice.

Use of our report

This report is made solely to the members of the Authority, as a body, in accordance with Part 5 of the Local Audit and Accountability Act 2014 and as set out in paragraph 43 of the Statement of Responsibilities of Auditors and Audited Bodies published by Public Sector Audit Appointments Limited. Our audit work has been undertaken so that we might state to the Authority's members those matters we are required to state to them in an auditor's report and for no other purpose. To the fullest extent permitted by law, we do not accept or assume responsibility to anyone other than the Authority and the Authority's members as a body, for our audit work, for this report, or for the opinions we have formed.

Sarah Ironmonger, Key Audit Partner for and on behalf of Grant Thornton UK LLP, Local Auditor

Bristol



© 2019 Grant Thornton UK LLP. All rights reserved.

'Grant Thornton' refers to the brand under which the Grant Thornton member firms provide assurance, tax and advisory services to their clients and/or refers to one or more member firms, as the context requires.

Grant Thornton UK LLP is a member firm of Grant Thornton International Ltd (GTIL). GTIL and the member firms are not a worldwide partnership. GTIL and each member firm is a separate legal entity. Services are delivered by the member firms. GTIL does not provide services to clients. GTIL and its member firms are not agents of, and do not obligate, one another and are not liable for one another's acts or omissions.

Agenda Item 6



Meeting: Audit Committee Date: 25 September 2019

Wards Affected: All Wards

Report Title: Statement of Accounts and Annual Governance Statement 2018/19

Executive Lead Contact Details: Darren Cowell, Cabinet Lead for Finance

Supporting Officer Contact Details: Martin Phillips – Chief Finance Officer, (01803)

207285, Martin.phillips@torbay.gov.uk

1. Purpose and Introduction

1.1. The Accounts and Audit Regulations 2015 require the audited Council's Statement of Accounts for the year ended 31 March 2019 to be published before 31 July 2019. This is the first time since the new regulation was introduced that the Council has not been able to meet this deadline due to the external audit not being completed. A public notice was placed in August stating the reason for the delay:-

This is due to a peak period of work during June and July, when all local government accounts are audited, our auditor, Grant Thornton, has been unable to conclude the audit. Grant Thornton is aiming to conclude its work by the end of September, using specialists in local government audit.

- 1.2. The external audit started on the 5th August with the approval by Audit Committee being delayed until the 25^h September 2019.
- 1.3. The Accounts and Audit Regulations 2015 require approval of the Council's Statement of Accounts for the year ended 31 March 2019 by a committee of the Council before 31st July 2019. For Torbay Council approval is given by the Council's Audit Committee. Due to the audit being delayed the Council was unable to meet this deadline.
- 1.3 The same regulations, require approval of an Annual Governance Statement to inform Members of the Council's Governance and Internal Control framework and any significant control issues.

2. Proposed Decision

- 2.1 That Audit Committee having reviewed the accounts including the significant accounting policies and considered the External Auditor's report and opinion on the Accounts, approve the Statement of Accounts and Annual Governance Statement 2018/19 (attached at Appendix 2).
- 2.2 The Letter of Representation (attached at appendix 1) is approved.

3. Reasons for the Decision

- 3.1 The Account and Audit Regulations 2015 require approval of the audited 2018/19 Statement of Accounts for the year ended 31 March 2019 by a committee of the Council before 31 July 2019. Due to the external audit being delayed the Council was required to place a public notice stating the reason why the Council was unable to meet the deadline (see 1.1 above). For Torbay the Audit Committee can "on behalf of the Council approve the annual statement of accounts". In addition the Regulations require that the person presiding at the meeting shall sign and date the accounts. As a key part of this process the Audit Committee will consider these Accounts prior to approval, and will also receive and consider the External Auditor's report and opinion on the accounts.
- 3.2 As required by the Account and Audit Regulations 2015 the Accounts were "authorised for issue" by the Council's Chief Finance Officer on 31 May 2019 and have been available on the Council's website since then. The accounts, as required by the Regulations, were available for public scrutiny during June and early July 2019.
- 3.3 The annual external audit of the accounts by the Council's appointed auditor, Grant Thornton, started on 5th August and will be completed before the statutory deadline of the 30th September.
- 3.4 At this meeting Grant Thornton will report on the Accounts to Audit Committee which will enable members to consider the External Auditor's report prior to the Committee's approval of the Accounts.
- 3.5 The Accounts presented to the Audit Committee are the Accounts as authorised for issue in May 2019, updated for any adjustments agreed with the External Auditor, prior to final publication shortly after approval by Audit Committee in September and receipt of the external auditors "signed opinion".
- 3.6 Cabinet, in July 2019, received reports on both revenue and capital spending during the last financial year and those reports are consistent with the financial information in the Statement of Accounts.

Supporting information

A1 Introduction and history

- A1.1 The principal legislation relating to the keeping of local authority accounts is contained in the Local Government and Housing Act 1989 and the Accounts and Audit Regulations 2015. Local authority accounts are required to present a "true and fair view" of the financial position of the authority. The audit requirements of accounts are contained in the Local Audit and Accountability Act 2014.
- A1.2 The Account and Audit Regulations 2015 regulations require that the responsible financial officer of the Council shall sign by 31st May each year the Statement of Accounts and certify that it presents a "true and fair" view of both the financial position of the Council at the end of the year to which it relates and its income and expenditure. The Council's responsible financial officer, Martin Phillips, has certified the Accounts.

- A1.3 The Regulations also require the audited Statement of Accounts to be published before July 31st each year. With approval by a committee before the 31st July 2019, for Torbay Council this is the Audit Committee. In addition the Regulations require that the person presiding at this meeting shall sign and date the accounts. This year as the audit was delayed the approval has been delayed until September.
- A1.4 For 2018/19, as the Council's external audit did not start until 5th August, much later than in recent years.
- A1.4 The Statement of Responsibilities for the Statement of Accounts to be signed by the person presiding at this meeting is within the Statement of Accounts. The intention behind this requirement is that the signature of the person presiding at the meeting shall formally represent the completion of the Council's approval process of the accounts.
- A1.5 The Council as part of the process of the external auditor's opinion on the Accounts is also required to complete a Letter of Representation (attached at Appendix 1) to confirm that all relevant information has been disclosed and made available to the auditor.

A2 Accounts and Audit Regulations 2015

A2.1 The Accounts and Audit Regulations 2015 came into force on the 1 April 2015.

These regulations require Councils to:-

- Publish the unaudited accounts, signed by the Chief Finance Officer, by the 31st May.
- Final publication of the audited accounts by the 31st July. The 31st July deadline will also apply to the Annual Governance Statement.
- A2.3 For 2018/19 the Council issued its Accounts by the end of May. This is a good achievement for the Council and its finance team. It is challenging for the Council to meet earlier deadlines on a regular basis along with further changes in accounting expected in future years and the requirement for group accounts as well as single entity accounts. This will inevitably continue to place additional pressure on the finance team between March and May each year.
- A3.2 These requirements place pressures on finance and service staff to produce the information required in a short time period and in particular the pressure tends to fall on a few key individuals in May to produce the statutory accounts. It should be noted that although the Statement of Accounts is produced by Financial Services the support of service staff, who order, authorise and control income and expenditure is vital in this process. The Head of Finance and his staff, again, recognise the support given by service staff and without their support this timetable would not have been met.

A4. Group Accounts and Partnership Working

- A4.1 A key issue that affects the closure of the Council's accounts is the requirement to include the accounts of other bodies where the Council has control or significant control.
- A4.2 The Council owns, or has influence on, a number of companies including TOR2, Careers South West, and its subsidiaries, Torbay Economic Development Company and its subsidiaries including Complete Cleaning Solutions Limited, Oldway Mansion Management Company and three Housing related companies. These are accounted for, if material, as subsidiary, associate companies or joint ventures depending on the level of Council's control/ownership.
- A4.3 This places additional work on finance staff, both within the Council and within the companies to produce information on an International Financial Reporting Standards (IFRS) basis in a short period to meet the deadline of 31 May. This is a particular pressure for the companies as the timetable for Councils to issue accounts is seven months earlier than the timetable for Companies to issue accounts. The Head of Finance and his staff, again, recognise the support given by staff within these companies and without their support this timetable would not have been met.
- A4.5 In addition the Council has to disclose details of all arrangements with other bodies that could be classified as a related party or pooled budget arrangement such as the Devon Audit Partnership Joint Committee. It is vital that the Council has an understanding of all the "partnerships" and joint working arrangements it has entered into, particularly in terms of legal issues, financial control and any risks and/or rewards the Council has from the arrangement.

A5 2018/19 Statement of Accounts

- A5.1 The Accounts are included within the "Financial Reports and Accounts for the Year 2018/19" as shown in appendix 2. The Accounts are produced in line with IFRS and "proper practice" issued by CIPFA. As a result it is a technical document with its content and format largely prescribed by guidance and legislation.
- A5.2 The other information included in the Financial Report, i.e the Narrative Statement and Annual Governance Statement are published with the Accounts.
- A5.3 The Council's accounting policies, which underpin the information within the Statement of Accounts, are reviewed on an annual basis by the Chief Finance Officer to ensure that the selection of the accounting policies is consistent with the latest guidance and standards (IAS8). The Council's Accounting Policies that are significant are shown within the Statement of Accounts and are part of the approval of the Accounts.

A6 Future year Statement of Accounts

A6.1 There are a number of accounting changes and others issues that will impact on future year Council Accounts:

- 1) As the turnover of the council's subsidiary companies increases to be more "material", then in addition to completing single entity accounts by end of May the Council will also produce consolidated group accounts by that date as well. This will put particular pressure on the subsidiary companies to produce draft accounts by early May each year to enable the Council's finance staff time to consolidate and produce group accounts. Group accounts were included for 2018/19 but the level of balances were close to materiality so were a "light touch". If as expected the Council's subsidiary operations expand the group accounts will require a higher number of notes, reporting and audit.
- 2) For 2020/21, a new accounting standard in relation to Leasing will have more of an impact. The definition of a finance lease and operating lease will disappear with the majority of leases to be recognised as a lease asset and liability on the lessee's balance sheet.

A7 Annual Governance Statement

- A7.1 As required by the Accounts and Audit Regulations as part of its annual review of its internal control system, the Council will prepare an Annual Governance Statement which is then approved by a committee of the Council. Audit Committee on 18 June 2019 reviewed the statement.
- A7.2 The 2018/19 Annual Governance Statement is included and is required to be published as part of the Statement of Accounts.

A8. Other Final Accounts Requirements

- A8.1 The Approval of the Council's statutory Statement of Accounts is an important part of the final accounts process; however there are other requirements that relate to 2018/19 year end. These include:
 - WGA Return, subject to a limited external audit
 - Revenue and Capital Central Government returns on 2018/19
 - Children's Services related "section 252" return
 - Any grant claims which will be subject to external audit
 - The publication of the Statement of Accounts
 - Publishing (and advertising) the Accounts and completion of the audit

A9 Possibilities and Options

A9.1 Approval of the Accounts is a statutory requirement.

A.10 Preferred Solution /Option

A10.1 As set out in the recommendation.

A.11 Risks

A11.1 Impact on Council's reputation and negative external auditor comments if Accounts are not approved by end May.

A12 Consultation

A12.1 The unaudited Accounts have been on the Council website since early June 2019, together with a public notice advertising the public inspection period. The public notice has also been displayed on the public notice board outside of the Town Hall.

Appendices

Appendix 1 - Letter of Representation 2018/19

Appendix 2 - Financial Reports and Accounts for the year 2018/19



Grant Thornton UK LLP 2 Glass Wharf Temple Quay BRISTOL BS2 0EL

Please reply to:

Torbay Council Town Hall, Castle Circus Torquay, TQ1 3DR

My ref: MP/HG

Your ref:

Telephone: 01803 207285 **E-mail:** Martin.phillips@torbay.gov.uk

Website www.torbay.gov.uk **Date**: 25th September 2019

Dear Sirs

Torbay Council - Financial Statements for the year ended 31 March 2019

This representation letter is provided in connection with the audit of the financial statements of Torbay Council and its subsidiary undertakings, (see appendix 1) for the year ended 31 March 2019 for the purpose of expressing an opinion as to whether the group and parent Council financial statements are presented fairly, in all material respects in accordance with International Financial Reporting Standards and the CIPFA/LASAAC Code of Practice on Local Authority Accounting in the United Kingdom 2018/19 and applicable law.

We confirm that to the best of our knowledge and belief having made such inquiries as we considered necessary for the purpose of appropriately informing ourselves:

Group Financial Statements

We have fulfilled our responsibilities for the preparation of the Council's financial statements in accordance with International Financial Reporting Standards and the CIPFA/LASAAC Code of Practice on Local Authority Accounting in the United Kingdom 2018/19 ("the Code"); in particular the financial statements are fairly presented in accordance therewith.

- i. We have fulfilled our responsibilities for the preparation of the group and parent Council's financial statements in accordance with International Financial Reporting Standards and the CIPFA/LASAAC Code of Practice on Local Authority Accounting in the United Kingdom 2019/19 ("the Code"); in particular the group and parent Council financial statements are fairly presented in accordance therewith.
- ii. We have complied with the requirements of all statutory directions affecting the group and parent Council and these matters have been appropriately reflected and disclosed in the group and parent Council financial statements.
- iii. The Council has complied with all aspects of contractual agreements that could have a material effect on the group and parent Council financial statements in the event of non-compliance. There has been no non-compliance with requirements of any regulatory authorities that could have a material effect on the group and parent Council financial statements in the event of non-compliance.
- iv. We acknowledge our responsibility for the design, implementation and maintenance of internal control to prevent and detect fraud.
- v. Significant assumptions used by us in making accounting estimates, including those measured at fair value, are reasonable.
- vi. Except as disclosed in the financial statements:
 - a. there are no unrecorded liabilities, actual or contingent

- b. none of the assets of the Council has been assigned, pledged or mortgaged
- c. there are no material prior year charges or credits, nor exceptional or non-recurring items requiring separate disclosure.
- vii. We confirm that we are satisfied that the actuarial assumptions underlying the valuation of pension scheme assets and liabilities for IAS19 Employee Benefits disclosures are consistent with our knowledge. We confirm that all settlements and curtailments have been identified and properly accounted for. We also confirm that all significant post-employment benefits have been identified and properly accounted for.
- viii. Related party relationships and transactions have been appropriately accounted for and disclosed in accordance with the requirements of International Financial Reporting Standards and the Code.
- ix. All events subsequent to the date of the group and parent Council financial statements and for which International Financial Reporting Standards and the Code require adjustment or disclosure have been adjusted or disclosed.
- x. We have considered the adjusted misstatements, and misclassification and disclosures changes schedules included in your Audit Findings Report. The group and parent Council financial statements have been amended for these misstatements, misclassifications and disclosure changes.
- xi. We have considered the unadjusted misstatements schedule included in your Audit Findings Report and attached. We have not adjusted the group and parent Council financial statements for these misstatements brought to our attention as they are immaterial to the results of the group and parent Council and its financial position at the year-end. The group and parent Council financial statements are free of material misstatements, including omissions.
- xii. Actual or possible litigation and claims have been accounted for and disclosed in accordance with the requirements of International Financial Reporting Standards.
- xiii. We have no plans or intentions that may materially alter the carrying value or classification of assets and liabilities reflected in the group and parent Council financial statements.
- xiv. We believe that the group and parent Council's financial statements should be prepared on a going concern basis on the grounds that current and future sources of funding or support will be more than adequate for the group and parent Council's needs. We believe that no further disclosures relating to the group and parent Council's ability to continue as a going concern need to be made in the financial statements.

Information Provided

- xv. We have provided you with:
 - access to all information of which we are aware that is relevant to the preparation of the group and parent Council financial statements such as records, documentation and other matters;
 - b. additional information that you have requested from us for the purpose of your audit; and
 - c. unrestricted access to persons within the Council from whom you determined it necessary to obtain audit evidence.
- xvi. We have communicated to you all deficiencies in internal control of which management is aware.
- xvii. All transactions have been recorded in the accounting records and are reflected in the group and parent Council financial statements.
- xviii. We have disclosed to you the results of our assessment of the risk that the group and parent Council financial statements may be materially misstated as a result of fraud.
- xix. We have disclosed to you all information in relation to fraud or suspected fraud that we are aware of and that affects the group and parent Council and involves:
 - a. management;
 - b. employees who have significant roles in internal control; or

- c. others where the fraud could have a material effect on the group and parent Council financial statements.
- xx. We have disclosed to you all information in relation to allegations of fraud, or suspected fraud, affecting the group and parent Council's financial statements communicated by employees, former employees, analysts, regulators or others.
- xxi. We have disclosed to you all known instances of non-compliance or suspected non-compliance with laws and regulations whose effects should be considered when preparing financial statements.
- xxii. We have disclosed to you the identity of the group and parent Council's related parties and all the related party relationships and transactions of which we are aware.
- xxiii. We have disclosed to you all known actual or possible litigation and claims whose effects should be considered when preparing the group and parent Council financial statements.

Annual Governance Statement

xxiv. We are satisfied that the Annual Governance Statement (AGS) fairly reflects the Council's risk assurance and governance framework and we confirm that we are not aware of any significant risks that are not disclosed within the AGS.

Narrative Report

xxv. The disclosures within the Narrative Report fairly reflect our understanding of the group and parent Council's financial and operating performance over the period covered by the group and parent Council financial statements.

Approval

The approval of this letter of representation was minuted by the Council's Audit Committee at its meeting on 25 September 2019.

Yours faithfully

Name: Martin Phillips Name: Councillor Robert Loxton

Position: Head of Finance Position: Chair of Audit Committee

Date: 25 September 2019 Date: 25 September 2019

Signed on behalf of the Council

Company Name and Reg'n No	Type of Company	Commenced Trading	Principal Activities during the year	Assessed Relationship
Torbay Economic Development Company Ltd 07604855 Trading as Torbay Development Agency (TDA)	Private Limited Company	14 th April 2011	In 18/19 Council paid £1.2m (£1.3m 17/18) grant In addition in 2016/17 the Council has provided a loan to the company. Balance outstanding at year end of £1.4m TEDC purchased C & A Consultancy (Torbay) Limited (02773632) in April 2019	Subsidiary
Complete Facilities Management Services Limited 10608599	Private Limited Company – 100% owned by Torbay Economic Development Company Ltd	1 April 2017	To provide cleaning services to the Council, TDA and other clients In 18/19 Council funded a £0.2m (£0.2m 17/18) payment	Subsidiary
KAH Holdings Limited 11088019	Private Limited Company – 100% owned by Torbay Economic Development Company Ltd	Not trading in 2018/19	To manage property owned by Torbay Economic Development Company Ltd	Subsidiary
Business Centres South West Limited 10829733	Private Limited Company – 100% owned by Torbay Economic Development Company Ltd	Not trading in 2018/19	To manage innovation centres across the South West of England	Subsidiary
Oldway Mansion Management Company Ltd 08219420	Company limited by share	20 th September 2012	To manage the Oldway Estate on behalf of Torbay Council and tenants In 18/19 Council funded a £0.04m (£0.1m 17/18) payment	Subsidiary (not material)
TOR2 Ltd 07204696	Company limited by share	19 th July 2010	Waste and recycling collections; maintenance of highways, grounds, parks, car parks, buildings and the Council's vehicle fleet; street and beach cleansing; and out of hours call centre support in the Torbay area Council has 10 year contract with TOR2 for a number of services. For 2018/19 annual cyclical works were approx £10.7 (£10.7m 17/18) and ordered works approx £1.8m (£2.0m 17/18)	Associate

CSW Group Ltd (formally Careers South West Ltd) 3029947	Local Authority Controlled Company Limited by Guarantee and not having a share capital	1 st April 2008 formerly Connexions Cornwall & Devon Ltd	To develop, co-ordinate, operate and ensure provision of support services for young people and provide careers advice, information and guidance to people of all ages. In 18/19 Council funded a £0.4m (£0.3m 17/18) payment	Associate
Torbay Housing Company Limited 10960992	Company limited by share	Not trading in 2018/19	To support the implementation of the Council's Housing Strategy	
Torbay Housing Development Company 11214978	Company limited by share 100% owned by Torbay Housing Company Limited	Not trading in 2018/19	To support the implementation of the Council's Housing Strategy	
Torbay Housing Rental Company 11214868	Company limited by share 100% owned by Torbay Housing Company Limited	Not trading in 2018/19	To support the implementation of the Council's Housing Strategy	

Financial Services



FINANCIAL REPORTS & ACCOUNTS FOR THE YEAR 2018/19

AUDITED

INCLUDING

Narrative Statement 2018/19
Statement of Accounts 2018/19
Annual Governance Statement 2018/19

Torbay Council, Town Hall, Castle Circus, Torquay, Devon TQ1 3DR

Contents	Page
Introduction	2
Head of Finance's Narrative Statement	4
Statement of Accounts 2018/19	
- Index	25
Financial CertificatesIndependent Auditor's Report	26 28
 Core Financial Statements Notes to the Core Financial Statements Summary of Significant Accounting Policies Collection Fund Summary Account 	32 39 99 114
- Group Accounts	117
Annual Governance Statement 2018/19	126
Glossary	142

Torbay Council

Statement of Accounts • 2018/2019

Introduction

The purpose of the Statement of Accounts is to present a detailed overview of the Council's financial position as at the end of March 2019. It gives information as to the Council's assets and liabilities at a point in time (31st March 2019) and detail on the Council's financial performance during 2018/19. This information is, where material, supported by notes to the accounts.

The Statement includes the:

- Chief Financial Officer's Narrative Statement
- Statement of Accounts including:
 - The Core Financial Statements for 2018/19 including balance sheet, income and expenditure Account, cash flow and movement in reserves.
 - Notes to the Core Financial Statements, that provide further detail to the core statements
 - o Accounting Policies. The 'framework' adopted in preparing the accounts.
 - The Collection Fund Summary Account (for the accounting for the collection of National Non-Domestic Rates (NNDR) and Council Tax)
 - Group Accounts
- Annual Governance Statement

The form and content of the Statement of Accounts is highly prescribed, by the CIPFA Code of Practice, and is produced on an International Financial Reporting Standards (IFRS) basis. The classification of costs, income and services under IFRS and the "Code of Practice" is different to the Council's internal financial reporting to management.

The Accounts are presented on a "going concern" basis as that the functions of the Council, as a statutory body, will continue in operation for the foreseeable future.

CIPFA (who provide guidance to councils on the format and content of accounts) are encouraging councils to "streamline" their accounts by removing unnecessary wording, duplicate information and to remove notes that are "not material". However, despite this the Accounts are a technical document and due to statutory requirements it is still a lengthy and complicated document. The figures in these accounts are presented to the nearest £100,000. The Code states that "information is material if omitting it or misstating it could influence decisions that users make on the basis of financial information about a specific reporting authority. In other words, materiality is an authority-specific aspect of relevance based on the nature or magnitude, or both, of the items to which the information relates in the context of an individual authority's financial statements".

In accordance with the Code, on grounds of materiality, there is no requirement for the Council to produce "group" accounts in addition to its "single" entity accounts, however "group" accounts have been produced

with notes if relevant for information as in the future the value of the Council's interests in related companies may increase. The financial position of its subsidiary and related companies are fully disclosed in both the Narrative Statement and the Related parties note.

The Accounts are subject to a detailed audit by the Council's external auditor (Grant Thornton UK LLP). Under the Accounts and Audit Regulations, the Accounts, with its supporting documents, are available for public inspection. Full details are available from Financial Services at Torquay Town Hall or on the Council's website at: http://www.torbay.gov.uk/council/finance/statement-of-accounts/

The Narrative Statement aims to offer interested parties a concise and easily understandable effective guide to the most significant matters reported in the account.

The Council, under the Accounts and Audit Regulations must approve an Annual Governance Statement which provides an explanation of the Council's governance framework, provides a summary of how the effectiveness of the framework has been reviewed over the course of the year and actions which will be taken over the coming year to improve the Council's governance. The 2018/19 Statement has been included within this document, but is not part of the Accounts and is outside the external auditor's opinion on the Accounts.

The Statement of Accounts is a key financial document published by the Council. The Council's website contains the Statement of Accounts for previous years and a range of additional financial information:

http://www.torbay.gov.uk/council/finance/statement-of-accounts/

All financial reports such as monitoring reports and outturn reports are reported on a regular basis to Council Committees and are available at

http://www.torbay.gov.uk/DemocraticServices/uuCoverPage.aspx?bcr=1

There is a glossary at the back of these documents to help explain the meaning of some of the local government finance and accounting terms.

The Council is required under statute to publish its unaudited accounts by the 31st May of the following financial year. The Council's external auditors are expected to complete the audit of accounts to enable Council (via Audit Committee) to approve its accounts.

Head of Finance's Narrative Statement

Our Place

Torbay offers an unrivalled quality of life for individuals and families – its natural environment, clean air, climate, location, good schools, growing arts and cultural sector and wide range of outdoor activities means that Torbay provides everyone with the opportunity to live a healthy and fulfilled life.

Torbay comprises the three coastal towns of Torquay, Paignton and Brixham with a population in excess of 133,000, of which 62,000 are between the ages of 18 and 64. In addition, Torbay attracts around 1.6 million visitor trips each year.

Torbay has established areas of economic success in many industries including fishing, a large social care sector and growing pharmaceutical and tech industries. Our residents have high levels of satisfaction with Torbay as a place to live. However, like many coastal areas, Torbay suffers from high levels of poverty and deprivation with an ageing population, increasing demand for childrens' social care and not enough opportunities for young people.

Our Council

As a unitary authority, Torbay Council is responsible for a wide range of services including social care, transport, culture, housing, parks, beaches and waste.

Torbay Council has an Elected Mayor as well as 36 Councillors representing 15 wards. Local elections are held every four years with the last election being held in May 2015 when Gordon Oliver was re-elected Mayor. As at 31 March there are currently 18 Conservative councillors, 7 Liberal Democrats, 4 Torbay Community Independents, 4 Independent Group, 2 Independents and 1 UKIP councillor.

A referendum on the governance arrangements for Torbay Council was held in May 2016. As a result of the ballot, after the next Council elections for all 36 councillors in May 2019, the Council will no longer have an Elected Mayor and will instead have a Leader and Cabinet system of governance. The results of the May 2019 elections was 15 Conservative councillors, 13 Liberal Democrat councillors and 8 independent councillors. At a Council meeting on 28 May 2019 a Liberal Democrat and independent "partnership" was agreed with a Liberal Democrat Leader of the Council supported by 6 cabinet members.

There were no significant changes, or issues around the Council's governance in year. There were however a number of councillors who changed political parties. Further detail of the Council's governance and its risk management arrangements are set out in the Annual Governance Statement, which is included in addition to the Statement of Accounts.

Supporting the work of the Elected Mayor and Councillors is the officer structure of the Council headed by the Senior Leadership Team (SLT). This is made up of the Council's most senior officers and ensures that the key Statutory Officers are represented at the most senior level of the Council.

Torbay Council employs a total of 958 people (1,006 17/18), this does not include schools based employees.

Our Corporate Plan

The Council's Corporate Plan 2015-2019 set out its ambition to create a Prosperous and Healthy Torbay. In meeting this ambition we targeted our actions in the five areas:

- Protecting all children and giving them the best start in life
- Working towards a more prosperous Torbay
- Promoting healthy lifestyles across Torbay
- Ensuring Torbay remains an attractive and safe place to live and visit
- Protecting and supporting vulnerable adults

Many of the actions within the Corporate Plan form part of the Council's Transformation Programme which is transforming the way we deliver services and strengthening the way we engage with customers and partners, improving outcomes for our communities. We are continuing to build a Council which is Fit for the Future.

A revised Corporate Plan will be prepared during 2019 to reflect the priorities of the new Council.



Protecting all children and giving them the best start in life

We are committed to improving outcomes for children and families and we will adopt a child-focused culture across all Council services.

We will develop our partnership working on cross-cutting priorities. We will continue to adopt a collective approach to the development of new services.

We will ensure our children and young people develop the ability and aspiration to maximise their future employment opportunities.



Working towards a more prosperous Torbay

We aim to increase the extent of full time employment in Torbay and increase the level of resident based earnings.

We will maximise opportunities from the Heart of the South West Local Enterprise Partnership and align more closely with the economic growth plans of Greater Exeter.

We will increase the business rate base for Torbay Council, in part through the rapid delivery of the town centre regeneration.



Promoting healthy lifestyles across Torbay

We will improve population health outcomes by preventing ill health and tackling lifestyle issues.

We will focus on areas of inequality across Torbay and on groups were less healthy behaviour is common.

We will encourage cycling and walking and healthy eating options. We will improve accessibility to leisure and sports facilities and green spaces.



Ensuring Torbay remains an attractive and safe place to live and visit

We will focus on protecting and retaining the quality of our built and natural environment.

We will continue to work with partners to identify efficiencies which can be made to improve service delivery and we will act at pace to rationalise and reduce the service we provide directly.

We will maintain a commitment to work together to reduce crime and disorder across all agencies within the Community Safety Partnership.



Protecting and supporting vulnerable adults

We will initiate and support integrated working and developing a seamless system of care and health.

We will ensure people are better informed so they can better access services to help them manage more independently.

We will ensure that people have the right environment in which to stay well with secure homes and fulfilling lives a priority.

Our Achievements

Protecting all children and giving them the best start in life

- The Children and Young People's Plan was updated with the support of partners, stakeholders and young people. The aim is to improve outcomes for children and families, in particular those most vulnerable young people in Torbay.
- We have continued to implement our Children's Services Improvement Plan which was approved by Ofsted and the Children's Improvement Board.
- The Council entered into a partnership agreement with Plymouth City Council for the delivery of Children's Services in Torbay, including the appointment of a Joint Director of Children's Services.
- A revised Early Help Strategy has been agreed and launched with a single front door model now in place. This provides for community-based support for families when they need it in order to prevent the escalation of concerns, thereby preventing families from feeling that they are not able to cope.
- Torbay's schools are performing either at or above national comparators across all Key Stages.
- Torbay Virtual School is now well-established within the local arrangements to maximise the educational opportunities and outcomes for children looked after. Performance for the 2016/2017 academic year showed improvements in most areas.
- The Council approved funding for the development and improvement of the existing Brunel Academy site, incorporating the Brookfield site to enable it to continue to be used for pupils with social, emotional and mental health difficulties.

 Working with the local community, the Council approved the relocation of Medical Tuition Service to MyPlace, Parkfield, Paignton. A Parkfield User Group was also created to consider how the use of MyPlace could be maximised for the benefit of young people.

Working towards a more prosperous Torbay

- The Council continues to deliver its Investment and Regeneration Strategy which is generating revenue income and stimulating regeneration within Torbay. The Investment and Regeneration Fund has brought in around £9m of additional income to the Council since it was established in 2016.
- A commercial loan was made to the Torwood Street scheme through the Investment and Regeneration Fund. This has enabled the development of a 130-bed hotel alongside new office accommodation and food and drink units. The Fund has also been utilised to fund the redevelopment of the Old Toll House to create a new café on Torquay seafront, bringing this old building back into use.
- Construction of the Electronics and Photonics Innovation Centre (EPIC) will be completed in June 2019 and is forecast to create 220 new jobs over the coming years.
- Funding of £600,000 has been approved to redevelop the Harbour Light building to create a new restaurant on Paignton Harbour.
- O Work has been completed on a major highways widening scheme on Kings Ash Road, Paignton between Churscombe Cross Roundabout and Luscombe Lane. This work has been supported with Growth Deal funding from the Heart of the South West Local Enterprise Partnership. A further scheme on the A3022 Brixham Road in Paignton is due to be completed by July 2019 and will ensure that there is a minimum of two lanes in each direction between Tweenaway Cross and the new developments at White Rock.
- The Council has been successful in securing funding from the Land Release Fund for three development sites land at Preston Down Road, land at Collaton St Mary and Victoria Square, Paignton. The Council is in the process of developing a programme of work for each site to enable the funding to be committed within the Government's timeframes.
- The Council approved a capital project to build a new jetty landing adjacent to Oxen Cove in Brixham to help support Torbay's vibrant fishing industry and create new jobs in Torbay.
- Subject to grant funding from the Marine Management Organisation, the Council has agreed funding to enable improvements to be made to Brixham Breakwater and repairs to be undertaken following winter storm damage in 2018.

Promoting healthy lifestyles across Torbay

- o Local Partnerships have been established to oversee activity and measure progress in the key areas of adult and child healthy weight and physical inactivity.
- The Council and our partners have agreed to work in partnership to promote prevention and early help, which is being embedded across the healthcare community, in order to improve people's lives and reduce the need for support for adult social care and health.
- NHS Health Checks have been offered to everyone 40 years+ which is an age profile at risk of cardiovascular or respiratory disease and diabetes, with improving levels of take- up of the offer. The ongoing redesign of Healthy Lifestyles services has increased screening rates and the number of people signposted into help. A local, regional and national approach to social marketing campaigns has also taken place.

- o An initiative called "Run For Your Life" saw 28 of 32 Torbay primary schools sign up to a programme delivered through 2018 where every child runs or walks a mile every day.
- "Beat the Street" turned Torbay into a giant game with people of all ages using fobs to tap 'beat boxes' spread over Torbay to earn points, win prizes and discover the Bay by walking, running and cycling.
- Torbay Healthy Learning is a new Public Health programme to help nurseries, schools and further education settings deliver health and wellbeing for children and young people in the Bay aged 2-19.
- In spring 2018 Torbay hosted a partnership conference, run as an open event, where 80+ attendees from multiple sectors looked at innovative approaches to addressing the child obesity issue in Torbay.

• Ensuring Torbay remains an attractive and safe place to live and visit

- The third Torbay Air Show attracted more than 165,000 visitors across the Bay over the two days. The Air Show brings a much needed boost to Torbay's economy, placing the area on the national map as a destination of choice and a great place to bring all the family.
- The Council has entered into a long lease for the future operation of the Palace Theatre. A local Community interest Company 'Jazz Hands' took on the delivery of the theatre in 2018.
- The Council awarded the Trustees of Paignton Picture House a grant of £10,000 to facilitate
 their application for a grant from English Heritage and the ultimate purchase of the grade II
 listed Paignton Picture House. Works are currently ongoing to refurbish this important
 historic building.
- The Princess Gardens Grade II listed fountain and the surrounding area have undergone a huge transformation. The work carried out included correcting a tilt, constructing a new reinforced concrete base, a full refurbishment of the fountain and a new planting scheme which shows the original 'Fleur de Lis' bedding design.
- Torbay was awarded the prestigious Blue Flag Award for three of its beaches and the national Keep Britain Tidy Seaside Award for ten of its beaches in 2018.
- The English Riviera Wheel was joined by a merry-go-round in Princess Gardens, Torquay in 2018. It was open to the public from Spring 2018 until late September 2018.
- The Council approved the dedication of King George V Playing Fields off Teignmouth Road in Torquay as a Field in Trust to prevent it from being redeveloped and protect it as a sports field for use by the community.
- The Council, TOR2 and the local communities worked together on a recovery programme to deal with the storm damage from Storm Emma and the two major snow falls in March 2018, which caused significant damage to roads, infrastructure and parks across Torbay.
 Our thanks went out to all those people who volunteered and went the extra mile during this very difficult period.
- The annual Geopark Festival provided the ideal opportunity for locals and visitors to discover what makes the Bay's geological and cultural history unique and special.
- Investment into delivering a new modern CCTV system across the Bay started in 2018/19.
 This will be a modern system using wireless technology, providing better footage and improved safeguarding and therefore a safer environment for residents, business and visitors.

• Protecting and supporting vulnerable adults

- Within health and social care, we have continued to work with partners to promote prevention, early intervention and self-care with partners. Prevention forms a clear priority within the implementation of the next phase of the Care Model in Torbay and South Devon.
- The Outstanding Care Awards for Devon and Cornwall were held in Torquay in June 2018 and 27 out of 60 winners were from Torbay. In July 2018 there were 83 services registered with the Care Quality Commission (CQC) as 'good' and five 'outstanding' care providers.
- The second phase of a project to extend the existing partnerships between childminders, nurseries and pre-schools with local residential and nursing care homes is underway with two care homes have been awarded capital funds to renovate a dedicated space for childminders to work in.
- Encounters Torbay, a group of artists, started work with care home managers to co-design and deliver an innovative creative leadership programme to strengthen leadership skills, introduce creative thinking, practices, skills and tools to employ with staff and residents and provide peer and mentor support
- The Council approved its new Domestic Abuse and Sexual Violence Strategy 2018-2022 in April 2018 which sets out how the Council intends to work with partners to address issues in connection with domestic abuse and sexual violence in Torbay. Additional investment has been made to help tackle this important issue.
- Nationwide Foundation funded a report by Crisis into homelessness in Torbay. This has
 resulted in support to adopt a Housing First approach to addressing homelessness and
 rough sleeping locally which will transform the way homeless people are supported to
 access and maintain stable accommodation and to engage in employment and training
 over the next 5 years.
- O In addition, the Council secured over £600,000 from the Government to help address rough sleeping in Torbay. This money has paid for the outreach team for 2 years, who engage with rough sleepers on the streets and support them into accommodation. The funding also pays for the Safe Space, a 6 bedded unit of accommodation for rough sleepers, and a Volunteer Co-ordinator who works with a team of volunteers who support people when they move from the streets into a home.

Our Performance

Protecting all children and giving them the best start in life¹

- Social work staffing vacancies rose from 22.4% at the same period last year up to 30.2% at the end
 of March 2019.
- The number of looked after children rose from 323 at the end of 2017/18 to 359 in March 2019.
- 93.2% of children looked after cases were reviewed within timescales during the month of March 2019. This is a 2.9% decrease from the March 2018 figure.
- The number of early help referrals received in-month for March 2019 was 106. This is 58 more than at the same time in 2018.

¹ All data for the "Protecting all children and giving them the best start in life" section is generated using a live database that is continually updated and therefore these performance figures could be re-calculated differently at another time.

Working towards a more prosperous Torbay²

- Average earnings for Torbay are a way below the target figures (the Great Britain average). For 2018 earnings by residence for full time workers was £472.40 against a target of £571.10 and has fallen by £4.70 on Torbay's figure in 2017.
- Earnings by workplace was £444.10 against a target of £570.90 in 2018. Torbay has decreased on the previous year' average of £467.20 by £23.00. Great Britain's average has increased by £18.90 this year.
- The percentage of those claiming out of work benefits at the end of 2018/19 was 3.0% against a target of 2.7% (England's monthly average). The lowest figure this performance indicator fell to over the year, was 1.8%.

Promoting healthy lifestyles across Torbay³

- The successful treatment of opiate users decreased to 7.5% in 2017 from 8.4% in 2016, however this figure is well above the target of 6.5%.
- The percentage of physically active adults rose from 55.5% in 2015/16 to 67.1% in 2016/17 and rose again to 70.7% in 2017/18. This is above the target of 66.3%.
- The above indicator's direction is reflected with a reduction in the percentage of physically inactive adults, which has fallen from 24.3% in 2015/16 to 20.8% in 2016/17 and again in 2017/18 to 20.0%. This is below the target of 22.2%.

Ensuring Torbay remains an attractive and safe place to live and visit

- Residual household waste for quarter 3 2018/19 was at 125kg per household, a 1kg increase on the same period the previous year. So far, for each quarter of 2018/19, the figure has been above the target of 120kg.
- Household waste sent for reuse, recycling and composting was at 41.35 % for quarter 3 of 2018/19. This is a slight decrease when compared to the same period the previous year 43.26%, and below the target of 50.00%.
- The average number of people sleeping rough at the end of quarter 4 2018/19 fell to 21 from 37 for the same period the year before.
- The numbers of people in temporary accommodation at the end of 2018/19 fell to 485. This is well above the target of 420 but 52 fewer than at the same time the previous year.

Protecting and supporting vulnerable adults⁴

The number of permanent care home pla

- The number of permanent care home placements in Torbay has fluctuated between 602 and 633 throughout the last year. At the end of March 2019 it was 605, just above the target of 600 for that month.
- The percentage of carers receiving a needs assessment or review, and a specific carer's service or advice and information fell from 42% at the end of March 2017/18 to 29% at the end of 2018/19. This was less than the target of 36%.

² Source: NOMIS, Office for National Statistics Official Labour Market Statistics website.

³ Source: Public Health Outcomes Framework published by Public Health England, and is the most recent data available. All targets are the England average figure for the same period.

⁴ All data for the "Protecting and supporting vulnerable adults" section is draft at the time of writing, pending completion of statutory returns.

• The percentage of repeat safeguarding referrals at the end of 2018/19 was 8.3%, 0.3% above target and 1.2% more than at the same time last year.

Running an Efficient Council

- The number of stage one complaints logged by the Information Compliance Team in 2018/19 was 779. This equates to complaints from 5.8 people per 1000 residents in Torbay. It is more than the previous year when 395 stage one complaints were logged.
- Of the stage one complaints, the percentage that were dealt with on time fell to 40% in 2018/19 from 54% the previous year.
- The number of data breaches increased from 25 in 2017/18, to 66 in 2018/19.

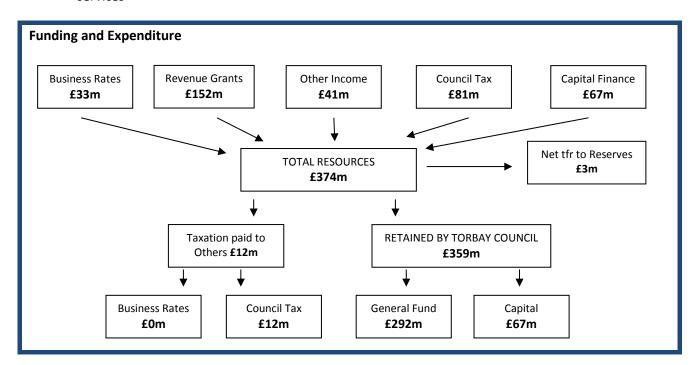
Our Financial Performance

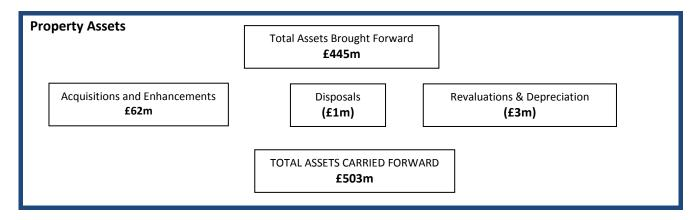
Financial Context

Torbay Council is responsible for managing cash flows and assets of over £950 million.

The Council:

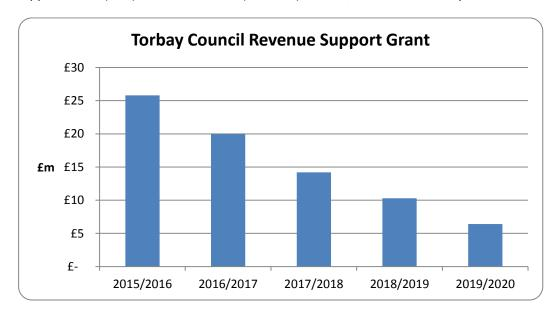
- Collects £81m of Council Tax (£76m 17/18) which is an in-year collection rate of 96.3% (95.6% 17/18) and £33m (£31m 17/18) of National Non-Domestic Rates (Business Rates) which is an in-year collection rate of 96.6% (96.4 17/18)
- Holds £520m of non current assets including of £323m operational assets for delivering services, £33m of heritage assets and £147m of investment property which generates a gross rent of £9m annually.
- Generates over £40m of fees, charges, rental and other income used to fund the delivery of services





On a national level changes in funding, services and legislation by the Government continue to impact on the Council, its partners and residents.

The Council continued to plan for, and work with, reduced funding levels for both revenue and capital from Central Government for 2018/19 and future financial years as a result on the ongoing "austerity" reductions in public expenditure. The Council has certainty over the reductions as the Council accepted the MHCLG "offer" of a four year funding settlement to 2019/20. In this period central government funding for local government will reduce by 56% or £6.1 billion. For Torbay Council, this is a reduction in its Revenue Support Grant (RSG) from £27 million (restated) in 2015/16 to £6 million by 2019/20.



It is very uncertain what the Council's future funding will be from 2020/21 onwards. 2019 is the date of the next national Spending Review which will allocate the total central government funding for local government. In 2020/21 MHCLG intend to introduce a new funding formula to allocate the total funding between councils and have issued a number of consultation documents on the design of the formula which the Council has responded to. In addition MHCLG intend to introduce a 75% NNDR retention system in which local Councils bear 75% of the risks/reward of changes in local NNDR income and have, again, issued a number of consultation documents on the design of the scheme.

In 2018/19 Torbay, along with all other Councils in Devon, participated in a 100% NNDR retention pilot (compared to the standard system where 50% of NNDR income is retained locally). The pilot has been confirmed for 2018/19 only. This allows all the Councils a gain from being able to retain a higher level of NNDR income and growth in the area with the gain shared between all Councils. To ensure that the pilot is

fiscally neutral MHCLG have adjusted other funding. For Torbay this means that in 2018/19 it did not receive any RSG and will have a lower NNDR Top Up grant.

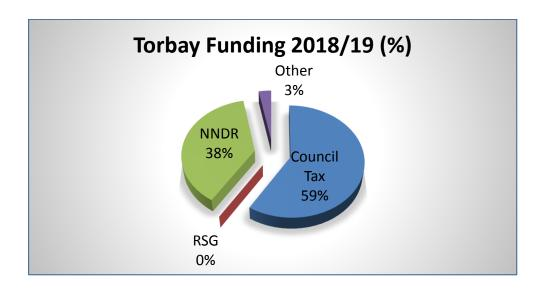
Revenue Budget 2018/2019

In February 2018, the Council set a budget for 2018/19 of £112 million (against a budget of £110 million in 2017/18). £7 million of reductions were required to set a balanced budget for 2019/20 and there is also an estimated funding gap up to £18 million for the following three years from 2020/21. The Council has already started the process of meeting the significant financial challenges through identifying and implementing service changes and income generation opportunities, and, in some case, service reductions.

The Council raised its level of Council Tax by 5.99%, comprising 2.99% for the Council services and 3% specifically to support Adult Social Care. This resulted in the Council setting its share of the Council Tax for a Band D property at £1,459.40, (£1,376.93 17/18).

The table below shows how the Council's revenue budget was funded in 2018/2019.

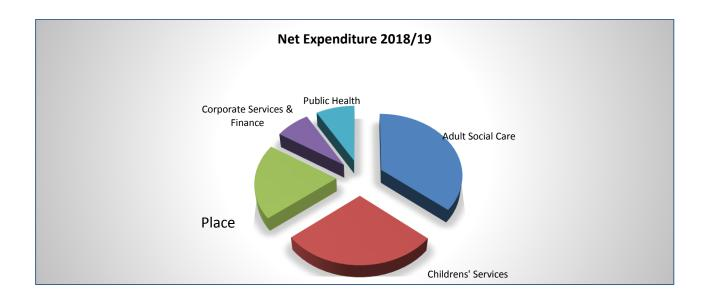
	2017/18	2018/19	
	£ m	£ m	% change
Net Budget Requirement	110	112	2
New Homes Bonus and other general grants	(2)	(1)	(50)
NNDR Rate Retention	(31)	(43)	40
Revenue Support Grant	(14)	0	(100)
Council Tax	(61)	(66)	8
Collection Fund (surplus)/deficit	(2)	(2)	0

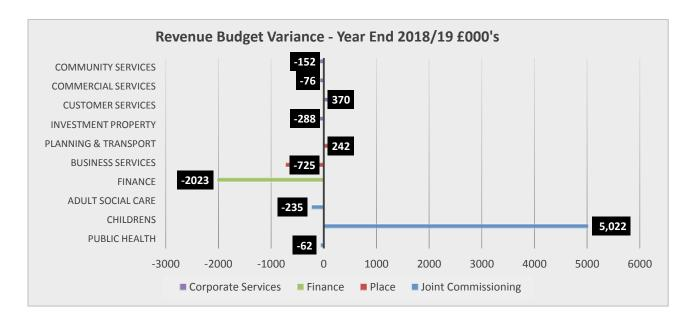


Council Spending in 2018/2019

The table below provides a summary of the budget and expenditure by service in 2018/2019, together with the variances against each budget at the end of the year. The charts below show the net expenditure by service and the budget variance at 31 March 2019.

Service	20	18/19 Budg	et	Variance
	Expenditure £000s	Income £000's	Net £000's	£000's
Adult Social Care	52,740	(12,513)	40,227	(235)
Children's Services	82,709	(50,848)	31,861	5,022
Public Health	10,097	(721)	9,376	(62)
Joint Commissioning	145,546	(64,082)	81,464	4,725
Business Services	31,206	(16,853)	14,353	(725)
Planning and Transport	10,219	(2,599)	7,620	242
Director of Place	41,425	(19,452)	21,973	(483)
Community Services	4,559	(2,469)	2,090	(152)
Commercial Services	6,965	(2,090)	4,875	(76)
Customer Services	66,890	(63,468)	3,422	370
Investment properties	5,908	(8,961)	(3,053)	(288)
Corporate Services	84,322	(76,988)	7,334	(146)
Finance	21,113	(19,878)	1,235	(2,023)
Gross Revenue Budget	292,406	(180,400)	112,006	2,073
Sources of Funding	397	(112,403)	(112,006)	(496)
Net Revenue Budget	292,803	(292,803)	0	1,577
Application of one off funding				(2,121)
Net Revenue Budget				(544)
Transfer to Comprehensive Spending Review Reserve				544





During the year, there were significant variances within the budgets for children's social care driven in part by a 20% increase in looked after childrens' numbers over a six month period to June 2018 and higher costs in relation to the mix of caseload and-its complexity. The overspend on Children's Services was £5.0m. There was a trend amongst other councils in 2018/19, both locally and nationally, for increased costs of this service in 2018/19. This overspend in social care was partly offset by a net underspend, use of one off funding and/or additional income across other Council services. To help mitigate the variances in Childrens' Social Care on the Council's overall financial position, the Council introduced a spending "moratorium" from August 2018.

Overall, the Council's financial performance in 2018/19 was an underspend of £0.5 million that was transferred to an earmarked reserve to enable a break even position. This underspend was transferred to the Comprehensive Spending Review Reserve.

Capital Plan

The Council spent £66.5 million on capital expenditure in 2018/19 (£121.6m 17/18) of which £35.2m was

Investment Properties, funded as shown in the table below.

	Revised Outturn Budget		Variation	
	£ m	£m	£m	
Unsupported (Prudential) Borrowing	68	47	(21)	
Grants	20	14	(6)	
Other Contributions	1	1	0	
Revenue and Reserves	1	2	1	
Capital Receipts	4	3	(1)	
Total Funding	94	67	(27)	

Of the £67 million, £62 million was added to the value of the Council's non current assets (before any in-year revaluation) – these are primarily land, buildings and investment properties. The balance of £5 million was capital expenditure on assets the Council does not recognise as its own (such as academy schools), capital grants and loans for a capital purpose. A summary of capital expenditure in 2018/19 is shown below.

Corporate Plan Theme	Examples of 2018/19 Schemes	Spend £m
Protecting all children and given them the best start in life	Includes early year expansion at Ellacombe and secondary school classrooms	3.2
Working towards a more prosperous Torbay	Completion of employment land at White Rock, EPIC, purchase of land at Edginswell, surrender of land from TCCT and Western Corridor transport scheme.	19.3
Investment Properties	Purchase of Investment Properties in Exeter, Gloucester, Bodmin and Babbacombe	35.2
Ensuring Torbay remains an attractive and safe place to live and visit	Includes spend on capital loan in relation to Clennon Valley leisure centre, structural repair at Brixham Breakwater and toilet refurbishment.	5.6
Protecting and supporting vulnerable adults	Includes spend on a site for extra care housing and Disabled facilities Grants	2.2
Corporate Support	IT purchases and enhancement of office space	1.0
Total		66.5

<u>Torbay "Group" Companies – Overview of Financial Performance</u>

The Council has interests in a number of companies as shown in the table below which also includes an overview of these companies' financial performance in the year, based on draft 2018/19 accounts. On 1st April 2019 the TDA acquired the 100% shareholding of a company, CASE consultancy limited.

Entity	Assessed Relationship	Council Shareholding /Control	Turnover £m	Surplus/ (Deficit) for year £m	Property, Plant & Equipm't £m	Net Equity £m
Torbay Economic Development Company Ltd, trading as TDA.	Subsidiary (Consolidated for the TEDC Group)	100%	7.8	0.1	7.6	0.5
Oldway Mansion Management Co Ltd	Subsidiary	100%	0.1	0	0	0
TOR2 Ltd (30/06/19) – estimated position.	Associate	19.99%	14.4	(0.7)	0.3	(1.4)
CSW Group Ltd (formally Careers SW Ltd) excludes IAS19 pension entries	Associate	25%	9.2	0.5	0	(14.4)
Torbay Housing Companies (not trading in 2018/19)	Subsidiary	100%	-	-	-	-

For the first time in several years the Council has produced group accounts. For the year 2018-19 the values of the Council's subsidiaries assets and liabilities in relation to the Council's own balance sheet are small (under 1.5% of Council's non current assets). However in the future the value of the Council's interests in related companies may increase.

Schools

The Council, as at 31 March 2019, has nine schools (same as 2017/18) that are reflected in the Council's accounts, both within its Income and Expenditure Statement and its Balance Sheet. These are six primary schools, two secondary schools and one special school. The nine schools by "ownership" are five community schools, one voluntary controlled, one voluntary aided and two foundation. These schools are funded by the Dedicated Schools Grant which for 2018/19 is £37 million compared with £36 million in 2017/18. The level of earmarked school reserves as at 31 March 2019 is £0.9 million compared with £0.8 million in 2017/18. Further detail on school asset recognition and the use of Dedicated School Grant in 2018/19 are included in the notes to the accounts.

Economy, efficiency and effectiveness in its use of resources

The Council reports on its financial performance and economy, efficiency and effectiveness in its use of resources over the financial year in a number of reports. In particular reports presented to the Council's Audit Committee. Including:

- Internal Audit's Annual Report and mid-year review
- Annual Governance Statement
- External Audit's Audit Findings Report including a value for money conclusion
- Review of risk management
- Review of Council performance based on a basket of indicators.

Audit Committee agenda and minutes are available on the Council's website

The Council publishes extensive information on its expenditure including details of payments in excess of £500 and details of the Council's pay policy can be found on the council's web site.

Overview of Financial Performance in 2018/2019

This was again a very challenging financial year for the Council with the requirement to make reductions of £7 million as well as facing increasing demand for children's social care services. Children's safeguarding and wellbeing, due primarily to rising numbers and costs, was significantly over its budget allocation by £5.0 million.

The Council is a partner in a three way Risk Share Agreement based on the total financial performance of the Torbay and South Devon NHS Foundation Trust (which operates as an Integrated Care Organisation providing adult social care services for Torbay Council as well as community and adult health services). The risk is shared by the ICO (50% share), South Devon and Torbay Clinical Commissioning Group (41% share) and the Council (9% share). During 2017/18 a revised Risk Share Agreement was agreed where Torbay was excluded from its share of financial risk, but contributed a higher fixed contribution to the ICO.

The additional council tax raised by the 3% increase for social care was earmarked in full for adult social care.

The Council incurred £0.2 million of costs primarily associated with staff exit packages.

The Council has continued to implement its Transformation Programme. The Council established an Investment Fund which has subsequently increased to £200 million with £184m allocated as at March 2019. During the year the Council also spent £35m on six other properties, Woodwater House in Exeter, Twyyver House in Gloucester, The Range in Babbacombe, factory premises in Bodmin, Amazon distribution deport in Exeter and Travel Lodge in Chippenham. The last two are forward purchases with completion on both expected during 2019/20. In addition a loan for a hotel development in Torwood street was signed with drawdowns due throughout 2019/20. The net surplus on these properties will be used to support the Council's services. The budgeted net surplus in 2019/20 is £3.4m.

The Council, in 2017/18, advanced a proposal for the creation of two housing companies, one to build/sell houses and one to buy/rent houses with all Council-owned companies to be owned by a (Council owned) Holding Company. As at end of March 2019 these were established but not trading. The Council has agreed to borrow £25m to support these companies subject to a viable business case being approved.

Council schools continued to convert to Academy status and are now fully independent of the Council. In Torbay, by 31st March 2019, a total of 31 schools had converted with no further conversions in 2018/19.

The Council's gross expenditure in the year was over £300m for revenue (day to day) spend and over £66m for capital (spend on long term assets such as roads and schools) of which over £35m was the purchase of Investment Properties.

In 2018/19 the Council decided to agree a "pass through" arrangement for the LGPS pension liability for the Council's subsidiary, TDA. However as at year end a new admission agreement and future employer contribution rates had not been agreed. When introduced in 2019/20 the impact will be to increase the Council's pension liability by £5m, with a corresponding statutory override to have a net nil impact on the Council's balance sheet.

The Council's employees can be members of the Devon County Council Local Government Pension Scheme. As a defined benefit scheme the Council is liable for any surplus or deficit on the fund. The Council's liability is calculated on an annual basis by the fund's actuary. This value estimates the liability of the Council if all liabilities were to be realised at a point in time. In reality the impact on the Council is spread over a long period of time (i.e. over current and future pensioners lives) with the Council reducing the deficit by its employers' contributions to the fund over the long term (over 17 years). The next triennial review of the

fund is due to take place as at 31st March 2019 with any changes to the Council's employer contribution rate from April 2020.

The Council's liability as at 31st March 2019 is assessed at £179 million which is a £7m decrease over the previous year (compared to a £16 million decrease in 17/18). This is primarily due to actuarial "remeasurements" of the pension scheme liabilities and assets, offset, in part, by a decreased return on those assets compared to previous actuarial assessments.

There were no significant changes in Torbay's economy compared to recent years. The uncertainty over Brexit did not appear to have an impact on the Council's financial position, although the Council is actively monitoring the situation and any impact. Collection rates on NNDR and Council Tax, although both slightly higher, remained at similar levels to prior year levels. As conditions have remained constant there have been no material changes on the value of the Council's property assets during the year.

For 2018/19 there are two changes in IFRS that impacted on the accounting policies relevant to Torbay's accounts:

Firstly IFRS9 in relation to financial instruments. The only real impact is the accounting treatment of the Council's £5m holding in the CCLA property fund. Changes in value of the fund are now reflected in the Council's Comprehensive Income and Expenditure Statement (CIES), however a statutory override has been allowed for a five year period that enable the Council to negate any impact on the taxpayer.

Secondly IFRS15 in relation revenue recognition. This has a minimal impact on the Council. The only change is the delay of the recognition of some planning application fees paid.

The Council's <u>Comprehensive Income and Expenditure Statement</u> (CIES) is the Councils income and expenditure presented on an IFRS basis. This includes earlier recognition of grants, based on conditions attached to the grant rather than matching the grant to expenditure and a number of "non cash" items such as depreciation and pension assumptions, which should then allow the Council's accounts to be comparable to other sector accounts. The total for the Provision of Services for 2018/19 is a deficit of £6m (£26m 17/18). The key reason for this deficit are depreciation and impairment charges of £15m.

The total from the Comprehensive Income and Expenditure statement is reflected in the Movement of Reserves statement which then adds the impact of any reserve movements to usable reserves and unusable reserves to get to the "bottom line" Council position for 2018/19. Within this is the reversal of a number of accounting entries made under IFRS that appear in the Council's Comprehensive Income and Expenditure statement such as depreciation and pension assumptions, which are allowed, under statute, to be reversed to ensure that these entries do not have a "cash" impact on the Council Tax payer. After these adjustments the Council's net outturn for the year was a break even position, which matches the Council's management financial reporting position. This statement shows that the Council's usable reserves had a net increase of £0.8m. This was primarily a decrease of £2.4m from capital grants and capital receipts to fund capital expenditure in year and a net increase in earmarked revenue reserves of £3.2m linked in part to new reserves associated with specific issues such as Housing First and Brexit and an increase in unused ring fenced grants as at year end.

On the <u>balance sheet</u> there were some significant changes in year. There was a net increase of £59 million in the carrying value of the Council's property, plant and equipment, heritage assets and investment properties. In particular there was a £32 million net increase from investment property purchases. Any borrowing or other liability associated with capital expenditure on these assets in previous years remains with the Council. There was a £7 million decrease in the Council's pension liability primarily arising from changes in actuarial assumptions used to calculate the liability. The Council's General Fund reserve

remained at £4.6 million, which is equivalent to 4.1% of the Council's 2019/20 net revenue budget which is considered to be close to a prudent level.

Overall the Council's net assets were higher than the previous year by £24m resulting in a net worth of £28 million compared to £3.5m in 2017/18. Of the increase £7m related to the net reduction in the Council's pension liability and £16m related to the net increase in asset values from revaluations.

Torbay, like a number of other councils, has a low, (or as in a previous year a negative), net worth position primarily as a result of the pension liability. This doesn't mean Torbay is not a going concern. Councils are required to operate within the framework set out in the Local Government Acts and Torbay will continue to budget for a positive General Fund balance, but is not required to maintain a positive net worth. (When a Council has a negative net worth, this indicates that future taxpayers (whether through Council Tax or indirectly through government grants) will be funding some of the cost of providing services in the past.)

Although it may appear that a low net worth is a concern, it is not as the Pension Liability of £179m does not represent an immediate call on the Authority's reserves and is a snap-shot valuation in time based on assumptions. The true value of the deficit is assessed on a triennial basis with contribution rates set to recover the balance over the longer-term. This 'snapshot' approach to valuing the pension deficit is very volatile as the changes in the value of liability over the past few years in the Council's accounts has illustrated.

In terms of the Council as a going concern, it is expected that future cash flows, aligned with authority's budget processes, will provide sufficient resources to finance future liabilities as they fall due.

Forward Financial look

The Council has a rolling three year Medium Term Resource Plan which supports service planning for future years. The Government has provided details of its Revenue Support Grant to the Council until 2019/2020 which allows the Council to be able to plan until then with some certainty as its grant reduces. However it is uncertain what the Council's funding will be from 2020/21 onwards. 2019 is the date of the next national Spending Review which will allocate the total central government funding allocation for local government. In 2020/21 MHCLG intend to introduce a new funding formula to allocate the total funding between councils. In addition MHCLG intend to introduce a 75% NNDR retention system in which local Councils bear 75% of the risks/reward of changes in local NNDR income.

The Medium Term Resource Plan provides details of the number of significant issues and risks that are impacting on the Council, its finances and its service delivery:

- Significant reductions in the Council's Revenue Support Grant or core funding in 2020/21 and future years depending on the impact of the national Spending Review 2019.
- Ongoing impact of the Living Wage on Council staff and service providers
- 68% of Council net budget is allocated to social care leading to an immense challenge to set robust budgets which enable the Council to provide its statutory services
- Children's Services had a OFSTED judgment of "inadequate" in July 2018.
- Government reviews, such as a review of national funding distribution between councils and review of school funding, will lead to a very challenging and uncertain period for local government.

- The government intention to allow councils to keep 75% of National Non Domestic Rates (NNDR) income (likely to be from April 2020) and consequent reductions in other grant funding such as the Public Health Grant.
- A number of current grants are not yet confirmed for 2020/21. These include the New Homes Bonus and Troubled Families Grants.
- By 2020, it is likely that Torbay Council will be primarily reliant on Council Tax and NNDR income for
 its funding meaning that there is a risk of potential variations in income but also a very strong
 incentive to plan for and achieve tax base growth in both these areas.
- The current Risk Share Agreement to support the integrated delivery of health and social care expires in April 2020.
- The current ten year contract for a range of services such as waste collection with TOR2 ends July 2020.
- Central Government have now recognised, in part, the pressures for adult social care and, in addition to the Council Tax flexibilities, have announced more funding for adult social care via the Improved Better care Fund. This funding has only been announced until 2019/20.
- Whilst there is evidence of some economic recovery within Torbay, it is likely that the UK economy
 will continue to experience a reduction in economic growth, linked in part to the world economy.
 As a result, demand for some council services will increase along with increased volatility of some
 income streams such as NNDR income this will become an increasing risk as Council reliance on
 these income streams increases.
- Impact on the Council and its residents from the ongoing "roll out" of Universal credit in Torbay that started September 2018.
- Ongoing impact of the demographic trends within Torbay, such as an increasing demand for adult social care and, in particular, for children's social care plus changes in pupil numbers throughout the area increasing demand for school places.
- The impact on the UK and the Council of the decision to "leave" the European Union is still unclear
 at present although there is likely to be period of economic and political uncertainly which could
 impact on future Council funding and income.

The combination of significantly reducing funding and rising demand is a major challenge for the Council as, to achieve the savings required, there will be a major impact on the quantity and quality of services the Council will be able to provide in the future. The forecast level of savings required to achieve a balanced budget for 2020/21 to 2022/23 is £18 million. This is in addition to the £7 million of savings and income required to balance the 2019/20 revenue budget.

The reductions required under the ongoing "Austerity" agenda will inevitably impact on the range of services provided and how these services are provided in the future. The Medium Term Resource Plan provides a summary of projected revenue income and expenditure for the next three financial years.

	2019/20 £m	2020/21 £m	2021/22 £m	2022/23 £m
Revenue Support Grant, NNDR & Council Tax	(111)	(111)	(111)	(111)
Estimated Expenditure	111	121	125	129
Total Estimated Cumulative Funding Gap	0	10	14	18
In- year Funding Gap	0	10	4	4

To meet this ongoing challenge the Council established a Transformation Board to bring forward and implement a range of transformation projects aimed at meeting the required budget reductions but also, where possible, improve service performance. The Transformation Board considers a wide range of projects which could result in alternative service delivery, alternative levels of service provided and/or service providers.

The Council has an approved Capital Plan that is updated throughout the year with any new funding or schemes. A summary of capital spend (as approved by Council in February 2019) over the next three years, is summarised below.

	2019/20	2020/21	2021/22
	£m	£m	£m
Total Capital Expenditure	91	27	0

Borrowing and Investments

The Council undertakes borrowing to support its capital expenditure. As at 31 March 2019 the Council had £303 million of borrowing, primarily from the Public Works Loans Board, a net increase of £30m in year. In addition, it had a long term liability of £6 million to the PFI contractor for The Spires (formerly Westlands) and Homelands schools and a liability of £12 million in relation to the Council's share of the Energy from Waste Facility in Plymouth. The Council had £58 million (£65m in 2017/18) of cash investments at year end with a net debt position of £263 million (compared with £227 million in 201718).

The key factor in the significant increase in net debt is a direct result of the Council purchasing Investment Properties, funded by borrowing at historically low levels, to generate an income stream to support the Council's budget. In 2018/19 the Council spent over £35m on such properties.

The control over the level of Council borrowing is supported by the Prudential Code where the Council has to set limits in relation to its treasury management including limits for long term borrowing and liabilities to ensure that this is prudent and affordable. One of these indicators is a calculation called the Capital Financing Requirement which shows the Council's underlying need to borrow based on previous decisions on capital expenditure and borrowing offset by any repayment of principal made or other capital funding used. The key figures, in relation to borrowing and capital financing, are as follows:

	31 March 2018 £m	31 March 2019 £m
Balance Sheet Values: (principal)		
External Borrowing *	273	303
Long Term Liabilities (PFI)	19	18
External Investments *	(65)	(58)
Net Debt	227	263

Treasury Management Limits:		
Capital Financing Requirement	280	321
Authorised Limit	330	520
Operational Limit	310	470
Revenue Income & Expenditure:	2017/18	2018/19
Interest Receivable	(0.6)	(0.8)
Interest Payable	7.9	9.5
MRP Repayment (including PFI)	3.8	4.8
Ratio of net financing costs to net revenue (excluding revenue contributions to capital).	10%	12%

^{*} note: these costs are per Treasury Management outturn report which excludes the accounting adjustments required for statutory reporting such as fair value adjustments.

The level of Council borrowing reflects the Council's capital financing requirement plus the borrowing required by the approved four year Capital Plan. The Council's investments and other cash holdings are sufficient to meet the Council's short term cash requirements for revenue expenditure and any "cash backed" balance sheet items such as reserves and working capital. Additional borrowing to finance the council's approved capital plan will be required as schemes, financed from borrowing, progress. These include further investment fund purchases, regeneration schemes and potential finance required for the Council's housing strategy.

Significant Provisions, contingencies or insurance contracts

The Council has provisions at year end of £4.2 million (£2.1m million in 17/18) to meet known liabilities. These are primarily in relation to insurance claims (submitted to the Council but are currently being investigated) and in relation to the Council's share of NNDR appeals.

The Council has given a number of pension guarantees as Council staff transferred to other bodies such as Torbay Development Agency. These are a type of insurance contract and are unlikely to result in a cash payment as long as the other body is solvent. As owner or part owner of several limited companies the Council has some exposure to risk but this is limited by share or guarantee.

Signed by: Dated: 31 May 2019

Martin Phillips Head of Finance Torbay Council

STATEMENT OF ACCOUNTS 2018/19

STATEMENT OF ACCOUNTS 2018/19

Financial Certificates	26	Note 18 Investments	66
		Note 19 Debtors	67
Independent Auditor's Report	28	Note 20 Cash and Cash Equivalents	68
		Note 21 Creditors	69
Core Financial Statements:-		Note 22 Provisions	69
Comprehensive Income and Expenditure Statement	32	Note 23 Borrowing	70
Movement in Reserves Statement	33	Note 24 Liabilities	71
Balance Sheet	35	Note 25 Usable Reserves	75
Cash Flow Statement Including: Adjustments on Provision of Services for non cash movements	37	Note 26 Unusable Reserves	75
		Note 27 Pooled Budgets	77
Notes to the Core Financial Statements:-		Note 28 Members' Allowances	77
General Notes:		Note 29 Officers' Remuneration	77
Note 1 Change in Accounting Policy	39	Note 30 External Audit Costs	79
Note 2 Accounting Standards Issued, Not Adopted	39	Note 31 Dedicated Schools Grant	79
Note 3 Critical Judgements in Applying Accounting Policies	39	Note 32 Grant Income	80
Note 4 Assumptions made about the future and other major sources of estimation uncertainty	41	Note 33 Related Parties	81
Note 5 Expenditure and Funding Analysis	42	Note 34 Impairment Losses	89
Note 6 Events After the Reporting Period	42	Note 35 Contingent Liabilities	90
Note 7 Note to the Expenditure and Income Analysis	43	Note 36 Termination Benefits & Exit Packages	90
Note 8 Expenditure and Income Analysed by Nature and Income analysed by Segment	44	Note 37 Capital Expenditure and Capital Financing	91
Notes re Movement in Reserves Statement:		Note 38 Leases	91
Note 9 Adjustments between Accounting Basis and Funding Basis under Regulations	44	Note 39 Pension Schemes Accounted for as Defined Contribution Schemes	92
Note 10 Transfers to/from Earmarked Reserves	51	Note 40 Defined Benefit Pension Schemes	93
Notes re Comprehensive Income & Expenditure Statement:		Note 41 Summary of Significant Accounting Policies	99
Note 11 Financing and Investment Income and Expenditure	51	7 GOOGHILING 1 OHOIGS	
Note 12 Taxation and Non-Specific Grant Income	52	Supplementary Financial Statement:-	
Notes re Balance Sheet:		Collection Fund Summary Account	114
Note 13 Property, Plant and Equipment	52	Notes to the Collection Fund Summary Account	115
Note 14 Heritage Assets	56	Group Accounts	117
Note 15 Investment Properties	57	Note to the Group Accounts	125
Note 16 Financial Instruments	58	Annual Governance Statement	126
Note 17 Nature and Extent of Risks Arising	62	Glossary of Terms	142
from Financial Instruments	J <u>L</u>		

Torbay Council 2018/19 Statement of Accounts for the year ended 31st March 2019 – Financial Certificates

FINANCIAL CERTIFICATES

The Statement of Responsibilities for the Statement of Accounts

The Council's Responsibilities

The Council is required:-

- to make arrangements for the proper administration of its financial affairs and to secure that one of its officers has the responsibility for the administration of those affairs. In this Council, that officer is the Council's Chief Finance Officer
- to manage its affairs to secure economic, efficient and effective use of resources and safeguard its assets
- approve the Statement of Accounts

Audit Committee Approval of the Statement of Accounts 2018/19

I confirm that the Council completed its approval process of the Statement of Accounts 2018/2019 on the 25th September 2019 at a meeting of the Council's Audit Committee.

Councillor Robert Loxton Chair of Audit Committee 25 September 2019

The Chief Finance Officer's Responsibilities

The Chief Finance Officer is responsible for the preparation of the Council's statement of accounts in accordance with proper practices as set out in the CIPFA/LASAAC Code of Practice on Local Authority Accounting in the United Kingdom (Code of Practice).

In preparing this Statement of Accounts, the Chief Finance Officer has:-

- selected suitable accounting policies and then applied them consistently;
- made judgements and estimates that were reasonable and prudent;
- complied with the Code of Practice.

The Chief Finance Officer has also:-

- kept proper accounting records which were up to date;
- taken reasonable steps for the prevention and detection of fraud and other irregularities.

The Chief Finance Officer's Statement

The Statement of Accounts as required by the Accounts and Audit Regulations is set out on pages 32 to page 125 and has been prepared in accordance with the accounting policies which are set out, if significant, on pages 99 to 113. In my opinion it is a true and fair view of the financial position of the Council at 31st March 2019 and its income and expenditure for the year ended 31st March 2019.

The accounts are audited by the Council's External Auditor, Grant Thornton LLP.

The Statement of Accounts 2018/19 were authorised for issue on the 31 May 2019. This is also the date up to which events after the balance sheet date have been considered.

Martin Phillips Chief Finance Officer 31 May 2019

The Statement of Accounts 2018/19 were authorised for approval by Members on the 25th September 2019 and for publication once the audit opinion has been received. This is also the date up to which events after the balance sheet date will be considered.

Martin Phillips Chief Finance Officer 25 September 2019 Torbay Council 2018/19 Statement of Accounts for the year ended 31st March 2019 – independent Auditor's Report

Torbay Council 2018/19 Statement of Accounts for the year ended 31st March 2019 – Independent Auditor's Report

Torbay Council 2018/19 Statement of Accounts for the year ended 31st March 2019 – Independent Auditor's Report

Torbay Council 2018/19 Statement of Accounts for the year ended 31st March 2019 – Independent Auditor's Report

Core Financial Statements

Comprehensive Income and Expenditure Statement

This statement shows the accounting cost in the year of providing services in accordance with generally accepted accounting practices, rather than the amount to be funded from taxation. Authorities raise taxation to cover expenditure in accordance with regulations; this may be different from the "accounting" cost. The taxation position is shown in the Movement in Reserves Statement.

2017/18						2018/19	
Gross Exp Restated	Gross Income Restated	Net Exp Restated	Services	Note	Gross Exp	Gross Income	Net Exp
£m	£m	£m			£m	£m	£m
48.4	(10.5)	37.9	Adult's Services		50.9	(12.8)	38.1
92.0	(50.1)	41.9	Children's Services		92.3	(48.9)	43.4
79.8	(70.3)	9.5	Corporate Services	***	76.2	(66.5)	9.7
11.0	(13.6)	(2.6)	Finance	***	4.8	(10.4)	(5.6)
47.0	(18.5)	28.5	Place	***	48.1	(23.7)	24.4
9.9	(0.5)	9.4	Public Health		9.4	(0.3)	9.1
288.1	(163.5)	124.6	Cost Of Services		281.7	(162.6)	119.1
0.9	(1.1)	(0.2)	Other Operating Income & Expenditure	See ** below	1.2	(1.2)	0
7.1	0	7.1	Transfer of schools to academies		0	0	0
21.2	(8.1)	13.1	Financing and Investment Income and Expenditure	11	20.2	(13.2)	7.0
3.9	(122.3)	(118.4)	Taxation and Non-Specific Grant Income and expenditure	12	2.8	(122.9)	(120.1)
321.2	(295.0)	26.2	(Surplus)/Deficit on Provision of Services		305.9	(299.9)	6.0
		(17.1)	(Surplus)/Deficit on revaluation on Non Current Assets (PPE)	26			(20.2)
		3.8	Impairment losses on non current assets charged to the revaluation reserve	26			4.1
		(26.0)	Remeasurement of net defined pension liabilities	40			(14.2)
		(39.3)	Other Comprehensive Income and Expenditure				(30.3)
		(13.1)	Total (Surplus)/Deficit in Comprehensive Income and Expenditure				(24.3)

Note ** - includes Brixham Town Council precept of £280,852.

Note *** Restated for change in management structure

Movement in Reserves Statement

This statement shows the movement in the year on the different reserves held by the Council, analysed into 'usable reserves' (i.e. those that can be applied to fund expenditure or reduce local taxation) and other 'unusable' reserves. The Surplus or (Deficit) on the Provision of Services line shows the true economic cost of providing the Council's services, more details of which are shown in the Comprehensive Income and Expenditure Statement. These are different from the statutory amounts required to be charged to the General Fund Balance for council tax setting. The Net Increase /Decrease before Transfers to Earmarked Reserves line shows the statutory General Fund Balance before any discretionary transfers to or from earmarked reserves undertaken by the council.

2017/18	General Fund Balance	Earmarked General Fund Reserves	Sub Total Revenue Reserves	Capital Receipts Reserve	Capital Grants Unapplied Account	Total Usable Reserves	Unusable Reserves	Total Council Reserves
	£m	£m Note 10	£m	£m Note 9	£m Note 9	£m Note 25	£m Note 26	£m
Balance at 31st March 2017 brought forward	4.6	23.0	27.6	2.1	7.2	36.9	(46.5)	(9.6)
Movement in Reserves during 2017/18								
rplus or (deficit) on provision of services (accounting basis)	(26.2)	-	(26.2)	-	-	(26.2)	-	(26.2)
Other Comprehensive Expenditure and Income (See C I&E Statement)	-	-	-	-	-	-	39.3	39.3
Total Comprehensive Expenditure and Income	(26.2)	-	(26.2)	-	-	(26.2)	39.3	13.1
Adjustments between accounting basis & funding basis under regulations (Note 9)	28.3	-	28.3	0.7	1.9	30.9	(30.9)	0
Net Increase/Decrease before Transfers to Earmarked Reserves	2.1	0	2.1	0.7	1.9	4.7	8.4	13.1
Transfers (to)from Earmarked Reserves (Note 10)	(2.1)	2.1	0	-	-	0	-	0
Increase/(Decrease) in Year	0	2.1	2.1	0.7	1.9	4.7	8.4	13.1
Balance at 31st March 2018 carried forward	4.6	25.1	29.7	2.8	9.1	41.6	(38.1)	3.5

Movement in Reserves Statement

2018/19	General Fund Balance	Earmarked General Fund Reserves	Sub Total Revenue Reserves	Capital Receipts Reserve	Capital Grants Unapplied Account	Total Usable Reserves	Unusable Reserves	Total Council Reserves
	£m	£m Note10	£m	£m Note 9	£m Note 9	£m Note 25	£m Note 26	£m
Balance at 31st March 2018 brought forward	4.6	25.1	29.7	2.8	9.1	41.6	(38.1)	3.5
Movement in Reserves during 2018/19								
Surplus or (deficit) on provision of services (accounting basis)	(6.0)	0	(6.0)	0	0	(6.0)	0	(6.0)
Other Comprehensive Expenditure and Income (see C I&E Statement)	0	0	0	0	0	0	30.3	30.3
Tojal Comprehensive Expenditure and នៅសេ	(6.0)	0	(6.0)	0	0	(6.0)	30.3	24.3
Hustments between accounting basis & funding basis under regulations (Note 9)	9.0	0.2	9.2	(2.0)	(0.4)	6.8	(6.8)	0
Net Increase/Decrease before Transfers to Earmarked Reserves	3.0	0.2	3.2	(2.0)	(0.4)	0.8	23.5	24.3
Transfers (to)from Earmarked Reserves (Note 10)	(3.0)	3.0	0	0	0	0	0	0
Increase/(Decrease) in Year	0	3.2	3.2	(2.0)	(0.4)	8.0	23.5	24.3
Balance at 31st March 2019 carried forward	4.6	28.3	32.9	0.8	8.7	42.4	(14.6)	27.8

Balance Sheet

The Balance Sheet shows the value as at the Balance Sheet date of the assets and liabilities recognised by the Council. The Net Assets of the Council, (assets less liabilities), are matched by the reserves held by the Council.

Reserves are reported in two categories. The first category of reserves are usable reserves, i.e. those reserves that the Council may use to provide services, subject to the need to maintain a prudent level of reserves and any statutory limitations on their use (for example the Capital Receipts Reserve that may only be used to fund capital expenditure or repay debt). The second category of reserves is those that the Council is not able to use to provide services. This category of reserves includes reserves that hold unrealised gains and losses (for example the Revaluation Reserve), where amounts would only become available to provide services if the assets are sold; and reserves that hold timing differences shown in the Movement in Reserves Statement line 'Adjustments between accounting basis and funding basis under regulations'.

31st March 2018			31st March 2019
£m		Note	£m
296.7	Property, Plant & Equipment	13	321.8
32.3	Heritage Assets	14	32.6
115.4	Investment Property	15	148.7
0.5	Intangible Assets		0.4
5.0	Long Term Investments	18	4.9
12.0	Long Term Debtors	19	11.7
461.9	Long Term (Non Current) Assets		520.1
53.8	Short Term Investments	18	51.9
0.4	Assets Held for Sale		0.3
0.1	Inventories		0.1
24.8	Short Term Debtors	19	21.4
7.3	Cash and Cash Equivalents	20	2.6
86.4	Current Assets		76.3
(5.6)	Short Term Borrowing	23	(4.0)
(2.3)	Other Short Term Liabilities	24	(2.2)
(27.6)	Short Term Creditors (inc Receipts in Advance)	21	(26.0)
(1.2)	Capital Grants/Contributions: Receipts in Advance		(4.0)
(2.0)	Provisions	22	(4.1)
(0.9)	Cash and Cash Equivalents	20	(0.5)
(39.6)	Current Liabilities		(40.8)

31st March 2018		Notes	31st March 2019
£m			£m
(4.6)	Long Term Creditors		(4.5)
(0.1)	Provisions	22	(0.1)
(269.8)	Long Term Borrowing	23	(302.2)
(44.0)	Other Long Term Liabilities	24	(41.8)
(185.9)	Pension Liability	40	(178.6)
(8.0)	Capital Grants/Contributions: Receipts in Advance		(0.6)
(505.2)	Long Term Liabilities		(527.8)
3.5	Net Assets/Liabilities		27.8
41.6	Usable reserves	25	42.4
(38.1)	Unusable Reserves	26	(14.6)
3.5	Total Reserves		27.8
M Phillips Chief Finance Of 31 May 2019	ficer		
M Phillips Chief Finance Of 25 September 20			

Cash Flow Statement

The Cash Flow Statement shows the changes in cash and cash equivalents of the Council during the reporting period. The statement shows how the Council generates and uses cash and cash equivalents by classifying cash flows as operating, investing and financing activities. The amount of net cash flows arising from operating activities is a key indicator of the extent to which the operations of the Council are funded by way of taxation and grant income or from the recipients of services provided by the Council. Investing activities represent the extent to which cash outflows have been made for resources which are intended to contribute to the Council's future service delivery. Cash flows arising from financing activities are useful in predicting claims on future cash flows by providers of capital (i.e. borrowing) to the Council.

20	017/18			201	8/19
£m	£m		note	£m	£m
	(26.2)	Net surplus or (deficit) on the provision of services, including £9.5m interest paid and (£0.8m) interest received.			(6.0)
43.5		Adjustments to net surplus or deficit on the provision of services for non cash movements	See note below	33.5	
(8.8)		Adjustments for items included in the net surplus or deficit on the provision of services that are investing and financing activities including proceeds of investments and disposal of assets		(10.3)	
	8.5	Net cash inflows/(Outflow) from Operating Activities			17.2
		Investing Activities:			
(112.7)		Purchase of property, plant and equipment, investment property, heritage and intangible assets	37	(62.1)	
1.2		Proceeds from the sale of property, plant and equipment, investment property and intangible assets		1.1	
(9.1)	(120.6)	Proceeds from short-term and long-term investments	18	11.5	(49.5)
		Financing Activities			
(0.7)		Cash payments for the reduction of the outstanding liabilities relating to transferred debt and on-balance sheet PFI contracts	24	(0.7)	
(0.7)		Council Tax and NNDR adjustments		(1.8)	
119.4	118.0	New borrowing in year	23	30.5	28.0
	5.9	Net increase or (decrease) in cash and cash equivalents			(4.3)

2017/18			2018/19
£m	Cash and Cash Equivalents	Notes	£m
0.5	Cash and cash equivalents * at the beginning of the reporting period	20	6.4
6.4	Cash and cash equivalents at the end of the reporting period	20	2.1
5.9	Net increase or (decrease) in cash and cash equivalents		(4.3)

^{*}Cash equivalents are short term cash investments that are held for the purpose of meeting short term cash commitments rather than for investment purposes.

Note: Adjustments to net surplus or deficit on the provision of services for non cash movements

The table below lists the adjustments required in the cash flow statement to reverse non cash items accounted for in the Provision of Services in the Comprehensive Income and Expenditure Account

21.2	Depreciation, Impairment & downward valuations	14.7
6.0	Change in value of Investment Properties	3.2
0.1	Amortisation of Intangible Assets	0.1
5.2	Increase/(Decrease) in Creditors	0.9
(6.7)	(Increase)/Decrease in Debtors including impairment for bad debts	3.4
9.4	Movement in pension liability	6.2
7.8	Carrying amount of non-current assets and non- current assets held for sale, sold or derecognised	1.0
0.5	Other non-cash items charged to the net surplus or deficit on the provision of services	4.0
43.5	Total	33.5

Notes to the Core Financial Statements

1. Changes in Accounting Policy

For 2018/19 there are two changes in IFRS that impacted on the accounting policies relevant to Torbay's accounts:

Firstly IFRS9 in relation to financial instruments. Apart from some changes in the presentation of financial information and the use of an "expected loss" model on assessing values of impairment, the only real impact is the accounting treatment of the Council's £5m holding in the CCLA property fund.

The fund from 1st April 2018 was re classified on the Council's balance sheet from an "Available for Sale" asset to be held as an "Fair Value through Profit and Loss" asset. Changes in value of the fund are now reflected in the Council's Comprehensive Income and Expenditure Statement (CIES), however a statutory override has been allowed for a five year period that enable the Council to negate any impact on the taxpayer.

Secondly IFRS15 in relation revenue recognition. This has a minimal impact on the Council. The only change is the delay of the recognition of some planning application fees paid in advance

2. Accounting Standards that have been issued but have not yet been adopted

There are no changes in accounting requirements for 2019/20 that are anticipated to have a material impact on the Council's financial performance or financial position.

3. Critical Judgements in Applying Accounting Policies

In applying the accounting policies set out in the accounting policy note, the Council has had to make certain judgements about complex transactions or those involving uncertainty about future events. The critical judgements, where others may have made a different judgement, made in the statement of accounts are:

- The assets (vehicle & plant) that are leased to TOR2 as part of the contract have been treated as Council assets, while any assets purchased by TOR2 are not recognised as Council assets as these are not classified as infrastructure assets or specified in the contract and are not for the exclusive use of the Council. The Council has considered that there are not any embedded leases within the contract.
- In assessing its existing leases under IFRS guidance the Council has only considered leases where either the value of rent or the value of the asset was material. In addition a ratio of 75% of lease term to asset life has been used as a guide to recognising leases as finance leases.
- In assessing the recognition of grants the Council has determined that if grant
 conditions have not been met then the grant is not recognised as income, but held as a
 receipt in advance. If a grant could be used to support capital or revenue spend it has
 been treated as revenue.
- In assessing the fair value of its Heritage Assets the Council has used insurance valuations where available or historic cost. The asset lives of heritage assets, by their nature, have been deemed to be infinite.

- The accounting for the recognition of school assets based on the Council's assessment
 of its control including its residual interest in asset and its control over school
 admissions and staff employment over these assets is as follows:
 - o Community Schools (5 schools) assets recognised on balance sheet
 - Voluntary Controlled schools (1 schools) building, but not land, recognised on balance sheet
 - Voluntary Aided Schools (1 schools) building, but not land, recognised on balance sheet
 - Foundation Schools (2 schools) assets recognised on balance sheet
 - Academy Schools assets <u>not</u> recognised on balance sheet
 Schools assets converting to Academy status are written out from the Council's balance sheet in year of transfer. The Comprehensive Income and Expenditure statement does not include any income or expenditure associated with Academy schools after date of transfer. There are no significant restrictions or material risks in relation to the schools assets or liabilities.
- The Council has recognised a long term liability for the annual local government reorganisation discretionary pension payment to Devon County Council. This payment is invoiced for in the year that the County Council makes payments to its pensioners.
- The Council has recognised its (£33m/17%) share of the Energy from Waste facility in Plymouth based on estimated tonnages per the business case for the facility and the financial allocation model agreed between Torbay, Plymouth and Devon County Councils. All three Councils have assessed the facility to be "on balance sheet" under IFRIC12 as a service concession arrangement. The Council has recognised a liability to the value of the asset recognised. This liability is apportioned between the Council's own liability to fund the asset based on forecast unitary payments over the life of the facility from the three councils (£12m/37%) and the expected third party income (£21m/63%) based on the business case. The third party income liability has been accounted for as deferred income with the balance allocated to the Council's CI&E statement over the life of the 25 year contract. As a "non cash" transaction this credit will be reversed in the MIRS to the Capital Adjustment Account the asset life of the facility has been assessed at 30 years based on the contract life and the optional 5 year extension period. The Council has assumed all lifecycle costs to be revenue unless evidence that they are capital.
- There is a high degree of uncertainty about future levels of funding for local
 government. However the Council has determined that this uncertainty is not yet
 sufficient to provide an indication that the assets of the Council might be impaired as a
 result of a need to close facilities and reduce levels of service provision. The Council
 can only be dissolved by a statutory prescription.

• The Council has a number of pension guarantees to related bodies where the Council could incur a liability if the body becomes insolvent. These are classified as insurance contracts. As at 31 March 2019 there are no issues in relation to the going concern of these bodies. In arriving at this conclusion the Council considered data from the actuary of the pension fund together with the Council's knowledge of the bodies, and made the judgement that the values and risk exposure were not material.

4. Assumptions Made About the Future and Other Major Sources of Estimation Uncertainty

The Statement of Accounts contains estimated figures that are based on assumptions made by the Council about the future or that are otherwise uncertain. Estimates are made taking into account historical experience, current trends and other relevant factors. However, because balances can't be determined with certainty, actual results could be materially different from the assumptions and estimates. There were no changes in accounting estimates in 2018/19 or expected in future years.

The only item in the Council's balance sheet at 31st March 2019 for which there is a significant risk of material adjustment in the forthcoming financial year is as follows:

	Uncertainties	Effect if Actual Results Differ from Assumptions
F	Pension Liability Value 31/3/19 £179m (£186m 17/18)	
7	The Council's liability as at 31st March is based on a	The effects on the net pension liability of

number of complex judgements relating to

- · the discount rate used
- the rate at which salaries may change
- · changes in retirement dates
- · mortality rates
- and expected return on pension fund assets.

A firm of pension actuaries are used to provide this information and every three years there is a detailed actuarial review of the fund.

The value of pension assets is estimated (by the actuary) based upon information available at the Balance Sheet date, but these valuations may be earlier than the Balance Sheet date. The actual valuations at the Balance Sheet date, which may not be available until sometime later, may give a different value of pension assets, but this difference is not considered to be material.

The effects on the net pension liability of changes in individual assumptions can be measured. For instance, a future 0.1% increase in the discount rate assumption would result in a change in the (gross) pension liability of £9m. Similarly a change in the mortality assumption of 1 year would result in a change of £17m. However, the assumptions interact in complex ways. The actuary advised that, during 2018/19, the net pensions' liability had decreased by £7m. In part this was a result of estimates being corrected as a result of "experience" updating of actuarial assumptions. A table on sensitivity of assumptions is included in the Pensions Note.

5. Expenditure and Funding Analysis

This statement shows how annual expenditure is used and funded from resources (government grants, council tax and business rates) by local authorities in comparison with those resources consumed or earned by authorities in accordance with generally accepted accounting practices. It also shows how this expenditure is allocated for decision making purposes between the council's services. Income and expenditure accounted for under generally accepted accounting practices is presented more fully in the Comprehensive Income and Expenditure Statement.

2017	2017/18				2018/19					
Net Expend Chargeable To the General Fund (Restated)	Adjustments between the Funding and Accounting Basis (Restated)	Net Expenditure in the Comprehensive Income and Expenditure Statement (Restated)	Services	Net Expend Chargeable to the General Fund	Adjustments between the Funding and Accounting Basis	Net Expenditure in the Comprehensive Income and Expenditure Statement				
£m	£m	£m		£m	£m	£m				
38.8	(0.9)	37.9	Adult's Services	40.0	(1.9)	38.1				
31.9	10.0	41.9	Children's Services	36.9	6.5	43.4				
10.4	(0.9)	9.5	Corporate Services	7.2	2.5	9.7				
(1.6)	(1.0)	(2.6)	Finance	(2.9)	(2.7)	(5.6)				
21.6	6.9	28.5	Place	21.5	2.9	24.4				
9.6	(0.2)	9.4	Public Health	9.3	(0.2)	9.1				
110.7	13.9	124.6	Cost Of Services	112.0	7.1	119.1				
0	(0.2)	(0.2)	Other Operating Income & Expenditure	0	0	0				
0	7.1	7.1	Transfer of schools to academies	0	0	0				
0	13.1	13.1	Financing and Investment Income and Expenditure	0	7.0	7.0				
(110.7)	(7.7)	(118.4)	Taxation and Non-Specific Grant Income and expenditure	(112.0)	(8.1)	(120.1)				
0	26.2	26.2	(Surplus)/Deficit on Provision of Services	0	6.0	6.0				

Note: General Fund Opening Balance as at 31 March 2018 £4.6m and Closing Balance as at 31 March 2019 £4.6m

6. Events after the Reporting Period

There are none to report. Events taking place after the 31 May 2019 are not reflected in the financial statements.

7. Expenditure and Income Analysis

a) Adjustments between Funding and Accounting Basis

Adjustments from General Fund to arrive at the Comprehensive Income and Expenditure Statement amounts.

	2017/18					2018/19				
Adjustments for Capital Purposes (Restated)	Net change for the Pensions Adjustments (Restated)	Other Differences (Restated)	Total adjustments (Restated)		Adjustments for Capital Purposes	Net change for the Pensions Adjustments	Other Differences	Total adjustments		
£m	£m	£m			£m	£m	£m	£m		
0.8	0	(1.7)	(0.9)	Adult's and Housing Services	(0.2)	0	(1.7)	(1.9)		
7.8	0	2.2	10.0	Children's Services	4.9	0	1.6	6.5		
(0.7)	0	(0.2)	(0.9)	Corporate Services	(0.5)	0	3.0	2.5		
0.9	3.8	(5.7)	(1.0)	Finance	(3.9)	1.5	(0.3)	(2.7)		
9.5	0	(2.6)	6.9	Place	7.8	0	(4.9)	2.9		
0	0	(0.2)	(0.2)	Public Health	0	0	(0.2)	(0.2)		
18.3	3.8	(8.2)	13.9	Net Cost Of Services	8.1	1.5	(2.5)	7.1		
5.4	5.4	1.5	12.3	Other income and expenditure from Expenditure and Funding Analysis	(4.5)	4.6	(1.2)	(1.1)		
23.7	9.2	(6.7)	26.2	Difference between General Fund (surplus)/deficit and Comprehensive Income and Expenditure Statement (surplus)/deficit on the Provision of Services	3.6	6.1	(3.7)	6.0		

8. Expenditure and Income Analysed by Nature

The authority's expenditure and income is analysed as follows:-

us) or Deficit on the Provision of Service	6.0
ncome	(299.9)
nment grants and contributions	(151.9)
I tax and non domestic rates	(97.4)
ing & Investment Income and Other Operating Income	(14.4)
rt service recharges	0
charges and other service income	(36.2)
е	
Expenditure	305.9
out of accounts on the disposal of assets	0.5
ts and levies	0.4
t payments	15.6
ciation, amortisation, impairment	14.8
rt service recharges	0
services expenses	215.6
yee benefits expenses	59.0
diture	£m
	2018/19
	diture

Segmental Income of Fees, charges and other service income

Income received on a segmental basis, primarily from external customers, is analysed below:

2017/18		2018/19
£m		£m
(4.4)	Adult's Services	(4.5)
(4.2)	Children's Services	(4.3)
(7.3)	Corporate Services	(7.5)
(0.3)	Finance	0
(18.2)	Place	(19.7)
(0.5)	Public Health	(0.2)
(34.9)	Total income analysed on a segmental basis	(36.2)

9. Adjustments between Accounting Basis and Funding Basis under Regulations

This note details the adjustments that are made to the total comprehensive income and expenditure recognised by the Council in the year in accordance with proper accounting practice to the resources that are specified by statutory provisions as being available to the Council to meet future capital and revenue expenditure. Other includes: Accumulated Absences Adjustment Account, Collection Fund Adjustment Account and Financial Instruments Adjustment Account.

Torbay Council 2018/19 Statement of Accounts for the year ended 31st March 2019 – Notes to the Core Financial Statements

			2017	/18						2018	3/19		
	Usal	ble Reserv	/es	Unu	ısable Res	serves		ι	Jsable R	eserves	Unusa	ble Res	serves
	General Fund	Capital Receipts	Capital Grants Unappl'd	CAA	Pension	Other		General Fund	Capital Receipts	Capital Grants Unappl'd	CAA	Pension	Other
	£m	£m	£m	£m	£m	£m		£m	£m	£m	£m	£m	£m
							Adjustments involving the Capital Adjustment Account:						
Page 140	J						Reversal of items debited or credited to the Comprehensive Income & Expenditure Statement (CI&E):						
14	•						Items relating to capital expenditure						
	(21.2)	-	-	21.2	-	-	Charges for depreciation and impairment of non current assets	(14.7)			14.7	-	-
	0	-	-	0	-	-	Amortisation of intangible assets	(0.1)			0.1	-	-
	(3.0)	-	-	3.0	-	-	Revenue expenditure funded from capital under statute	(3.8)	0.3		3.5	-	-
	(7.7)	-	-	7.7	-	-	Amounts of non current assets written off on disposal/sale as part of the gain/loss on disposal to the CI&E statement	(0.5)			0.5	-	-
	0.1	-	-	(0.1)	-	-	Notional Rent Credit	0.1			(0.1)	-	-
	(31.8)	0	0	31.8		-	c/f	(19.0)	0.3	0	18.7	0	0

Torbay Council 2018/19 Statement of Accounts for the year ended 31st March 2019 – Notes to the Core Financial Statements

	Usal	ble Reserv	es/es	Unu	sable Res	serves		U	Usable Reserves			Unusable Reserves			
	General Fund	Capital Receipts	Capital Grants	CAA	Pension	Other		General Fund	Capital Receipts	Capital Grants Unappl'd	CAA	Pension	Other		
	£m	£m	£m	£m	£m	£m		£m	£m	£m	£m	£m	£m		
	(31.8)	0	0	31.8		-	b/f	(19.0)	0.3	0	18.7	0	0		
	0.8	-	-	(8.0)		-	Deferred Credit re Energy From Waste	0.8	-	-	(8.0)	-	-		
							<u>Other</u>								
Page	(6.0)	-	-	6.0		-	Movement in the fair value of Investment Properties and AHFS	(3.8)	-	-	3.8	-	-		
141							Items relating to capital financing applied in the year								
	6.5	-	-	(6.5)			Capital Grants and Contributions Applied	5.7	-	-	(5.7)	-	_		
							Insertion of items not debited or credited to the Comprehensive Income and Expenditure Statement								
							Items relating to capital financing applied in the year								
	3.8	-	-	(3.8)			Provision for the financing of capital investment	4.8	-	-	(4.8)	-			
	1.2	-	-	(1.2)			Capital expenditure charged against the General Fund	2.7	-	-	(2.7)	-	-		
	(25.5)	0	0	25.5		-	c/f	(8.8)	0.3	0	8.5	0	0		

	Usa	ble Reser	ves	Unu	sable Res	serves		Usa	ıble Rese	erves	Unusa	ble Res	erves
	General Fund	Capital Receipts	Capital Grants	CAA CAA	Pension	Other		General Fund	Capital Receipts	Capital Grants Unapplied	CAA	Pension	Other
	£m	£m	£m	£m	£m	£m		£m	£m	£m	£m	£m	£m
	(25.5)	0	0	25.5	0	0	b/f	(8.8)	0.3	0	8.5	0	0
							Adjustments involving Capital Grant Unapplied Account						
Page	5.8	-	(5.8)	-	-	-	Capital Grants & Contributions unapplied credited to the CI&E Statement	5.0	-	(5.0)	0	-	-
142	-	-	3.9	(3.9)	-	-	Application of (prior year) Grants to capital financing applied in the year transferred to the Capital Adjustment Account	-	-	5.4	(5.4)	-	-
							Adjustments involving the Capital Receipts Reserve:						
	1.0	(1.0)	-	-	-	-	Transfer of sale proceeds credited as part of the gain/loss on disposal to the CI&E Statement	1.2	(1.2)	-	-	-	-
	-	0.3	-	(0.3)	-	-	Use of the Capital Receipts Reserve to finance new capital expenditure applied in the year	0	2.9	-	(2.7)	-	-
							Adjustments involving the Pensions Reserve:						
	(18.7)	(0.7)	(1.9)	21.3	0	0	c/f	(2.6)	2.0	0.4	0.4	0	0

Torbay Council 2018/19 Statement of Accounts for the year ended 31st March 2019 – Notes to the Core Financial Statements

	Usa	ble Reser	ves	Unu	sable Res	erves		Us	sable Res	erves	Unusa	able Res	serves
	General Fund	Capital Receipts	Capital Grants	CAA CAA	Pension	Other		General Fund	Capital Receipts	Capital Grants Unappl'd	CAA	Pension	Other
	£m	£m	£m	£m	£m	£m		£m	£m	£m	£m	£m	£m
	(18.7)	(0.7)	(1.9)	21.3	0	0	b/f	(2.6)	2.0	0.4	0.4	0	0
	(16.8)	-	-	-	16.8	-	Reversal of items relating to retirement benefits debited or credited to the CI&E Statement (see Note 38)	(13.7)	-	-	-	13.7	-
Page 143	7.6	-	-	-	(7.6)	-	Employer's pensions contributions and direct payments to pensioners payable in the year	7.5	-	-	-	(7.5)	-
143	· ·						Adjustments involving the Collection Fund Adjustment Account:						
	(0.4)	-	-	-	-	0.4	Amount by which council tax income credited to the CI&E Statement is different from council tax income calculated for the year in accordance with statutory requirements	(0.5)	-	-	-	-	0.5
							Adjustment involving the Accumulated Absences Account						
	(28.3)	(0.7)	(1.9)	21.3	9.2	0.4	c/f	(9.3)	2.0	0.4	0.4	6.2	0.5

Torbay Council 2018/19 Statement of Accounts for the year ended 31st March 2019 – Notes to the Core Financial Statements

	Usa	ble Reser	ves	Unu	sable Res	serves		Us	Usable Reserves			Unusable Reserves		
	General Fund	Capital Receipts	Capital Grants Unappl'd	CAA	Pension	Other		General Fund	Capital Receipts	Capital Grants Unappl'd	CAA	Pension	Other	
	£m	£m	£m	£m	£m	£m		£m	£m	£m	£m	£m	£m	
	(28.3)	(0.7)	(1.9)	21.3	9.2	0.4	b/f	(9.3)	2.0	0.4	0.4	6.2	0.5	
Pag	0	-	-	-	-	0	Amount by which officer remuneration charged to the CI&E Statement on an accruals basis is different from remuneration chargeable in the year in accordance with statutory requirements	0.1	-	-	-	-	(0.1)	
Page 144							Adjustment involving the Financial Instruments Adjustments Account							
	0	-	-	-	-	0	Amount by which financial instruments charged to the CI&E Statement are different from amounts chargeable in the year in accordance with statutory requirements	0.2	-	-	-	-	(0.2)	
	(28.3)	(0.7)	(1.9)	21.3	9.2	0.4	Total Adjustments per MIRS	(9.0)	2.0	0.4	0.4	6.2	0.2	
							Memo items:-							
	(26.2)	-	-	-	-	-	Surplus/(Deficit) on Provision of Services	(6.0)	-	-	-	-	-	
	(2.1)	-	-	-	-	-	Movement in earmarked reserves	(3.0)	(0.2)	-	-	-	-	

-	-	-	-	(26.0)	-	Other Comprehensive Income and Expenditure: Remeasurement of net defined pension liability	-	-	-	-	(14.2)	-
-	-	-	(3.5)	-	-	Other movement on the Capital Adjustment Account - Adjusting amounts written out of the revaluation reserve to the Capital Adjustment Account	-	-	-	(1.2)	-	-
0	-	-	17.8	(16.8)	_	Total Movement in year	0	-	-	(0.8)	(8.0)	-

10. Transfers to/from Earmarked Reserves

This note sets out the amounts set aside from the General Fund in earmarked reserves to provide financing for future expenditure plans and the amounts posted back from earmarked reserves to meet General Fund expenditure in 2018/19.

	Balance at 31 March 2017 £m	Transfer Out 2017/18 £m	Transfer In 2017/18 £m	Balance at 31 March 2018 £m	Transfer Out 2018/19 £m	Transfer In 2018/19 £m	Balance at 31 March 2019 £m
Reserves:-							
earmarked for General Expenditure	4.5	(1.7)	0.8	3.6	(1.1)	2.4	4.9
earmarked for specific issues	6.0	(1.3)	4.5	9.2	(1.0)	2.3	10.5
to reflect timing of expenditure	3.7	(3.5)	3.4	3.6	(1.7)	2.2	4.1
to support Capital expenditure	2.1	(0.2)	1.0	2.9	(1.3)	0.0	1.6
School Related Reserves	0.2	0	0	0.2	0.0	0.0	0.2
Schools' Balances (held under a delegation scheme)	1.9	(1.9)	0.8	0.8	(0.8)	0.9	0.9
Ring Fenced	4.6	(1.5)	1.7	4.8	(5.2)	6.5	6.1
Total	23.0	(10.1)	12.2	25.1	(11.1)	14.3	28.3

11. Financing and Investment Income and Expenditure

2017/18		2018/19
£m		£m
9.5	Interest payable and similar charges	11.0
5.4	Net interest on net defined pension liability	4.6
(1.4)	Interest receivable and similar income	(1.5)
0.2	Income and expenditure in relation to investment properties and changes in their fair value	(5.5)
(0.6)	Gain from Devon wide NNDR Pool (NNDR Pilot in 2018/19)	(1.6)
13.1	Total	7.0

12. Taxation and Non Specific Grant Income

2017/18		2018/19
£m		£m
(60.9)	Council tax Income	(65.8)
(31.9)	Retained income from rate retention scheme	(30.4)
(2.2)	Collection Fund – NNDR & Council Tax	(1.7)
0.4	Collection Fund Adjustment Account	0.5
(16.6)	Non-ring fenced government grants	(15.0)
(7.2)	Capital grants and contributions	(7.7)
(118.4)	Total	(120.1)

13. Property, Plant and Equipment

Measurement Basis

Non Current assets are valued at fair value for their particular asset type (category). Fair Value will therefore reflect:

- Existing Use Value for most categories of Property Plant and Equipment (P,P&E)
- Depreciated Replacement Cost for assets of a specialised nature with no readily identifiable market
- Depreciated Historical Cost for Community, Infrastructure and Vehicles, Plant and Equipment
- Historical Cost for Assets under Construction

Depreciation method

Assets are depreciated on a straight line basis over the useful life of each asset to reflect the pattern in which the asset's service potential is expected to be used.

Depreciation is applied to all asset types with the exception of land which is not depreciated due to its nature.

Useful lives used

The useful life of an asset represents the period over which an asset is expected to be of use in providing services for the Council.

Movements on Balances

Reconciliation of movements in 2018/19, and the prior year 2017/18, in Property, Plant and Equipment by category of assets is shown in the tables below:

Torbay Council

As at 31st March 2017

2018/19 Statement of Accounts for the year ended 31st March 2019 – Notes to the Core Financial Statements 2017/18 Property, Plant & Equipment Vehicles, Plant & Equipment Other Land & Buildings Surplus Assets Assets Under Construction PFI Assets i P, P & E Infrastructure Assets Community Assets Ξ. £m £m £m £m £m £m £m £m **Cost or Valuation** As at 1st April 2017 55.5 201.0 17.1 127.1 8.6 1.0 355.4 0.6 Additions 6.3 6.5 15.9 0.1 0.1 0.6 0 2.4 Revaluation increases/ (decreases) recognised in the Revaluation Reserve 8.1 8.1 0 0 0 0 0 0.3 Revaluation Increases/ (decreases) recognised in the Surplus/Deficit on the (13.4)0 0 (13.3)0 (0.1)0 (9.0)Provision of Services Derecognition - Disposals 0 0 0 0 0 0 (7.8)(7.8)Assets reclassified (to)/from Held for Sale 0 0 0 0 (0.4)0 (0.4)0 Other movements in Cost or Valuation (0.4)0 0 0 0.5 0 0.1 0 Page As at 31st March 2018 193.9 17.2 133.6 9.1 1.1 3.0 357.9 46.9 **Accumulated Depreciation and Impairment** As at 1st April 2017 (9.9)(32.2)(0.6)(57.5)(2.3)(14.8)0 0 Depreciation charge (4.2)(9.5)(1.4)(0.6)(4.6)(0.1)0 0 Depreciation written out to the Revaluation Reserve 3.6 0 0 0 0 0 3.6 2.0 Revaluation Increases/ (decreases) recognised in the Surplus/Deficit on the 1.8 0 0 0 0 0 1.8 1.3 Provision of Services Derecognition - Disposals 0.4 0 0 0 0 0 0.4 0 Other movements in Depreciation and Impairment 0 0 0 0 0 0 0 0 (0.7)As at 31st March 2018 (8.3)(15.4)(36.8)0 0 (61.2)(0.4)**Net Book Value:-**As at 31st March 2018 185.6 1.8 96.8 8.4 1.1 3.0 296.7 46.5

191.1

2.3

94.9

8.0

1.0

0.6

297.9

53.2

2018/19		Other Land and Buildings	Vehicles, Plant & Equipment	Infrastructure Assets	Community Assets	Surplus Assets	Assets Under Construction	Total Property, Plant & Equipment	PFI Assets in P,P & E
		£m	£m	£m	£m	£m	£m	£m	£m
Cost or Valuation									
As at 1 st April 2018	•	193.9	17.2	133.6	9.1	1.1	3.0	357.9	46.9
Additions		8.1	0.5	8.2	0.1	0	9.3	26.2	0.2
Revaluation increases/ (decreases) recognised in the Re		11.5	0	0	0	(0.2)	0	11.3	1.4
Revaluation Increases/ (decreases) recognised in the Su Provision of Services	rplus/Deficit on the	(6.0)	0	0	0	(0.1)	0	(6.1)	0
Derecognition – Disposals		(0.6)	(0.9)	0	0	0	0	(1.5)	0
Assets reclassified (to)/from Held for Sale		0	0	0	0	0	(0.1)	(0.1)	0
Other movements in Cost or Valuation		0.1	0	0	0	0.1	(1.4)	(1.2)	0
Other movements in Cost or Valuation As at 31 st March 2019	2	207.0	16.8	141.8	9.2	0.9	10.8	386.5	48.5
Accumulated Depreciation and Impairment									
As at 1st April 2018		(8.3)	(15.4)	(36.8)	(0.7)	0	0	(61.2)	(0.4)
Depreciation charge		(4.5)	(0.5)	(5.0)	(0.1)	0	0	(10.1)	(1.5)
Depreciation written out to the Revaluation Reserve		3.7	0	0	0	0	0	3.7	1.2
Revaluation Increases/ (decreases) recognised in the Su Provision of Services	rplus/Deficit on the	2.0	0	0	0	0	0	2.0	0
Derecognition – Disposals		0	0.9	0	0	0	0	0.9	0
Other movements in Depreciation and Impairment		0	0	0	0	0	0	0	0
As at 31st March 2019		(7.1)	(15.0)	(41.8)	(8.0)	0	0	(64.7)	(0.7)
Net Book Value:-									
As at 31 st March 2019		199.9	1.8	100.0	8.4	0.9	10.8	321.8	47.8
As at 31st March 2018		185.6	1.8	96.8	8.4	1.1	3.0	296.7	46.5

Contractual Commitments for the acquisition of Property, Plant and Equipment as at 31st March 2019

The significant commitments on capital schemes with a value greater than £0.5m together with the likely year of spend are shown in the table below. Similar commitments for the previous financial year were £27.3m.

Contract	Purpose	Total Commit- ments	2019/20	2020/21
		£m	£m	£m
	Expenditure on Council Assets:			
Education				
New Paignton Primary School	Contribution to site acquisition for new Free School	0.6	0.6	0
<u>Transport</u>				
South Devon Highway	Major investment to provide new road to alleviate congestion and ease traffic flow to and from Torbay.	1.9	1.0	0.9
Western Corridor	Road widening and improvement scheme	1.2	1.0	0.2
Regeneration				
Brixham Breakwater	Major structural repairs following storm damage	1.9	1.9	0
Oxen Cove Landing Jetty	Investment to improve fish landing facilities	1.7	1.5	0.2
Investment Properties	Commitment to purchase properties in Exeter and Chippenham	19.1	19.1	0
	Total Significant Commitments	26.4	25.1	1.3

Revaluations

The Council's assets are regularly revalued, (at least once during a five year period), by the Council's appointed external qualified valuer - see accounting policies. The effective date of revaluation is usually the 1st April of the year of the revaluation. The only class of asset that has significant revaluations is "Other Land and Buildings" which is valued at existing use.

Valued at fair value as at	Other Land and Buildings
	£m
31 March 2019	87.4
31 March 2018	54.9
31 March 2017	23.0
31 March 2016	25.6
31 March 2015	16.0
Total Cost or Valuation of Other Land & Buildings	206.9

14. Heritage Assets

The value of the Council's heritage assets are reported in the balance sheet at an insurance valuation. Where it is not practical to obtain an insurance valuation the asset is measured at historical cost (usually nil). Heritage Assets, by their nature have a long life, so have not been depreciated.

The insurance valuations for heritage assets classified as property are updated every year by an inflationary factor as recommended by the Council's insurers, then revalued every 5 years as part of a rolling programme by an external valuer. The Fine Art Collection and Mayoral Regalia are revalued periodically by external valuers to ensure the adequacy of the valuation. The value of these assets is held on the Council's Asset Register.

The following table shows the reconciliation of the carrying value of Heritage Assets held by the Council.

	Fine Art Collection	Mayoral Regalia	Heritage Property	Total Assets
Valuation	£m	£m	£m	£m
31st March 2017	7.9	0.2	22.5	30.6
Additions	0	0	0.1	0.1
Revaluation increases/(decreases) recognised in the Revaluation Reserve	0.2	0	1.4	1.6
31st March 2018	8.1	0.2	24.0	32.3
Additions	0	0	0.1	0.1
Revaluation increases/(decreases) recognised in the Revaluation Reserve	(0.3)	0	0.5	0.2
31st March 2019	7.8	0.2	24.6	32.6

Fine Arts Collection

Includes exhibits held at Torre Abbey. The valuation was undertaken by external valuers, Bearnes, in 2010 but the exhibits held at Torre Abbey were valued by Bearnes in 2016. The collection includes William Holman Hunt's "The Children's Holiday". There are a large number of exhibits at Torre Abbey that are not included in the valuation due to their low item value. Further details of the exhibits included in this collection and visiting information are available on the council's website.

Mayoral Regalia

Included in this collection are Chains of Office, Badges, Maces and other silver items. The collection was last valued by external valuers, Fattorini, in 2005. Some items were revalued in 2010 and a general uplift to values was applied in 2011.

Heritage Property

Most of these assets are not insured so are held at historic cost, for example the D Day Embarkation Ramps. Of the property assets with an insurance valuation, Torre Abbey is the most significant being valued at £20m. The Council also has properties that although culturally and historically important, are being used for operational purposes. As this purpose is more relevant to users of the financial statements these assets have been classified under the heading 'Property, Plant and Equipment' on the balance sheet. For example these assets include Torquay Town Hall and Electric House which are used as office accommodation. The Council uses an external RICS qualified valuer to provide property reinstatement valuations for insurance purposes.

15. Investment Properties

Properties that are held by the Council primarily for investment returns and capital appreciation. Heading includes investment properties "under construction" of £2.4m.

Gross rent income relating to these properties in 2018/19 was £9m, (£5m 17/18) with operating costs of £0.3m (£0.3m 17/18).

31st March 2018		31 st March 2019
£m		£m
25.0	Opening Balance	115.4
96.4	Purchases in year	36.5
(6.0)	Movements in value in year	(3.2)
115.4	Total	148.7

16. Financial Instruments

The following categories of financial instrument are carried in the Balance Sheet:

31 st Ma	rch 2018		31 st Mar	ch 2019
Non Current	Current		Non Current	Current
£m	£m		£m	£m
		Investments		
0.1	42.5	Loans and receivables (at amortised cost)	0	40.5
4.9	0	Available-for-sale financial assets (not applicable from April 2018)	-	-
0	11.3	Financial assets at fair value through profit and loss	4.9	11.4
5.0	53.8	Total investments	4.9	51.9
		Cash & Cash Equivalents		
0	0.1	Cash in hand and Bank (net)	0	0.5
0	6.3	Loans and receivables (at amortised cost)	0	1.7
0	6.4	Total Cash & Cash Equivalents	0	2.1
		Debtors		
12.0	22.3	Financial assets carried (at amortised cost)	11.8	19.1
12.0	22.3	Total Debtors	11.8	19.1
		Borrowings/Liabilities		
(269.8)	(5.6)	Financial liabilities (at amortised cost)	(302.2)	(4.0)
(269.8)	(5.6)	Total borrowings	(302.2)	(4.0)
		Other Long Term Liabilities		
(18.2)	(0.7)	PFI liability (at amortised cost)	(17.5)	(0.7)
(18.2)	(0.7)	Total other long term liabilities	(17.5)	(0.7)
		Creditors		
(2.2)	(20.4)	Financial liabilities (at amortised cost)	(1.8)	(18.2)
(2.2)	(20.4)	Total Creditors	(1.8)	(18.2)
(273.2)	55.8	Total All Financial Instruments	(304.8)	50.2

During the year the Council has reclassified its holding in the CCLA property fund in accordance with IFRS9 as Fair Value through Profit and Loss. The Council has not pledged any financial assets as collateral for liabilities or contingent liabilities or has any loans payable including interest due in default. The main measurement bases used by the Council in preparing the treatment of Financial Instruments within its financial statement are as follows:

Financial Instrument	Basis of measurement	Note
Investments – fixed rate	Carrying value adjusted for interest owed at year end	Investments have both fixed term and fixed interest rates
Investments – Money Market Funds	Increase in carrying value recognised in Income & Expenditure Account	Interest rate determinable on 1 st April.

Financial Instrument	Basis of measurement	Note
Investments – Enhanced Money Market Fund	Treated as a Financial Instrument at Fair Value through Profit and Loss as the fund is part of a portfolio of identified financial instruments that are managed together and for which there is evidence of a recent actual pattern of short-term profit taking.	Carrying value of the fund at 31st March is the fair value of the Fund.
Investments – CCLA Property Fund	Treated as a Financial Instrument at Fair Value through Profit and Loss.	Carrying value of the fund at 31st March is the fair value of the Fund. Dividends due in year are recognised in CIES. In addition changes to the fair value of the fund are accounted for in the Income and Expenditure Account with a statutory override reversing the impact of these movements in the MIRS.
Investments – Other	Held at carrying value on basis of materiality	
Contractual Debt/payables	Held at invoiced or billed amount less an estimate of impairment for the uncollectability of that debt.	Excludes non contractual debt such as Council tax and NNDR
PWLB and fixed rate Market Debt	Carrying value adjusted for interest due at year end	Borrowing is both fixed term and fixed interest rates
LOBO Debt	Balance measured using the effective interest rate within the contract for the maximum life of the deal	Rate calculated over full term assuming the options within the contract are not exercised.
Financial Instruments under adverse economic conditions	All financial instruments assessed for impairment from economic conditions	As appropriate the impairment for contractual debt will be reviewed. The Council does not hold any investments which it has assessed to be subject to any impairment.
Council Subsidiary Companies	Held at initial investment (i.e. value of shares)	

The Council in compiling its accounts assessed all its financial instruments and there were a number that were not considered material to make adjustment to the carrying value of the asset or liability.

The Council under IFRS9 has designated its holding in one of its subsidiaries, Torbay Development Agency as an "investment in an equity instrument designated at fair value through other comprehensive income". Where the purpose of the subsidiary is primarily to provide services on behalf of the council including strategic economic development purposes, the initial

Torbay Council

2018/19 Statement of Accounts for the year ended 31st March 2019 – Notes to the Core Financial Statements

and subsequent recognition of the Council's investment in its subsidiaries is at the nominal value of the shares held. Where a subsidiary company has its own subsidiary companies the investment will continue to be at the nominal value of the shares held.

Income, Expense, Gains and Losses

		2017/18				2018/19			
	Financial Liabilities	Financia	l Assets			Financial Liabilities	Financ	ial Assets	
	Liabilities measured at amortised cost	Loans and receivables	Assets at Fair Value through Profit and Loss	Available For Sale Assets	Total	Liabilities measured at amortised cost	Loans and receivables	Assets at Fair Value through Profit and Loss	Total
	£m	£m	£m	£m	£m	£m	£m	£m	£m
Interest expense	4.9	-	-	-	4.9	6.2	-	-	6.2
Reductions in fair value re interest due	3.0	-	-	-	3.0	3.3	-	-	3.3
Total expense in Surplus or Deficit on the Provision of Services	7.9	-	-	-	7.9	9.5	-	-	9.5
Interest income	-	(0.1)	0	0	(0.1)	-	(0.3)	(0.2)	(0.5)
Increases in fair value	-	(0.1)	(0.1)	(0.2)	(0.4)	-	(0.1)	(0.2)	(0.3)
Total income in Surplus or Deficit on the Provision of Services	-	(0.2)	(0.1)	(0.2)	(0.5)	-	(0.4)	(0.4)	(8.0)
Net gain/(loss) for the year	7.9	(0.2)	(0.1)	(0.2)	7.4	9.5	(0.4)	(0.4)	8.7

Fair Values of Assets and Liabilities

Financial liabilities and financial assets represented by loans and receivables and long-term debtors and creditors are carried in the balance sheet at amortised cost. Their fair value can be assessed by calculating the present value of the cash flows that will take place over the remaining term of the instruments. For financial assets that are short term, "cash accounts" or are held at their carrying value as at 31st March the carrying amount is a reasonable approximation of fair value. The fair value of debtors and creditors is taken to be the invoiced or billed amount

For PWLB debt, with a carrying value of £296.1m (£265.3m 17/18), the fair value of £346.4m (£309.2m 17/18) has been assessed by using PWLB discount rates (certainty rate) for new loans as at 31st March 2019, and then matched, as appropriate, to the duration on an existing maturity. No early repayment or impairment is recognised. For non PWLB loans, with a carrying value of £10.1m (£10.1m 17/18), the fair value of £17.5m (£17.2m 17/18) has been assessed by using discount rates of similar length and structure with a comparable lender as at 31st March 2019. For both fair values, under the requirements of IFRS13, these values are based on Level Two inputs, i.e. inputs other than quoted prices that are observable.

The fair value of the liabilities (borrowing) is higher than the carrying amount because the Council's portfolio of loans includes a number of fixed rates where the interest rate payable is higher than the rates available for similar loans at the balance sheet date for the term remaining. The commitment to pay interest above current market rates increases the amount the Council would have to pay if the lender requested or agreed to early repayment of the loans.

It should be noted that the PWLB also provided a fair value of the Council's PWLB debt as at 31st March 2019 of £413.0m (£369.5m 17/18). This is higher than the fair value PWLB amount of £346.4m (£309.2m 17/18) as the PWLB has used their "premature redemption rate of interest" to calculate fair value. This rate is a more punitive rate than current rates that only applies if a Council repays debt early.

The Council has a liability for the remaining 8.5 years on its 25 year School PFI contract for the construction element. The fair value of the liability as at 31/3/19 of £7.6m (£8.1m 17/18) has been assessed using Level Two inputs using a PWLB annuity discount rate, i.e. an input other than quoted prices that are observable.

The Council has a liability for the remaining 20.5 years on its 25 year Energy from Waste PFI contract for the construction element. The fair value of the liability as at 31/3/19 of £25.1m (£25.3m 17/18) has been assessed using Level Two inputs using a PWLB annuity discount rate, i.e. an input other than quoted prices that are observable.

17. Nature and Extent of Risks Arising from Financial Instruments

The Council's activities expose it to a variety of financial risks:

- credit risk the possibility that other parties might fail to pay amounts due to the Council
- liquidity risk the possibility that the Council might not have funds available to meet its commitments to make payments
- market risk the possibility that financial loss might arise for the Council as a result of changes in such measures as interest rates and stock movements

The Council's overall risk management programme (as outlined in its Treasury Management Strategy) focuses on the unpredictability of financial markets and seeks to minimise potential adverse effects on the resources available to fund services. Risk management is carried out by the Council's treasury team, under policies and practices approved by full Council in March

2010 and updated in February 2019. The Council provides written principles for overall risk management, as well as written policies covering specific areas, such as interest rate risk, credit risk and the investment of surplus cash. The Council's treasury team also, as required, make in year adjustments in the event of changing circumstances such as economic pressures impacting on rates or changes to investment counterparty lists.

Credit and Counterparty Risk

Credit risk arises from deposits with banks and financial institutions, as well as credit exposure to the Council's customers. Deposits are not made with banks and financial institutions unless they have a sufficiently high credit rating, as designated by independent credit rating agencies, or other strong measure of security such as a central government guarantee with a minimum sovereign rating of "AAA"/"AA+". The system of counterparty selection includes a sophisticated modelling approach which combines credit ratings, credit watches, credit outlooks and credit default swaps (CDS) spreads in a weighted scoring system for which the end product is a series of colour code bands which indicate the value and durational limits for each counterparty.

Asset Type	Credit Risk Management	Estimation of Impairment Loss
Loans to other authorities	Guaranteed by statute	No allowance required
Banks and financial institutions	Deposits are restricted in line with Council's approved Treasury Strategy.	No historic or forecast losses.
Loans (see note 19)	All loans subject to internal risk appraisal, where appropriate guarantees and/or security is obtained in	No historic or forecast losses One loan to subsidiary
	event of default.	One loan to public sector body
Other Debtors	Debtors are not subject to internal credit ratings and have been grouped for the purposes of calculating expected losses	Expected credit losses (impairment) estimated based on age and type of debt.

The following analysis summarises the Council's potential maximum exposure to credit risk, based on experience of default and uncollectability, adjusted to reflect current market conditions.

2018/19	Value as at 31st March 2019	Fitch rating A	Fitch rating AA	Fitch rating AAA	Historical experience of default	Historical experience adjusted for market conditions as at 31 st March 2019	Estimated maximum exposure to default and uncollectability at 31st March 2019
	£m				%	%	£m
Deposits with banks and other financial institutions	28.1	15.4	0.3	12.4	0	0	0
Deposits held in Enhanced Money Market Fund	11.4	0	0	11.4	0	0	0
Deposits held with other public sector bodies	14.0	n/a a	s public s	ector	0	0	0
Units purchased in CCLA Property Fund	4.9	0	0	4.9	0	0	0
Trade and other Receivables, excluding loans (Sundry, Beach Huts & Harbour Debt)	4.0	No	ot applicat	ole	1	0	0.2

The Council does not generally allow credit to customers. Within the Council's sundry debt total of £4.0m (£3.3m 17/18), £0.5m (£0.4m 17/18) is over three months due for payment. The past due amount can be analysed by age as follows:

31st March 2018		31 st March 2019
£m		£m
2.9	Less than 3 months	3.5
0.1	Three months to one year	0.3
0.3	More than one year	0.2
3.3	Total	4.0

At year end the level of impairment for all Council debt is assessed and reflected in the value of the impairment disclosed in the debtors note.

Liquidity Risk

As the Council has ready access to borrowings from the Public Works Loans Board and short term funding facilities with its Bankers, there is no significant risk that it will be unable to raise finance to meet its commitments under financial instruments. Instead there is a risk that the Council will be bound to replenish a proportion of its borrowings at a time of unfavourable interest rates. The Council's treasury team aim to ensure that the Council's borrowing portfolio is spread over a range of maturities by a combination of careful planning of new loans taken out and, where it is economic to do so, rescheduling debt.

The maturity analysis of fixed rate borrowing at fair value is as follows:

31st March 2018		31 st March 2018
£m		£m
5.6	Less than one year	4.0
0.6	Between one and two years	3.6
9.9	Between two and five years	13.9
17.8	Between five and ten years	24.4
54.9	Between ten and twenty years	58.9
29.5	Between twenty and thirty years	50.4
157.1	Above thirty years	151.0
275.4	Total	306.2

The Council monitors and manages its cash flow on a daily basis to ensure it has, at all times, short term liquidity to meet payables and other liabilities.

Market Risk

There are three market related risks the Council is aware of: Interest Rate Risk, Price Risk and Foreign Exchange Risk. Further detail of each risk is outlined below:

Interest Rate Risk

The Council is exposed to risk in terms of its exposure to interest rate movements on its borrowing and investments. Movements in interest rates have a complex impact on the Council. For example a rise in interest rates would have the following effects:

- borrowings at variable rates the interest expenses charged to the Comprehensive
 Income and Expenditure will rise
- borrowings at fixed rates the fair value of the liabilities borrowings will rise
- investments at variable rates the interest income credited to the Comprehensive
 Income and Expenditure will rise
- investments at fixed rates the fair value of the assets will fall

Where the Council has borrowed on a fixed rate basis there will be no variation between the carrying value and fair value, so nominal gains and losses on fixed rate borrowings would not impact on the Income and Expenditure account or Movement in Reserves Statement (MIRS). However any changes in interest payable and receivable on variable rate borrowings and investments will be posted to the Income and Expenditure and effect the General Fund Balance.

The Council has a number of strategies for managing interest rate risk. Its policy is to limit its exposure to variable rate loans. As at 31st March 2019 the Council didn't have any PWLB borrowing at variable interest rates however the Council does have £5m in a market loans (LOBO) where in future years the rates could vary.

The Council's treasury management team has an active strategy for assessing interest rate exposure that supports the setting of the annual budget and which is used to proactively manage the Council's investments and borrowings during a year.

If on the 31st March 2019 the interest rates are 1% higher than the actual interest rates the financial impact would be:

2018/19 Statement of Accounts for the year ended 31st March 2019 – Notes to the Core Financial Statements

a) Borrowing:

The Council had no variable rate borrowing as at 31st March 2019 so there would be no impact.

b) Investments:

It is reasonable to assume that the Council's investments in "cash" accounts, money market funds and the fund manager should increase by the change in interest rates. If the Council's investment in these instruments were maintained at the level as at 31st March 2018 for a full financial year, this would generate an additional £0.6m over a year if rates increase by 1%. It should be noted that if the interest rate increase was forecast it is likely the profile of fixed rate deposits would have been invested on that basis.

The impact of a 1% fall in interest rates would be as above but with the movements being reversed.

Price Risk

The Council does not generally invest in equity shares. The Council does have an equity interest in a number of companies as part of service delivery. Of these, only the Council's minority shareholding in TOR2 could lead to a realised share of profits. The Council's holding in the CCLA property fund will vary in price depending on the Fund's performance.

Foreign Exchange Risk

The Council has no financial assets or liabilities denominated in foreign currencies (except for an occasional non sterling creditor payment) and thus have no exposure to loss arising from movements in exchange rates.

18. Investments

Long Term Investments

Long term investments comprise any cash investments the Council has made with a maturity in excess of one year primarily an investment in a Property Fund managed by the CCLA.

2017/	18		2018/	19
Cash Investments	Other Investmen	nt .	Cash Investment	Other Investment
£m	£m		£m	£m
12.0	3.0	Balance at start of year:	0	5.0
(12.0)	2.0	Change in Investment in year	0	(0.1)
0	5.0	Fair Value as at 31 st March	0	4.9

Short Term Investments

Temporary investments are short term investments with a maturity less than one year that are held for investment purposes not short term cash flow liquidity.

Total Invested		Total Invested
31st March 2018		31st March 2019
£ m		£m
	Short Term Investments (less than 1 year)	
22.0	Deposits: fixed term & structured	28.0
20.3	Notice\Call Accounts	12.4
11.0	Enhanced Money Market Fund *	11.0
53.3	Total Short Term Investments	51.4
53.8	Fair Value as at 31st March - including interest due	51.9

Note * - The Council has designated its holding with an Enhanced Money Market Fund at Fair Value through Profit and Loss as, in substance, the Council's holding is part of a portfolio of identified financial instruments that are managed together and there is evidence of short term profit making.

19. Debtors

Debtors represent monies owed to the Council and include deposits and payments in advance.

Long Term Debtors (due over one year)

31 March 2018		31 March 2019
£m		£m
7.6	Loans	7.6
1.6	Social Services - Client Debt	1.2
(0.1)	Impairment re Client Debt	(0.1)
2.9	Asset Related (capital accounting)	3.0
12.0	Total	11.7

Current Debtors (Due within one year including payments in advance)

31st March 2018		31 st March 2019
£m		£m
4.3	Central government bodies (WGA)	5.0
3.4	Other local authorities and public bodies	5.0
0.2	NHS bodies	0.4
6.1	Council Tax (inc. liability orders)	6.0
0.9	NNDR (inc liability orders)	1.3
4.2	Housing Benefit Overpayments	4.2
7.5	TOR2 – payment in advance	0

31st March 2018		31 st March 2019
7.8	Other entities and individuals	9.8
34.4	Sub Total	31.7
(9.6)	Impairment (uncollectibility of debt)	(10.3)
24.8	Total	21.4

Loans

The Council has provided the following loan or loan facility to the following organisations. These loans are included in the Council's long and short term debtor balances on (and notes to) the balance sheet as at 31st March 2019.

Value of loan -31st March 2018	Organisation	Value of loan -31 st March 2019	Due within one year	Due in excess of one year
		£m	£m	£m
1.5	Torbay Economic Development Company	1.4	0.1	1.3
0.9	Torbay Coast & Countryside Trust	0	0	0
1.2	Care Home Provider	1.1	0.1	1.0
3.9	South Devon College	3.7	0.2	3.5
0.5	Parkwood Leisure	1.7	0	1.7
8.0		7.9	0.4	7.5

20. Cash and Cash Equivalents

The balance of Cash and Cash Equivalents, including use of bank overdrafts, is made up of the following elements:

31 March 2018		31 March 2019
£m		£m
0.2	Bank current accounts	0.4
6.2	Short-term deposits with Money Market Funds and Liquidity Accounts	1.7
6.4	Total Cash and Cash Equivalents	2.1
7.3	Current Assets	2.6
(0.9)	Current Liabilities	(0.5)

31 March 2018		31 March 2019
6.4	Total Cash and Cash Equivalents	2.1

21. Creditors

Represents monies owed by the Council

Long Term Creditors (due over one year)

31 March 2018		31 March 2019
£m		£m
2.4	Section 106 agreements	2.7
0.7	Salix Finance	0.4
1.4	PFI Sinking Fund - Contractor	1.3
0.1	Other	0.1
4.6	Total	4.5

Current Creditors (due within one year including revenue receipts in advance)

31 March 2018		31 March 2019
£m		£m
4.3	Central government bodies (WGA)	3.2
3.5	Other local authorities and public bodies	2.8
0.8	NHS bodies	1.2
19.0	Other entities and individuals	18.8
27.6	Total	26.0

22. Provisions

Represents monies potentially owed by the Council but the timing and value of the payment is uncertain.

	Insurance	NNDR Appeals *	Total
	£m	£m	£m
Balance at 31 March 2018	0.3	1.8	2.1
Provisions made in year	0.1	2.2	2.3
Provisions reversed in year	0	0	0
Amounts used in year	(0.2)	0	(0.2)
Balance at 31 March 2019	0.2	4.0	4.2
Short term	0.1	4.0	4.1

Long term	0.1	0	0.1
Balance at 31 March 2019	0.2	4.0	4.2

^{*}An analysis of NNDR movements in year not separately identifiable as appeals are reflected within a premises' overall NNDR liability in Collection Fund

Name of Provision	Description of Provision
Insurance	Reflects a reliable estimate of Council liability on all known claims outstanding as at 31st March, which have yet to be settled. The timing of spend will be up to three years depending on claim type.
NNDR Appeals	Reflects the Council's 49% share of the estimated value of outstanding NNDR appeals submitted to the Valuation Office by 31st March.

23. Borrowing

This heading reflects the borrowing undertaken by the Council to fund its approved capital programme. Any costs of borrowing are reflected in the Comprehensive Income and Expenditure Statement for interest charges and the Minimum Revenue Provision for the repayment of debt. Any "unsupported" borrowing undertaken using the Prudential Code will have to be funded from within Council resources, savings or additional income.

31st March 2018 Principal	Borrowing Repayable	31 st March 2019 Principal
Fillicipal	Borrowing Repayable	
£m		£m
-	Amounts falling due within one year	
2.6	Public Works Loans Board loans	0.7
-	Amounts falling due in excess of one year	
10.0	Money Market loans	10.0
259.8	Public Works Loans Board loans	292.2
272.4	Total	302.9
275.4	Carrying Amount as at 31st March - including interest due	306.2

The table below shows an analysis of the maturity of (all) loans repayable (by principal outstanding):-

Total Principal Outstanding 31st March 2018 Re-stated £ m	Analysis of Loans by Maturity	Average Interest Rate	Total Principal Outstanding 31st March 2019 £ m
2.6	Within 1 year - (short term)	1.64%	0.7
0.6	1 up to 2 years	3.46%	3.6
3.6	2 up to 3 years	3.42%	2.6
2.6	3 up to 4 years	3.69%	3.6
3.6	4 up to 5 years	2.46%	7.6
21.8	5 up to 10 years	3.51%	29.3
26.2	10 up to 15 years	3.16%	27.2

Total Principal Outstanding 31st March 2018 Re-stated £ m	Analysis of Loans by Maturity	Average Interest Rate	Total Principal Outstanding 31st March 2019 £ m
24.7	15 up to 20 years	4.31%	26.6
16.2	20 up to 25 years	3.89%	21.0
170.5	Over 25 years	3.06%	180.7
272.4	Total	3.28%	302.9
275.4	Carrying amount as at 31st March - including interest due.	3.28%	306.2
326.4	Fair value (as IFRS 13 see Note 16 Fair Value of Assets and Liabilities)		363.9

Lenders Option Borrowers Option (LOBO)

The Council has one LOBO loan (Lenders Option Borrowers Option) with Dexia that has, at inception, a constant rate of interest for the length of the loan. On the loan the lender (Dexia) has the option to increase the rate beyond the agreed rates after an initial period and at agreed intervals thereafter. The borrower then has the option to continue at the higher rate or repay the loan incurring no penalty. The loan will continue for the full term at the agreed rate unless the lender exercises the option to increase the rate of interest. The Council's loan with Barclays PLC is no longer classified as a LOBO as Barclays PLC have confirmed that they will not enact their option for the life of the loan.

24. Liabilities

The Council has entered into a contract or agreement that guarantees future payments to a third party.

31 st March 2018		31 st March 2019
£m		£m
	Liabilities due within 1 year	
0.6	PFI Liability - Schools	0.6
0.1	PFI Liability – EFW	0.1
0.9	PFI Liability – EFW – Deferred Income	0.8
0.7	DCC Pre LGR Liability	0.7
2.3	Total due within 1 year	2.2
	Liabilities due over 1 year	
6.3	PFI Liability – Schools	5.7
11.9	PFI Liability – EFW	11.8
17.5	PFI Liability – EFW – Deferred Income	16.7
8.3	DCC Pre LGR Liability	7.6
44.0	Total due over 1 year	41.8
46.3	Total Liabilities	44.0

The Spires and Homelands Schools PFI Scheme

A Project Agreement was signed on 31st March 2000 with Torbay School Services Ltd (TSS) for the provision of serviced facilities at The Spires (formerly Westlands) Secondary and Homelands Primary Schools in Torquay. The period of the contract is 26 years from the actual completion of the redevelopment of The Spires School buildings, which occurred on 24th October 2001 (i.e. expires in 2027). Payments under the contract commenced on 1st April 2001 when Phase 1 of The Spires was completed. The contract specifies minimum standards for the services to be provided by the contractor, with deductions from the fee payable being made if facilities are unavailable or performance is below the minimum standards. The contractor took on the obligation to construct the schools and maintain them in a minimum acceptable condition and to procure and maintain the plant and equipment needed to operate the schools. The buildings and any plant and equipment installed in them at the end of the contract will be transferred to the Council for nil consideration. There were no changes to the contract arrangements during the year.

Schools - PFI Property Plant and Equipment

The assets used to provide services at both schools are recognised on the Council's Balance Sheet. Since the PFI contract started The Spires school became a Foundation School. The Council has retained the liability to the PFI contractor. The Spires School is expected to transfer to academy status at which point the assets will be de-recognised.

School - PFI Payments

The Council makes an agreed payment each year which is increased each year by inflation and can be reduced if the contractor fails to meet availability and performance standards in any year but which is otherwise fixed. In relation to this contract the Council recognises as a liability on its balance sheet the element of this annual payment that relates to the construction and purchase of the two schools. The other elements of the contract, finance costs and service charges are recognised on an annual basis in the Council's Comprehensive Income and Expenditure Statement. Payments remaining to be made under the PFI contract at 31 March 2019 (excluding any estimation of inflation and availability/performance deductions) are as follows:

	Payment for Services *	Reimburse- ment of Capital Expenditure	Interest	Total
	£m	£m	£m	£m
Payable in 2019/20	2.0	0.6	0.3	2.9
Payable within 2 to 5 years	8.1	2.7	0.9	11.7
Payable within 6 to 10 years	7.1	3.0	0.3	10.4
Total	17.2	6.3	1.5	25.0

^{*} Assumption that the total annual payment for all three elements to the contractor will remain constant (ignoring inflation) until 2027/28 when the contract finishes.

Although the payments made to the contractor are described as unitary payments, they have been calculated to compensate the contractor for the fair value of the services they provide, the capital expenditure incurred and interest payable. The liability outstanding to pay to the contractor for capital expenditure incurred is as follows:

2017/18		2018/19
£m		£m
7.4	Balance outstanding at start of year	6.9
(0.5)	Payments during the year	(0.6)
6.9	Balance outstanding at year-end	6.3

Energy from Waste Plant - Private Finance Initiative

Torbay, in partnership with Plymouth and Devon County Councils has entered into a 25 year PFI contract with MVV Umwelt for the construction and operation of an Energy from Waste Plant for the disposal of domestic waste. The Plant became operational in April 2015, the Councils deliver waste to the facility paying a unitary charge linked to waste tonnages. The period of the contract operation is to a fixed contract end date in November 2039

The three Councils appointed MVV Umwelt under a fixed price contract to finance, construct and design the 245,000 tonne capacity facility, maintain it to a minimum acceptable condition over a 24 year term, with an option to extend operations for another 5 years. The Councils have the right to terminate the contract but must compensates MVVU in full for costs incurred and for future profits that would have been generated over the remaining term of the contract. At the end of the contract term buildings, plant and equipment will be transferred back to the Councils for nil consideration should the partnership elect to exercise this option.

The EFW facility is located on Ministry of Defence land at Camel's Head, North Yard in Devonport Dockyard in Plymouth. The contract specifies the activities offered by the facility, the opening hours and the expected minimum standard of service to be provided by the operator. MVV Umwelt is required to receive all the residual waste from the defined area of the local authority partnership for which the councils are obliged to pay a fixed but index linked gate fee based on a guaranteed waste tonnage, with an additional charge for any extra waste delivered by the councils over and above the contractual waste.

EFW - PFI Property Plant and Equipment

Income and expenditure, assets and liabilities are recorded in each of Plymouth City Council, Torbay Council and Devon County Council's Statements of Accounts respectively in the ratio 48:17:35 based on estimated tonnages for 2015/16: The total construction costs were £195.324m ,Torbay Council's initial recognition of its share was £33.3m. The plant was revalued as at 31st March 2019 and its value is carried in its balance sheet together with a corresponding liabilities for both the Council's share of the liability and a deferred income sum to reflect the value of the third party income due to be received by the operator over the life of the contract.

EFW - PFI Payments

The three Councils each make a payment each year to the operator based on actual tonnages where the cost can vary depending on whether the tonnage is within set bands as specified by the contract. The costs are allocated between the three Councils based on agreed Financial Allocation Mechanism which is closely linked to actual tonnages delivered from the three councils compared the forecast tonnages in the business case. In relation to this contract the Council recognises as a liability on its balance sheet its share of the element of the annual payment that relates to the construction and purchase of the facility. The other elements of the contract, finance costs and service charges, are recognised on an annual basis in the Council's Comprehensive Income and Expenditure Statement. Torbay's share of payments remaining to be made under the PFI contract at 31 March 2019 (excluding any estimation of inflation) is as follows:

	Payment for Services *	Reimburse- ment of Capital Expenditure	Interest	Total
	£m	£m	£m	£m
Payable in 2019/20	1.9	0.1	1.1	3.1
Payable within 2 to 5 years	7.9	0.7	4.3	12.9
Payable within 6 to 10 years	11.1	1.5	4.2	16.8
Payable within 11 to 15 years	11.6	3.2	2.7	17.5
Payable within 16 to 20 years	12.8	5.6	0	18.4
Payable within 21 to 25 years	2.0	0.8	(0.4)	2.4
Total	47.3	11.9	11.9	71.1

^{*} Assumption that the total annual payment for all three elements to the contractor will remain constant (ignoring inflation) until 2039 when the contract finishes.

Although the payments made to the contractor are described as unitary payments, they have been calculated to compensate the contractor for the fair value of the services they provide, the capital expenditure incurred and interest payable. The liability outstanding to pay to the contractor for capital expenditure incurred split between Torbay and the third party income deferred income liability is as follows:

2017/18 £m Torbay Share	2017/18 £m Deferred Income		2018/19 £m Torbay Share	2018/19 £m Deferred Income
12.1	19.2	Liability outstanding at start of year	12.0	18.3
(0.1)	(0.9)	Payments during the year	(0.1)	(0.8)
12.0	18.3	Liability outstanding at year- end	11.9	17.5

Local Government Reorganisation 1998

Torbay Council became a unitary Council in 1998 taking over some of the services previously provided by Devon County Council. The Council agreed to fund a tax base share (11.73%) of

any future costs that Devon incurred in relation to discretionary pension enhancements that Devon County Council had agreed to pay to its staff prior to 1998. The payment to Devon County Council in 2017/18 was £0.7m (£0.7m 2017/18). The estimate of the remaining liability of £8.3m (£9.0m 17/18) is based on Devon County's IAS19 disclosures.

2017/18		2018/19
£m		£m
9.6	Liability outstanding at start of year	9.0
0.1	IAS19 Actuarial remeasurements	0
(0.7)	Payments during the year to Devon County	(0.7)
9.0	Liability outstanding at year-end	8.3

25. Usable Reserves

Movements in the Council's usable reserves are detailed in the Movement in Reserves Statement and each reserve is shown in the table below:

31 st March 2018 £m		For in year movements see Note:-	2018/19 movement	31 st March 2019 £m
4.6	General Fund Reserve	9	0	4.6
25.1	Earmarked Reserves	10	3.2	28.3
2.8	Usable Capital Receipts Reserve	9	(2.0)	0.8
9.1	Capital Grants & Contributions Unapplied	9	(0.4)	8.7
41.6	Total Usable Reserves		0.8	42.4

26. Unusable Reserves

Movements in the Council's unusable reserves are detailed in the Movement in Reserves Statement and each reserve is shown in the table below. A full description of each reserve is available in the glossary:

31 st March 2018		For in year movements see Note:-	2017/18 movement	31 st March 2019
£m			£m	£m
71.7	Revaluation Reserve	26.1	14.9	86.6
85.1	Capital Adjustment Account	9	0.8	85.9
(0.2)	Financial Instruments Reserve		0.1	(0.1)
(194.9)	Pensions Reserve (Funded and Unfunded)	9	8.0	(186.9)
1.5	Collection Fund Adjustment Account	9	(0.5)	1.0
(1.3)	Accumulating Compensated Absences Adjustment Account	9	0.2	(1.1)
(38.1)	Total Unusable Reserves		23.5	(14.6)

26.1 Revaluation Reserve

2017/18			2018	/19
£m			£m	1
61.9	Balance at 1 April	Note		71.7
13.3	Revaluation of assets		20.2	
13.3	Surplus or deficit on revaluation of non- current assets not posted to the Surplus or Deficit on the Provision of Services		(4.1)	
(1.0)	Difference between fair value depreciation and historical cost depreciation		(1.2)	
(2.5)	Accumulated gains on assets sold or scrapped		0	
(3.5)	Amount written off to the Capital Adjustment Account	9	(1.2)	14.9
71.7	Balance at 31 March			86.6

27. Pooled Budgets

Joint Equipment Store

Under section 75 of the NHS Act 2006, the Council has a pooled budget arrangement with NHS South Devon and Torbay Clinical Commissioning Group (CCG) for the joint provision of an equipment store for the purchase and distribution of items to meet the social care and health needs of people living in the Torbay area. The pooled budget is hosted by the Council as the lead body on behalf of the two partners to the agreement. The Council and the CCG have an agreement in place for funding these with each contributing funds to the agreed budget equal to a 50% split. However, any overspend on the agreed budget is split equally between the two partners and Torbay and South Devon Foundation Trust (ICO). The total expenditure on the pooled budget for 2018/19 was £1.4m (£1.2m 17/18), of which £0.6m (£0.6m 17/18) was borne by the Council.

Better Care Fund

Under section 75 of the NHS Act 2006, the Council has a pooled budget arrangement with NHS South Devon and Torbay Clinical Commissioning Group (CCG) for the revenue elements of the Better Care Fund for the integrated supply of social care and health needs of people living in the Torbay area. The Council and the CCG have an agreement in place. The agreement is that 100% of the contributions are funded by the CCG with a 50/50 risk share of any under/overspends in the year. The pooled budget is hosted by the CCG as the lead body on behalf of the two partners to the agreement. The total expenditure on the pooled budget for 2018/19 was £10.7m (£10.5m 17/18), of which £3.0m (£3.0m 17/18) was paid to the Council to commission adult social care services and £7.7m (£7.5m 17/18) was used by the CCG to commission health related services.

Improved Better Care Fund

The Council received £6.1m of Improved Better Care Fund in 2018/19 (£4.4m 17/18) which is reported as part of the Better Care Fund, but is managed by the Council separate from the pooled budget.

28. Members' Allowances

Under the Council's Members Allowances scheme £487,000 (£443,000 2017/18) were paid to members of the Council during the year. In addition £4,000 of approved expenses was paid (£3,000 2017/18). The current Allowances' scheme can be found on the Council's website.

29. Officers' Remuneration

The remuneration paid to the Council's senior employees is as follows:

		Salary	Expenses	Compensation for Loss of Office	Pension Contribution at "common rate"	Total
		£000's	£000's	£000's	£000's	£000's
Steve Parrock – Chief	2018/19	110	0	0	16	126
Executive (4 days per week)	2017/18	107	0	0	16	123
Director of Adult Services & Housing	2018/19	119	0	0	18	137
	2017/18	117	1	0	18	136
Director of Children's Services to July 2018	2018/19	42	0	0	5	47
Director of Children's Services (from July 2018 - see note)	2018/19	-	-	-	-	-
Director of Children's Services	2017/18	115	0	0	17	132
Interim Director of	2018/19	25	0	0	4	29
Place (from January 2019)	2017/18	-	-	-	-	
Assistant Director –	2018/19	-	-	-	-	-
Community and Customer Services – (to December 2017)	2017/18	51	0	0	8	59
Head of Finance (s151	2018/19	116	0	0	17	133
officer)	2017/18	67	0	0	10	77
Director of Public	2018/19	111	0	0	16	127
Health	2017/18	101	0	0	15	116
Director of Corporate	2018/19	111	0	0	16	127
Services & Monitoring Officer	2017/18	96	0	0	14	110

Note: The Director of Children's Services is an employee of Plymouth City Council and Torbay Council contributed 50% to the cost of this post (£106,000), which includes salary and other costs incurred by Plymouth City Council.

The number of employees, including the senior officers disclosed above, receiving more than £50,000 remuneration, excluding employer's pension contributions, while employed by Torbay Council is set out in the table below in bands of £5,000. Remuneration for these purposes includes all sums paid or receivable by an employee and sums due by way of and the money value of any other benefits received other than in cash. School employees are reducing linked to conversion to Academy status. Employees had a pay award in 2018/19 which would impact

on the lower band as the banding has not been inflated.

Number o	of Employees	by Employer	Remuneration Band	Number of	Employees	by Employer
	2017/18			2018/19		
Council	Schools -	Schools -		Council	Schools -	Schools -
	Council	Governing Body			Council	Governing Body
10	1	4	£50,000 to £54,999	18	3	5
7	2	3	£55,000 to £59,999	10	1	1
3	4	4	£60,000 to £64,999	1	3	4
4	2	2	£65,000 to £69,999	1	1	2
2	0	1	£70,000 to £74,999	2	1	0
1	0	0	£75,000 to £79,999	0	0	1
1	0	0	£80,000 to £84,999	4	0	0
0	1	1	£85,000 to £89,999	0	1	1
0	0	0	£90,000 to £94,999	0	0	0
1	0	0	£95,000 to £99,999	1	0	0
1	0	0	£100,000 to £104,999	0	0	0
1	0	1	£105,000 to £109,999	1	0	0
0	0	0	£110,000 to £114,999	2	0	1
2	0	0	£115,000 to £119,999	2	0	0
0	0	0	£135,000 to £139,999	0	0	0
33	10	16	Total	42	10	15

30. External Audit Costs

The Council will incur the following costs in relation to the audit of the Statement of Accounts, certification of grant claims and statutory inspections and to non-audit services provided by the Council's appointed external auditors who are Grant Thornton.

2017/18 £000		2018/19 £000
102	Fees payable to Grant Thornton with regard to external audit services carried out by the appointed auditor for the year	79
14	Fees payable to Grant Thornton for the certification of grant claims and returns for the year	21
116	Total	100

31. Dedicated Schools Grant (DSG)

The council's expenditure on schools is funded primarily by grant monies provided by the Education and Skills Funding Agency, the Dedicated Schools Grant (DSG). DSG is ring fenced and can only be applied to meet expenditure properly included in the Schools' budget, as defined in the School Finance and Early Years (England) Regulations 2017. The Schools' Budget includes elements for a range of educational services provided on a Council wide basis and for the individual Schools' Budget, which is divided into a budget share for each maintained school.

Details of the deployment of DSG receivable for 2018/19 are as follows:

Schools Budget Funded by Dedicated Schools Grant 2018/19						
	Central Expenditure	Individual Schools Budget	Total			
	£m	£m	£m			
Final DSG for year before Academy Recoupment			100.2			
Less Academy figure and direct funding of Higher Needs recouped			(62.9)			
Total DSG after Academy Recoupment *			37.3			
Brought Forward from 2017/18 – surplus/(deficit)			(1.0)			
Agreed initial budgeted distribution in year	20.0	16.3	36.3			
In year Adjustments	0.1	0	0.1			
Final budgeted distribution for year	20.1	16.3	36.4			
Less: Actual Central Expenditure	(22.8)	0	(22.8)			
Less: Actual ISB deployed to schools	0	(16.3)	(16.3)			
Carry forward – surplus/(deficit)	(2.7)	0	(2.7)			

^{*} Value of DSG reflected in Council's Comprehensive Income and Expenditure Statement

The Dedicated Schools Grant (DSG) has been under financial pressure as a result of an increasing level of referrals from schools for higher needs support for children. This resulted in a 2018/19 in year over spend of £2.2m on the higher needs block, offset by additional funding.

The Council does not receive any funding for schools therefore the over spend will remain in the DSG to be funded in future years and is not a cost that the Council will fund. The cumulative deficit balance on the Dedicated Schools Grant reserve is now £2.7m.

32. Grant Income

The Council credited the following grants and contributions to the Comprehensive Income and Expenditure Statement.

2017/18 £m		2018/19 £m
	Credited to Taxation and Non Specific Grant Income, Finance & Investment	
14.2	Revenue Support Grant	0
0.2	Other General Grants	0.7
2.3	New Homes Bonus Grant	1.5
20.6	NNDR Top Up, S31 and transitional relief	13.3
7.2	Capital Grants & Contributions	7.7
44.5	Sub Total	23.2
	Credited to Cost of Services	
36.4	Dedicated Schools Grant (Dept of Education)	37.3
61.8	Benefit Subsidy & Admin Grant (DWP)	58.3
1.8	Pupil Premium	1.9
1.5	Post 16 Funding (Learning & Skills Council)	1.5
9.6	Public Health Grant	9.3
4.4	Improved Better Care Fund	6.1
-	Land Release Fund	3.2
6.8	Other Central Government Grants – Revenue	8.1
5.1	Other Central Government Grants – Refcus *	3.0
127.4	Sub Total	128.7
171.9	Total	151.9

In addition, the Council has received a number of grants and contributions that have yet to be recognised as income as they have conditions are attached to them that will require the monies or property to be returned if these conditions are not met.

Note * Refcus Grants are Capital Grants that are used to fund "Revenue Expenditure Funded Under Statute" where the Council has to charge to revenue, capital expenditure where no asset is created, such as spend in relation to Foundation or Academy schools where the Council does not recognise the asset on its balance sheet.

33. Related Parties

The Council is required to disclose material transactions with related parties – bodies or individuals that have the potential to control or influence the Council or to be controlled or influenced by the Council. Disclosure of these transactions allows readers to assess the extent to which the council might have been constrained in its ability to operate independently or might have secured the ability to limit another party's ability to bargain freely with the Council. Any balances due to/from these related parties at the end of a financial year are included within the Council's total debtor and creditor figures.

Torbay Council

2018/19 Statement of Accounts for the year ended 31st March 2019 – Notes to the Core Financial Statements

Interest in Companies

The Council maintains involvement with a number of subsidiary and associated companies.

The Council has provided pension guarantees to the Torbay Economic Development Company, and CSW Group Ltd (formally Careers South West).

All the companies within the group have a reporting period end date of the 31st March, with exception of TOR2 which has a 30 June date to align with other Kier May Gurney companies. (Kier May Gurney own 80.01% of TOR2).

The Torbay Economic Development Company Ltd (TEDC Ltd) is a private limited company by shares; however the intention is that any surplus is reinvested into the service. TOR2 is also a private limited company where the Council is due a share of any profits.

TEDC limited has three 100% owned subsidiaries, Complete Facilities Management Services Limited, KAH Holdings Limited and Business Centres South West Limited. Only Complete Facilities Management Services traded in 2018/19.

The Council's interest in TOR2 Ltd is less than the accounting presumption that a 20% holding in a company is necessary for significant influence. The Council has considered its relationship with this company and concluded that it does have significant influence over it due to the dependence it has on the Council. Therefore the company has been treated as associate.

As at the 31st March 2019 the net balances outstanding between members of the group were:-

- Torbay Council and TOR2 Ltd, a net £0.2m owed by the Council.
- Torbay Council and the Torbay Economic Development Company, a net £0.2m owed by Torbay Council and £0.1m has been paid in advance and £1.4m loan provided to the Torbay Economic Development Company.
- Torbay Council and the Complete Facilities Management Solutions Company, a net nil in 2018/19 (£0.1m 17/18) owed by Torbay Council.

Torbay Public Services Trust (09943577), was dissolved during 2018/19

Company Name and Reg'n No	Type of Company	Commenced Trading	Principal Activities during the year	Assessed Relationship	Shareholding /Control and Company Directors as at 31/3/19
Torbay Economic Development Company Ltd 07604855 Trading as Torbay Development Agency (TDA)	Private Limited Company	14 th April 2011	To bring about Regeneration in Torbay In 18/19 Council paid £1.2m (£1.3m 17/18) grant In addition in 2016/17 the Council has provided a loan to the company. Balance outstanding at year end of £1.4m TEDC purchased C & A Consultancy (Torbay) Limited (02773632) in April 2019	Subsidiary	Shareholding /Control: 100% Members of Torbay Council that are Directors of this Company are as follows:- Cllr Derek Mills Cllr Christine Carter Cllr Alan Tyerman Steve Parrock (Officer Torbay Council & Chief Executive TDA) A full list of directors is available on the TEDC website.
Complete Facilities Management Strvices Limited 0 0 10608599 178	Private Limited Company – 100% owned by Torbay Economic Development Company Ltd	1 April 2017	To provide cleaning services to the Council, TDA and other clients In 18/19 Council funded a £0.2m (£0.2m 17/18) payment	Subsidiary	Shareholding /Control: 100% (via Torbay Economic Development Company Ltd) Members of Torbay Council that are Directors of this Company are as follows:- Steve Parrock (Officer Torbay Council & Chief Executive TDA)
KAH Holdings Limited 11088019	Private Limited Company – 100% owned by Torbay Economic Development Company Ltd	Not trading in 2018/19	To manage property owned by Torbay Economic Development Company Ltd	Subsidiary	Shareholding /Control: 100% (via Torbay Economic Development Company Ltd) Members of Torbay Council that are Directors of this Company are as follows:- Steve Parrock (Officer Torbay Council & Chief Executive TDA)
Business Centres South West Limited	Private Limited Company – 100% owned by Torbay Economic	Not trading in 2018/19	To manage innovation centres across the South West of England	Subsidiary	Shareholding /Control: 100% (via Torbay Economic Development Company Ltd) Members of Torbay Council that are Directors of

10829733	Development Company Ltd				this Company are as follows:- Steve Parrock (Officer Torbay Council & Chief Executive TDA)
Oldway Mansion Management Company Ltd 08219420	Company limited by share	20 th September 2012	To manage the Oldway Estate on behalf of Torbay Council and tenants In 18/19 Council funded a £0.04m (£0.1m 17/18) payment	Subsidiary	Shareholding /Control: 100% Directors: K Mowat (Officer Torbay Council) N Coish (Officer Torbay Council) M Irving (Officer Torbay Council)
TOR2 Ltd 07204696 Page 179	Company limited by share	19 th July 2010	Waste and recycling collections; maintenance of highways, grounds, parks, car parks, buildings and the Council's vehicle fleet; street and beach cleansing; and out of hours call centre support in the Torbay area Council has 10 year contract with TOR2 for a number of services. For 2018/19 annual cyclical works were approx £10.7 (£10.7m 17/18) and ordered works approx £1.8m (£2.0m 17/18)	Associate	Shareholding /Control: 19.99% Members of Torbay Council that are Directors of this Company are as follows:- Cllr Neil Bent
CSW Group Ltd (formally Careers South West Ltd) 3029947	Local Authority Controlled Company Limited by Guarantee and not having a share capital	1 st April 2008 formerly Connexions Cornwall & Devon Ltd	To develop, co-ordinate, operate and ensure provision of support services for young people and provide careers advice, information and guidance to people of all ages. In 18/19 Council funded a £0.4m (£0.3m 17/18) payment	Associate	Shareholding /Control: 25% A list of directors is available on the CSW group website.
Torbay Housing	Company limited by	Not trading in	To support the implementation of the Council's Housing Strategy		Shareholding /Control: 100%

Company Limited 10960992	share	2018/19		Directors: A-M Bond (Officer Torbay Council) M Phillips (Officer Torbay Council) Caroline Taylor (resigned 31/3/19)
Torbay Housing Development Company 11214978	Company limited by share 100% owned by Torbay Housing Company Limited	Not trading in 2018/19	To support the implementation of the Council's Housing Strategy	Shareholding /Control: 100% (via Torbay Housing Company Limited) Directors: A-M Bond (Officer Torbay Council) M Phillips (Officer Torbay Council) Caroline Taylor (resigned 31/3/19)
Torbay Housing Rental Company 11214868	Company limited by share 100% owned by Torbay Housing Company Limited	Not trading in 2018/19	To support the implementation of the Council's Housing Strategy	Shareholding /Control: 100% (via Torbay Housing Company Limited) Directors: A-M Bond (Officer Torbay Council) M Phillips (Officer Torbay Council) Caroline Taylor (resigned 31/3/19)
Management Company Ltd	Due to purchase of a Unit at Medway, Torbay Council now has one Ordinary B Share	March 2015	Management of London Medway Commercial Park	By virtue of the rights attached to A Ordinary shares, the company is controlled by Goodman Real Estate (UK) Limited

Summary financial information of Subsidiary Companies

This table lists summary information about the Council's interest in subsidiary companies and its relationship with them in terms of ownership and trading. Torbay share 100%.

	Torbay Ed Developr Ltd	ment Co	Oldway Mansion Management Co Ltd		
	2017/18 2018/19		2017/18	2018/19	
	£m	£m	£m	£m	
Income	(7.0)	(7.8)	(0.1)	(0.1)	
Expenditure	6.8	7.6	0.1	0.1	
Operating (Profit) or loss	(0.2)	(0.2)	0	0	
Other Comprehensive Income and Expenditure	0.4	0.2	0	0	
Actuarial (gains)/Losses recognised in the pension scheme	(0.7)	(0.2)	0	0	
Taxation (including deferred)	0.1	0.1	0	0	
Total (Profit) or loss	(0.4)	(0.1)	0	0	
Assets	9.7	9.2	0	0	
Liabilities	(9.3)	(8.7)	0	0	
Total Net Assets	0.4	(0.5)	0	0	

Note *: Torbay Economic Development Company limited for 2018/19 is the consolidated position including the company's 100% owned subsidiary Complete Facilities Management Solutions Limited

Summary financial information of Associate Companies

This table lists summary information about the Council's interest in associate companies and its relationship with them in terms of ownership and trading.

	TOF	R2 Ltd *	CSW Group Ltd (formally Careers South West Ltd)		
	Total	Torbay Council's Share (19.99%)	Total	Torbay Council's Share (25%)	
	£m	£m	£m	£m	
2017/18	*		**		
Income	(14.8)	(3.0)	(9.7)	(2.5)	
Expenditure	14.5	2.9	9.4	2.4	
Operating (Profit) or Loss	(0.3)	(0.1)	(0.3)	(0.1)	
Other comprehensive income and expenditure	0.2	0	0.5	0.1	
Actuarial (Gains)/Losses recognised in the pension scheme	0	0	(2.0)	(0.5)	

	TOR	22 Ltd *	CSW Group Ltd (formally Careers South West Ltd)		
Taxation	0	0	0	0	
Total (Profit) or loss	(0.1)	0	(1.8)	(0.5)	
Fixed Assets & Net Current Assets	(0.4)	(0.1)	1.9	0.5	
Long Term Liabilities	0	0	(16.8)	(4.2)	
Total Capital & Reserves	(0.4)	(0.1)	14.9	3.7	
2018/19					
Income	(14.8)	(3.0)	(9.2)	(2.3)	
Expenditure	14.7	3.0	8.7	2.2	
Operating (Profit) or Loss	(0.1)	0.0	(0.5)	(0.1)	
Other comprehensive income and	0.1	0.0	-	-	
expenditure					
Actuarial (Gains)/Losses	0	0	-	-	
recognised in the pension scheme					
Taxation	0	0	-	-	
Total (Profit) or loss	0.1	0.0	(0.5)	(0.1)	
Fixed Assets & Net Current Assets	(0.5)	(0.1)	2.4	0.6	
Long Term Liabilities	0	0	(16.8)	(4.2)	
Total Capital & Reserves	(0.5)	(0.1)	(14.4)	(3.6)	

Note* - TOR2 accounts to end June 2018.

Other interests in Companies

The following companies are also linked to the Council. However they are not considered material in financial terms.

South West Grid for Learning Trust is limited by guarantee and was incorporated on 9th October 2005 with the 15 South West Regional Authorities as members. The company objectives are the advancement of education as a solely charitable purpose by any means relating to the effective use of information and communication technologies for the benefit of the public. There are no transactions/liabilities associated with Torbay Council's membership other than the nominal initial one-off fee. For financial reporting this relationship has been treated as an investment.

English Riviera BID Company Limited was formed to manage the Tourism Business Improvement District (BID) and the Council collects the BID levy on an agency basis. Value of levy collected in 2018/19 was £0.6m, (£0.5m 17/18).

Riviera International Conference Centre. The Council has a maximum voting right of 19.99% on the board of the Riviera International Conference Centre Ltd, in addition the Council provides a peppercorn lease for the centre and an annual revenue grant – 2018/19 £0.350m (2017/18 £0.350m). No capital funds were provided in 2018/19 (nil 2017/18).

Heart of the South West Local Enterprise partnership (LEP). This is a Community Interest Company limited by guarantee with four councils (Torbay, Devon, Somerset and Plymouth), in the LEP area acting as members of the company.

London Medway Commercial Park Management Company Ltd. Is a management company which apportions the costs associated with the Medway Commercial Park.

Trust Funds

The Council acts as a Trustee for a number of funds. These balances do not form part of the Council's accounts. The value of these funds as at 31st March 2019 was £24,000 (£24,000 2017/18). Of this balance £19,000 is held within the Council's bank account with the balance of £5,000 (£6,000 17/18) relating to the (civic) Mayor of Torbay's charity fund held in a separate bank account.

Central Government

Central government (Her Majesty's Government for the United Kingdom of Britain and Northern Ireland) has effective control over the general operations of the Council – it is responsible for providing the statutory framework within which the Council operates, provides the majority of its funding in the form of grants and prescribes the terms of many of the transactions that the Council has with other parties (e.g. council tax bills, housing benefits). Significant grants received from government departments are set out in the Grants note.

Members

Members of the council have direct control over the Council's financial and operating policies. The total of members' allowances paid in 2018/19 is shown in the Members Allowances' Note. Members have not disclosed any material transactions with the Council. The Members' Record of Interests and Register of Gifts & Hospitality for each Member are available on the Council's website.

Officers

Officers complete a register of interests and the Council maintains a Register of Gifts & Hospitality for officers

Other Public Bodies

Trading Standards South West – TSSW, formerly known as SWERCOTS, is a community interest company, who works with 15 councils to maximise the benefits of regional collaboration to protect the interest of consumers and reputable businesses in the South West of England.

Torbay and South Devon NHS Foundation Trust (ICO). In October 2015 the ICO "acquired" the Torbay and Southern Devon Health and Care NHS Trust with all its assets and liabilities transferred to the ICO including the partnership agreement for the provision of adult social care services. In 2018/19 the funding payment to the Trust in the year for funding adult social care was £43.2m (£43.7m 2017/18).

The Council has pooled budget arrangements for the provision of a joint equipment store with the Clinical Commissioning Group (CCG) and the Better Care Fund – see Pooled Budget Note.

Joint Committees

The Council is part of a number of joint committees or partnerships where local authorities have joined together to provide a service. These are listed below:

Devon Audit Partnership

From April 2009 Torbay set up a Joint Committee with Devon County Council and Plymouth City Council for the provision of a shared internal audit service. Torridge Council and Mid Devon Council have also became members and during 2018/19 Plymouth City Council's Counter Fraud Team transferred to the Partnership. The service is also able to provide audit services to other organisations.

Devon County is the "host" Council for the Joint Committee with all staff now employed by Devon County Council. Assets and Liabilities of the Joint Committee are split on an agreed basis; Torbay's share is equal to 20.16%. Torbay's contribution to the partnership for 2018/19 was £0.2m (2017/18 £0.2m).

PATROL – Parking and Traffic Regulations outside London.

It is a statutory requirement for Councils undertaking civil parking enforcement to join this Joint Committee in order to access independent adjudication. The agreed primary objectives of the Joint Committee are the provision of:

- a) a fair adjudication service for Appellants
- b) consistency in access to adjudication;
- c) a cost effective and equitable adjudication service for all Parking Authorities
- d) to deal with a wide range of authorities with varying levels of demand for adjudication.

South West Devon Waste Disposal Partnership

Torbay Council, with Plymouth City Council and Devon County Council are working together and have jointly contracted a PFI project for an Energy from Waste Plant (based in Plymouth) to dispose of residual waste collected by the three Councils. As part of the Joint Working Agreement between the three Councils the South West Devon Waste Partnership Joint Committee has been established to facilitate the procurement and subsequent operation and management of the facilities (by the selected contractor). The Plant became operational in April 2015.

The expenditure associated with this project is being incurred by Plymouth City Council (as lead authority) and then allocated on an estimated tonnage share basis to Torbay and Devon County Councils. Expenditure in year was £1.4m (£1.5m 17/18) of which Torbay's share was £0.2m (£0.3m 17/18). The expenditure in year was £0.1m of contract management costs and £1.3m of "pass through costs" relating to the Facility that the three Councils are liable for in addition to the unitary charge, such as NNDR and lease costs. Torbay's share of the expenditure is reflected within the cost of services on the comprehensive income and expenditure statement.

The Heart of the South West Joint Committee

Torbay Council along with Devon County Council, Somerset County Council, Plymouth City Council, the district councils within Devon and Somerset, Dartmoor National Park Authority and Exmoor National Park Authority. Its purpose is to be the vehicle through which the Heart of the South West partners will ensure that the desired increase in productivity across the area is achieved. Each constituent authority appoints one member on an annual basis and each member has one vote. An arrangements document and an inter-authority agreement have been adopted by each constituent authority which set out how the Joint Committee will operate and be managed.

Adopt South West (a Regional Adoption Agency)

The "Agency" commenced 1st October 2018. It is a Local Authority partnership between Devon County Council (the Host Authority), Somerset County Council, Plymouth City Council and Torbay Council, tasked with performing adoption service functions for the region. By joining together the skills, resources and best working practice of each organisation Adopt South West aims to improve outcomes for children and families, deliver a value for money service and deliver it consistently.

34. Impairment Losses

Impairment losses and impairment reversals are charged to the Surplus or Deficit on the Provision of Services and to Other Comprehensive Income and Expenditure. The impairment by asset class is shown within the note reconciling the movement over the year in Property, Plant and Equipment and Heritage Assets. During 2018/19, primarily as a result of the Council's rolling programme the Council has recognised net impairment losses of £4.5m (£12m 17/18) in total on its property, plant and equipment charged to the Income and Expenditure account. Impairment losses in 2018/19 related primarily to the revaluation of a number of school sites. In addition the Council's investment properties are revalued each year. In 2018/19 this resulted in a net reduction in fair value of £3m (£6m 18/19).

35. Contingent Liabilities

The board of Municipal Mutual Insurance limited in 2012/13 concluded that it couldn't forecast a solvent "run off" of claims which has led to the scheme of arrangement being activated which exposes the Council to a share of the costs of any outstanding insurance claims. The company's administrator has set levies for all Councils to be 25% of each Council's claims, which was collected in prior years. This may increase again in the future but at present the administrator has not indicated that the levy will increase.

36. Termination Benefits and Exit Packages

The authority terminated the contracts of a number of employees in 2018/19, incurring liabilities of £0.2m. The table below shows the number of exit packages and the total cost per band. This amount is payable to 6 officers from the Council and 11 from Schools. The costs disclosed are redundancy and strain payments and relate to staff employed by the Council including Council schools.

Note: These are exit packages that were accounted for in the Council's comprehensive income and expenditure account in the relevant year i.e. on a "demonstrably committed" basis not a cash basis.

Numb	er of Exit p 201	ackages 7/18	by band	Value of	Exit p	ackage £	Number of Exit packages by band 2018/19			by band
	Compulsory Other Redundancy Departures				•	ulsory idancy	Other D	epartures		
No. In	Total	No. In	Total			No. In	Total	No. In	Total	
Band	Cost	Band	Cost				Band	Cost	Band	Cost
	£000's		£000's					£000's		£000's
		_		0	to	20,000			_	
26	183	2	31				12	56	3	30
2	53	1	32	20,001	to	40,000	2	56	1	30
28	236	3	63				14	112	4	60

37. Capital Expenditure and Capital Financing

The total amount of capital expenditure incurred in the year is shown in the table below, together with the resources that have been used to finance it. Where capital expenditure is to be financed in future years by charges to revenue as assets are used by the Council over their asset life, the expenditure results in an increase in the Capital Financing Requirement (CFR). This is a measure of the capital expenditure incurred historically by the Council that has yet to

be financed. The CFR is analysed in the table below.

2017/18 £m restated	Capital Financing Requirement	2018/19 £m
174.3	Opening Capital Financing Requirement	279.3
	Capital investment	
14.7	Property, Plant and Equipment	26.2
0.3	Intangible Assets	0
97.8	Investment Property	35.2
0.1	Heritage Assets	0
2.6	Revenue Expenditure Funded from Capital under Statute	3.5
5.4	Loans for a Capital Purpose	1.2
	Sources of finance	
(0.2)	Capital receipts including capital loan repayments	(3.0)
(10.7)	Government grants and other contributions	(14.2)
	Sums set aside from revenue:	
(1.2)	Direct revenue contributions	(2.7)
(3.8)	MRP	(4.8)
279.3	Closing Capital Financing Requirement	320.7
	Explanation of movements in year	
109.0	Increase in underlying need to borrowing (unsupported by government financial assistance)	46.5
(3.8)	Provision for repayment of borrowing (MRP)	(4.8)
(0.2)	Loans for a Capital Purpose - repayments	(0.3)
105.0	Increase/(decrease) in Capital Financing Requirement	41.4

38. Leases

Council as Lessee

Operating Leases - Equipment

The Council, as lessee, does not have any material operating leases.

Operating Leases - Property

The Council has leases for a number of properties. Rent payments in 2018/19 totalled £0.1m (£0.1m 2017/18). The future minimum lease payments due under property leases in future years is £0.4m (£0.5m 2017/18).

Finance Leases:

The Council, as lessee, does not have any material finance leases.

Council as Lessor

Operating Leases - Property:

The Council leases out property under operating leases for the provision of services, such as cafes and golf clubs and for economic development purposes to provide suitable affordable

accommodation for local businesses and as Investment properties. Payments received in 2018/19, including turnover rents, totalled £12.4m (£8.8m 2017/18).

The future minimum property lease payments receivable in future years are:

31 March 2018 £m	Total payments due classified by year of expiry of lease term	31 March 2019 £m
10.4	Not later than one year	12.4
31.0	Later than one year and not later than five years	35.0
124.4	Later than five years	141.1
165.8	Total	188.5

Finance Leases:

The Council, as lessor, does not have any material finance leases.

39. Pension Schemes Accounted for as Defined Contribution Schemes

Teachers' Pension Scheme

The Council takes part in the Teachers' Pension Scheme. Teaching staff employed by the Council are rewarded for years of service with rights to retirement lump sums and pensions based on final salaries. The Council makes an annual contribution to the Scheme calculated as a percentage of pensionable pay. The contribution rate is specified by the Department for Education each year so that budgeted income is sufficient to cover the outgoings of the Scheme. This Scheme operates through a notional fund administered on a national basis. The Scheme does not record liabilities for each participating employer and raises contributions from all employers based on a common percentage of the pensionable pay of current employees, irrespective of any obligations created in previous years. Apart from this shared responsibility for shortfalls on the notional fund, the Council has no direct responsibility for the obligations of any other party to the Scheme.

The Scheme is a defined benefit plan but is accounted for as it were a defined contribution plan. This is because the administrators of the Scheme do not keep separate records of the defined benefit obligations for individual authorities and no assets are attributable to the Scheme.

The employers' contribution rate was 16.48% (16.48% 17/18). Contributions of £1.7m were paid in 2018/19 (£1.7m 17/18). The contribution rate for participants in the Scheme has been set at 16.48% of pensionable pay and due to increase in September 2019 to 23.6%. The payments for 2019/20 are estimated to be higher due to the rate increase.

The 2017/18 accounts for the Scheme record liabilities of £362 billion (£347b 16/17). [Source: Teachers' Pension Scheme Annual Accounts 2017/18). However, the employers' contribution rate is not set with reference to outstanding liabilities but the payments projected to be made out of the notional fund each year. The Council is one of 174 (174 16/17) local authorities participating in the Scheme, amongst a total of 10,177 employers (8,762 16/17).

NHS Pension Scheme

Public Health staff that transferred to the Council's employment in April 2013 were entitled to remain in a NHS pension scheme along with new staff recruited to public health if they meet certain criteria.

The Council takes part in the NHS Pension Scheme. Public Health staff employed by the Council are rewarded for years of service with rights to retirement lump sums and pensions based on final salaries. The Council makes an annual contribution to the Scheme calculated as a percentage of pensionable pay. The contribution rate is specified the Department for Health each year so that budgeted income is sufficient to cover the outgoings of the Scheme. This Scheme operates through a notional fund administered on a national basis. The Scheme does not record liabilities for each participating employer and raises contributions from all employers based on a common percentage of the pensionable pay of current employees, irrespective of any obligations created in previous years. Apart from this shared responsibility for shortfalls on the notional fund, the Council has no direct responsibility for the obligations of any other party to the Scheme.

The Scheme is a defined benefit plan but is accounted for as it were a defined contribution plan. This is because the administrators of the Scheme do not keep separate records of the defined benefit obligations for individual authorities and no assets are attributable to the Scheme.

The employers' contribution rate was 14.38% in 2018/19 (14.3% 2017/18). Contributions of £0.040m were paid in 2018/19 (£0.05m 17/18). The contribution rate for participants in the Scheme has been set at 14.68% of pensionable pay for 2019/20. The payments for 2019/20 are estimated to be at a similar level to 2018/19.

The 2017/18 accounts for the Scheme record liabilities of £526 billion (£509 billion 16/17). [Source: NHS Pension Scheme Annual Accounts 2017/18). However, the employers' contribution rate is not set with reference to outstanding liabilities but the payments projected to be made out of the notional fund each year. The Council is one of 155 (141 16/17) local authorities participating in the Scheme, amongst a total of 8,674 employers (8,848 16/17).

40. Defined Benefit Pension Schemes

Local Government Pension Scheme

40.1 Characteristics of Defined Benefit Plans and Associated Risks

Employees of the Council are eligible to join the Local Government Pension Scheme (LGPS).

The LGPS is a defined benefit statutory scheme administered in accordance with the Local Government Pension Scheme Regulations 2013, is contracted out of the State Second Pension and currently provides benefits based on career average revalued salary and length of service on retirement, with various protections in place for those members in the scheme before the changes took effect.

The Administering Authority for the Fund is Devon County Council. The Pension Fund Committee oversees the management of the Fund whilst the day to day fund administration is undertaken by a team within the Administering Authority. Where appropriate some functions are delegated to the Fund's professional advisers. Details on the scheme are on the website for Peninsula Pensions.

As administering Authority to the Fund, Devon County Council, after consultation with the Fund Actuary and other relevant parties, is responsible for the preparation and maintenance of the Funding Strategy Statement and the Investment Strategy Statement.

The appointed actuary to the pension fund is Barnett Waddingham "the actuary", who provides the pension calculations used in these accounts.

The Local Government Pension Scheme is required to have an actuarial valuation every three years. This valuation will set a rate for employers contributions for the next three years so as to secure the pension fund's solvency, together with any other amounts necessary to recover the deficit built up on the fund.

Contributions are set every 3 years as a result of the actuarial valuation of the Fund required by the Regulations. The next actuarial valuation of the Fund will be carried out as at 31 March 2019 and will set contributions for the period from 1 April 2020 to 31 March 2023. There are no minimum funding requirements in the LGPS but the contributions are generally set to target a funding level of 100% using the actuarial valuation assumptions.

The latest actuarial valuation was prepared as at 31 March 2016. The objectives of the scheme are to keep employer's contributions at as a constant rate as possible. The agreed contribution rates should result in a 100% funding level over the medium term. This set a contribution rate for the Council of 14.8% of pensionable pay for 2017/18, 2018/19 and 2019/20 and an additional cash payments (equal to 8.0%), budgeted to result in a payment of around £6m per annum to the Fund.

On the Employer's withdrawal from the plan, a cessation valuation will be carried out in accordance with Regulation 64 of the LGPS Regulations 2013 which will determine the termination contribution due by the Employer, on a set of assumptions deemed appropriate by the Fund Actuary.

In general, participating in a defined benefit pension scheme means that the Employer is exposed to a number of risks:

- Investment risk. The Fund holds investment in asset classes, such as equities, which
 have volatile market values and while these assets are expected to provide real returns
 over the long-term, the short-term volatility can cause additional funding to be required
 if a deficit emerges.
- Interest rate risk. The Fund's liabilities are assessed using market yields on high quality corporate bonds to discount the liabilities. As the Fund holds assets such as equities the value of the assets and liabilities may not move in the same way.
- Inflation risk. All of the benefits under the Fund are linked to inflation and so deficits may emerge to the extent that the assets are not linked to inflation.
- Longevity risk. In the event that the members live longer than assumed a deficit will emerge in the Fund. There are also other demographic risks.

In addition, as many unrelated employers participate in the Devon County Council Pension Fund, there is an orphan liability risk where employers leave the Fund but with insufficient assets to cover their pension obligations so that the difference may fall on the remaining employers.

All of the risks above may also benefit the Employer e.g. higher than expected investment returns or employers leaving the Fund with excess assets which eventually get inherited by the remaining employers.

The maturity profile of Torbay members is an average age of 46 (46 17/18) years for active members and deferred pensioners, 70 (70 17/18) years for pensioners and 76 (76 17/18) years for unfunded pensioners.

In 2018/19 there were a number of settlements within the fund resulting from staff transfers with a net gain of £1.3m, (£0.4m loss 17/18). In 2018/19 the gain included the transfer of the net pension liability in relation to staff transfers to Libraries Unlimited and the Academy for Character and Excellence from Torbay Council.

To assess the value of the Employer's net liabilities at 31 March 2019, the actuary has used a number of information sources including:

- The results of the valuation as at 31 March 2016 which was carried out for funding purposes.
- Estimated whole fund income and expenditure items for the period to 31st March 2019
- Estimated fund returns based on asset statements (or estimates of) as at 31st March for 2016, 2018 and 2019.
- Estimated fund income and expenditure in respect of the employer for the period to 31st March 2019

The service cost for the year ending 31st March 2019 is calculated using an estimate of the total pensionable payroll in year of £26m.

40.2 Financial statements

The following tables show the impact of the Assets and liabilities in relation to post employment benefits on the Council's accounts in 2018/19. The following tables are shown:

- Net Pension Liability this table shows the net pension liability in the balance sheet
- Comprehensive Income and Expenditure Statement this table shows the IAS19 entries as they appear in the Council's Comprehensive Income & Expenditure Statement and the actual cash payments to the pension fund in year.
- Reconciliation of fair value of the scheme (plan) assets this table shows an analysis of the movements in the pension asset during the year
- Reconciliation of fair value of the scheme (plan) liabilities this table shows an analysis of the movements in the pension liability during the year

Net Pension Liability

	31/3/17	31/3/18	31/3/19
	£m	£m	£m
Present value of Funded Obligation	(465.9)	(456.8)	(459.4)
Fair Value of Fund Assets (Bid Value)	273.8	280.3	289.6
Net Liability	(192.1)	(176.5)	(169.8)
Present value of Unfunded Obligation	(10.0)	(9.4)	(8.8)
Net Liability in Balance Sheet	(202.1)	(185.9)	(178.6)

Comprehensive Income and Expenditure Statement

The following transactions have been made in the Comprehensive Income and Expenditure Statement and the General Fund Balance via the Movement in Reserves Statement during the year:

Local Govern	ment Pension Scheme	
	Post Employment Benefits	
2017/18	Comprehensive Income & Expenditure Statement	2018/19
£m		£m
	Cost of Services:	
10.7	Current service cost	10.1
0.2	Past service costs	0.1
0.4	Settlements and curtailments	(1.3)
0.1	Administration Expenses	0.2
	Financing and Investment Income and Expenditure	
5.4	Net Interest on the defined benefit liability	4.6
16.8	Total Charged to the Surplus or Deficit on the Provision of Services	13.7
	Other Comprehensive Income and Expenditure	
0	Other Actuarial (gains)/losses on assets	0
(22.3)	Change in Financial Assumptions	21.4
0	Change in Demographic Assumptions	(26.3)
0	Experience (gain)/loss on defined benefit obligation	0
(3.9)	Return on plan assets in excess of interest	(9.3)
(26.2)	Sub Total Other Comprehensive Income and Expenditure	(14.2)
(9.4)	Total Post Employment Benefit Charged/(Credited) to the Comprehensive Income and Expenditure Statement	(0.5)
	Movement in Reserves Statement	
(16.8)	Reversal of net charges made to the Surplus or Deficit for the Provision of Services for post employment benefits in accordance with the Code	(13.7)
	Actual amount charged against the General Fund Balance for pensions in the year:	
6.1	Employers' contributions payable to scheme	6.2
0.6	Retirement benefits payable to pensioners	0.6

Reconciliation of fair value of the scheme (plan) assets:

	Local Government Pension Scheme	
2017/18		2018/19
£m		£m
273.8	Opening balance at 1 April	280.3
7.3	Interest on Assets	7.0
3.9	Return on Assets less Interest	9.3
0	Other Actuarial gains/(losses)	0
(0.1)	Administration Expenses	(0.2)
1.7	Contributions by scheme participants	1.7
6.8	Employer contributions	6.8
(13.7)	Benefits paid	(13.5)
0.6	Settlement process received/(paid)	(1.8)
280.3	Closing balance at 31 March	289.6

Reconciliation of present value of the scheme liabilities (defined benefit obligation):

	Liabilities: Local Government Pension Scheme	
2017/18		2018/19
£m		£m
(475.9)	Opening balance at 1 April	(466.2)
(10.7)	Current service cost	(10.1)
(1.7)	Contributions by scheme participants	(1.7)
(12.7)	Interest cost	(11.7)
22.3	Change in Financial Assumptions	(21.4)
0	Change in Demographic Assumptions	26.3
0	Experience (loss)/gain on defined benefit obligation	0
13.1	Benefits paid	13.0
(0.2)	Past service costs, including Curtailments	(0.1)
(1.0)	Liabilities (assumed)/extinguished on Settlements	3.1
0.6	Unfunded Pension payments	0.6
(466.2)	Closing balance at 31 March	(468.2)
(9.4)	Present Value of Unfunded Obligation included in above	(8.8)

40.3 Fund Assets

The return on the fund (on a bid value to bid value basis) for the year to 31st March 2019 is estimated to be 6% (4% 17/18). The actual return on Fund assets over the year may be different.

The estimated asset allocation for Torbay Council as at 31st March 2019 (7% of total fund) is as follows:

31st Marc	h 2018		31 st Marc	h 2019
£m	%		£m	%
8.8	3	Gilts	8.8	3
60.1	21	UK Equities	60.1	22
103.7	37	Overseas Equities	103.8	37
26.1	9	Property	26.1	9
10.1	4	Infrastructure	10.0	4
41.9	15	Target Return portfolio	41.9	15
6.8	2	Cash	6.8	2
5.7	2	Other Bonds	5.7	2
15.2	6	Alternative Assets	15.2	5
1.9	1	Private Equity	1.9	1
280.3	100		280.3	100

Of the total asset values as at 31st March 2019, 78.5% are assets that have a quoted market price. Further information on the investment activity is available on the Peninsula Pensions website.

40.4 Actuarial Assumptions

Valuation Approach

To assess the value of the employer's liabilities as at 31st March 2019, the actuary rolled

forward the value of the employer's liabilities calculated for the funding valuation as at 31st March 2016, using financial assumptions that comply with IAS19. The full actuarial valuation involved projecting future cash flows to be paid from the fund and placing a value on them.

The actuary is satisfied that the approach to rolling forward the previous valuation data to 31st March 2019 should not introduce any material distortion in the results provided that the actual experience of the employer and the fund has been broadly in line with the underlying assumptions and the structure of the liabilities is substantially the same as the latest formal valuation.

To calculate the asset the actuary has rolled forward the assets allocated to the employer as at 31st March 2016 allowing for investment returns, contributions paid into, and estimated benefits paid from, the fund by and in respect of the employer and its employees.

As a result of the High Court's ruling on the equalisation of "Guaranteed Minimum Pension" between genders, a number of pension schemes have made adjustments to accounting disclosures to reflect the effect this ruling has on the impact of pension liabilities. However it is the actuary's understanding that the judgement does not impact on the current method used or require any adjustments to the value of liabilities.

A judgement in the Court of Appeal about cases involving judges' and firefighters' pensions (the McCloud judgement) has the potential to impact on the Council. The cases concerned possible age discrimination in the arrangements for protecting certain scheme members from the impact of introducing new pensions arrangements. As the Local Government Pension Scheme was restructured in 2014, with protections for those members who were active in the Scheme at 2012 and over the age of 55, the judgement is likely to extend to the Scheme.

However, the potential impact is uncertain. Even though the Supreme Court has refused the Government's application to appeal the judgement, no decisions have been made about the remedies that would be required and the extent to which additional costs would fall on the Council. The Council is therefore unable at this stage to make a reliable estimate of the financial implications of the McCloud judgement and has not reflected any consequences in its pensions liabilities in the Balance Sheet.

On the presumption that the remedy is for the Council to incur costs in extending protections to all members who were active at 31 March 2012 until their retirement, the Council's actuaries have advised an indicative impact of:

- a potential increase in pensions liabilities of £2.859m (0.6% of liabilities currently in the Balance Sheet at 31 March 2019)
- an increase in the projected service cost for 2019/20 of £284k (2.5% of the service cost before consideration of the McCloud judgement).

Demographic and Statistical Assumptions

The post retirement mortality tables adopted are the S2PA tables with a multiplier 90%. These base tables are then projected using the Continuous Mortality Investigation (CMI) 2018 Model, allowing for a long term rate of improvement of 1.5% per annum.

The assumed life expectations from age 65 are;

Mortality assumptions:	2015/16	2016/17	2017/18	2018/19
Longevity from age 65: retiring today				
Men	22.9 yrs	23.4 yrs	23.5 yrs	22.4 yrs
Women	26.2 yrs	25.5 yrs	25.6 yrs	24.4 yrs
Longevity from age 65: retiring in 20 years				

Men	25.2 yrs	25.6 yrs	25.7 yrs	24.1 yrs
 Women 	28.6 yrs	27.8 yrs	27.9 yrs	26.2 yrs

The actuary has made the following assumptions:

- Members will exchange half of their commutable pension for cash at retirement;
- Members will retire at one retirement age for all tranches of benefit, which will be the pension weighted average tranche retirement age;
- It is assumed members opted into the 50:50 section at the previous valuation will continue.

Financial Assumptions

	31st March 2016	31st March 2017	31st March 2018	31st March 2019
	% p.a	% p.a	% p.a	% p.a
RPI Increases	3.3	3.6	3.3	3.4
CPI Increases	2.4	2.7	2.3	2.4
Salary Increases	4.2	4.2	3.8	3.9
Pension Increases	2.4	2.7	2.3	2.4
Discount Rate	3.7	2.7	2.55	2.4

These assumptions are set with reference to market conditions at 31 March 2019.

The actuary's estimate of the duration of the Employer's liabilities is 19 years.

The discount rate is the annualised yield at the 19 year point on the Merrill Lynch AA rated corporate bond yield curve which has been chosen to meet the requirements of IAS19 and with consideration of the duration of the Employer's liabilities. This is consistent with the approach used at the last accounting date.

The RPI increase assumption is set based on the annualised Merril Lynch AA rated corporate bond yield curve and the Bank of England implied inflation curve. As future pension increases are expected to be based on CPI rather than RPI, the actuary has made a further assumption about CPI which is that it will be 1.0% below RPI i.e. 2.4%. The actuary believes that this is a reasonable estimate for the future differences in the indices, based on the different calculation methods and recent independent forecasts.

Salary increases are then assumed to increase at 1.5% per annum above CPI in addition to a promotional scale. The actuary has, in addition, allowed for a short term overlay for salaries to rise in line with CPI.

Sensitivity Analysis on Actuarial assumptions:

The actuary has provided a sensitivity analysis of a 0.1% change in the key actuarial assumptions showing the impact on the net liability and the Service Cost.

	£m	£m	£m
Adjustment to Discount Rate	+0.1%	0%	(0.1%)
Present Value of obligation	459.7	468.2	477.0
Projected Service Cost	11.2	11.5	11.8
·			

Adjustment to Long Term Salary increase	+0.1%	0%	(0.1%)
Present Value of obligation	468.9	468.2	467.6
Projected Service Cost	11.5	11.5	11.5
Adjustment to Pension increases and deferred revaluation	+0.1%	0%	(0.1%)
Present Value of obligation	476.3	468.2	460.3
Projected Service Cost	11.8	11.5	11.2
Adjustment to Life Expectancy Rating Assumption	+1 year	None	(1 year)
Present Value of obligation	486.3	468.2	450.9
Projected Service Cost	11.9	11.5	11.2

41. Summary of Significant Accounting Policies

The Accounts and Audit (England) Regulations 2015 require the Council to prepare a Statement of Accounts for each financial year in accordance with proper accounting practices. For 2018/19, these proper accounting practices principally comprise:

- the Code of Practice on Local Authority Accounting in the United Kingdom 2018/19 (the Code)
- the Local Authorities (Capital Finance and Accounting)(England) Regulations 2003 (SI 2003 No 3146, as amended) (the 2003 Regs)

These accounts are prepared on a going concern basis, i.e the accounts are prepared on the assumption that the Council (as a legal entity created by statute) will continue in operational existence for the foreseeable future. This means in particular that the income and expenditure accounts and balance sheet assume no intention to curtail significantly the scale of operation.

41.1 Accounting Policies

Accounting policies are the principles, bases, conventions, rules and practices applied by an entity that specify how the effects of transactions and other events are reflected in the financial statements. These include estimation techniques that have been used in applying the policies.

The accounting policies that have a <u>significant</u> effect on the amounts recognised in the Council's accounts are listed below. A full list of accounting policies is available on the Council's financial services webpage. Within these polices the abbreviation "CIES" has been used for "Comprehensive Income and Expenditure Statement".

The Statement of Accounts has been adjusted to reflect events after 31 March 2019 and before the date the Statement was authorised for issue by the of May 2019 only where the events provide evidence of conditions that existed at 31 March.

41.2 Accruals of Income and Expenditure

The Statement of Accounts has been prepared using the accruals basis. Activity is accounted for in the year that it takes place, not simply when cash payments are made or received. Where the exact amount of the sum is unknown an estimate will be made based on historical knowledge of the type of transaction and the value of similar payments. An exception is where there are regular bills, such as utilities and staff travel payments where, if not material, no accruals have been made as over a period of time the number of payments per year will even out. In addition where the exact value of a transaction or a number of transactions is not yet known estimates of the amounts due/owed have been made.

In particular:

- The Council recognises revenue from contracts with service recipients when it satisfies a performance obligation by transferring promised goods or services to a recipient, measured as the amount of the overall transaction price allocated to that obligation.
- Revenue from the sale of goods is recognised when the Council transfers the significant risks and rewards of ownership to the purchaser and it is probable that economic benefits or service potential associated with the transaction will flow to the Council.
- Revenue relating to council tax, NNDR etc shall be measured at the full amount receivable (net of any impairment losses) as they are non-contractual, non-exchange transactions and there can be no difference between the delivery and payment dates.
- Supplies are recorded as expenditure when they are consumed. Where appropriate there is a gap between the date supplies are received and their consumption they are carried as inventories on the Balance Sheet.
- Expenses in relation to services received (including services provided by employees) are recorded as expenditure when the services are received rather than when payments are made.
- Interest receivable on investments and payable on borrowings, where material is accounted for respectively as income and expenditure on the basis of the effective interest rate for the relevant financial instrument rather than the cash flows fixed or determined by the contract.

For 2018/19 The Council was part of a, one year only, 100% NNDR pilot scheme with all the other Councils in Devon. Therefore although all the NNDR income is shown as a 49% scheme there is a gain for the Council from the overall pilot where all council's NNDR positions are consolidated.

41.3 Valuations of Assets & Liabilities

The historical cost convention has been applied, modified by the current valuation of the following material categories of non-current assets and financial instruments:

Class of Assets	Valuation Basis
Property, Plant and Equipment: Other Land and Buildings	Current Value, comprising existing use value Where prices for comparable properties are available in an active market, properties are valued at market value taking into account the existing use. Where no market exists or the property is specialised, current value is measured at depreciated replacement cost.
Property, Plant and Equipment: Other Land and Buildings – Surplus Assets	Fair value *
Heritage Assets	Heritage assets (other than operational heritage assets) are measured at valuation in accordance with FRS 30 i.e valuations may be made by any method that is appropriate and relevant such as insurance valuations.
Investment Properties	Fair value *

Financial Instruments – Fair Value through Profit or Loss	Fair value *
Pensions Assets	 Fair values based on the following: quoted securities – current bid price unquoted securities – professional estimate unitised securities – current bid price property – market value.

Fair value *. The price that would be received to sell an asset or paid to transfer a liability in an orderly transaction between market participants at the measurement date.

For valuations at Fair Value the Council uses the IFRS13 "three levels" to assess the fair value.

Level 1	Quoted prices in active markets for identical assets/liabilities that the authority can access at the measurement date
Level 2	Inputs other than quoted prices that are observable for the asset or liability, either directly or indirectly (eg, quoted prices for similar assets, interest rates and yield curves)
Level 3	Unobservable inputs for the asset or liability (eg, projected cash flows)

41.4 Adjustments Between Accounting Basis and Funding Basis

The resources available to the Council in any financial year and the expenses that are charged against those resources are specified by statute (the Local Government Act 2003 and the 2003 Regulations). Where the statutory provisions differ from the accruals basis used in the CIES, adjustments to the accounting treatment are made in the Movement in Reserves Statement so that usable reserves reflect the funding available at the year-end. Unusable reserves are created to manage the timing differences between the accounting and funding bases. The material adjustments are:

Expense	Accounting Basis in CIES	Funding Basis in MiRS	Adjustment Account
Property, Plant and Equipment	Depreciation and revaluation/impairment losses	Revenue provision to cover historical cost determined in accordance with the 2003 Regs	Capital Adjustment Account
Intangible Assets	Amortisation and impairment	Revenue provision to cover historical cost determined in accordance with the 2003 Regs	Capital Adjustment Account
Heritage Assets	Impairment	Revenue provision to cover historical cost determined in accordance with the 2003 Regs	Capital Adjustment Account
Investment Properties	Movements in fair value	Revenue provision to cover historical cost determined in accordance with the 2003 Regs	Capital Adjustment Account
Revenue Expenditure Funded from Capital under Statute	Expenditure incurred in year	Revenue provision to cover historical cost determined in accordance with the 2003 Regs	Capital Adjustment Account
Deferred Income on PFI contract	Third party Income in Energy From Waste Plant	Non cash transaction	Capital Adjustment Account
Capital Grants and Contributions	Grants that became unconditional in year or were received in year without conditions	No credit	Capital Grants Unapplied Reserve (amounts unapplied at 31 March) Capital Adjustment Account (other amounts)

Non-Current Asset Disposals	Gain or loss based on sale proceeds less carrying amount of asset (net of costs of disposal)	No charge or credit	Capital Adjustment Account (carrying amount) Capital Receipts Reserve (sale proceeds and costs of disposal) Deferred Capital Receipts Reserve (where sale proceeds have yet to be received)
Financial Instruments	Movements in the fair value of CCLA investment.	Gains/losses for CCLA Investment.	Financial Instruments Adjustment Account
Pensions Costs	Movements in pensions assets and liabilities.	Employer's pensions contributions payable and direct payments made by the Council to pension funds for year	Pensions Reserve
Council Tax	Accrued income from in year bills	Demand on the Collection Fund for the year plus recovery of estimated deficit/share for prior year	Collection Fund Adjustment Account
Business Rates	Accrued income from in year bills	Budgeted income receivable from the Collection Fund for the year plus recovery of estimated deficit/share for prior year	Collection Fund Adjustment Account
Untaken Leave entitlements	Projected cost of untaken leave entitlements at 31 March.	No charge	Accumulated Absences Adjustment Account

41.5 Prior period Adjustments and Changes in Accounting Policies and Estimates

Prior period adjustments may arise as a result of a change in accounting policies or to correct a material error. Changes in accounting estimates are accounted for prospectively, i.e., in the current and future years affected by the change and do not give rise to a prior period adjustment.

Changes in accounting policies are only made when required by proper accounting practices or the change provides more reliable or relevant information about the effect of transactions, other events and conditions on the Council's financial position or financial performance. Where a change is material, it is applied retrospectively (unless stated otherwise) by adjusting opening balances and comparative amounts for the prior period as if the new policy had always been applied.

41.6 Post-Employment Benefits

Employees of the Council are members of three separate pension schemes:

- The Teachers' Pension Scheme, administered by Capita Teachers' Pensions on behalf of the Department for Education (DfE).
- The NHS Pension Scheme, administered by NHS Pensions.
- The Local Government Pensions Scheme, administered by Devon County Council.

All schemes provide defined benefits to members (retirement lump sums and pensions), earned as employees worked for the Council.

The Teacher's and NHS Scheme provides defined benefits to members, however, the arrangements for the teachers' scheme and NHS pensions mean that liabilities for these benefits cannot ordinarily be identified specifically to the Council. The scheme is therefore accounted for as if it was a defined contribution scheme and no liability for future payments of benefits is recognised in the Balance Sheet. The relevant lines in the Comprehensive Income and Expenditure account are charged with the employer's contributions in year.

The Local Government Pension Scheme is accounted for as a defined benefits scheme:

- the liabilities of the Devon County Council Pension Fund attributable to the Council are included in the Balance Sheet on an actuarial basis using the projected unit method- i.e. an assessment of the future payments that will be made in relation to retirement benefits earned to-date by employees, based on assumptions about mortality rates, employee turnover rates, etc, and projections of projected earnings for current employees.
- liabilities are discounted to their value at current prices, using a discount rate based on the indicative rate of return on high quality corporate bond.
- the assets of Devon County Council Pension Fund attributable to the Council are included in the Balance Sheet at their fair value

The change in the net pensions liability is analysed into the following components:

• Service cost comprising:

Current service cost – allocated in the CIES to the services for which the employees worked

Past service cost - the increase in liabilities arising from current year decisions whose effect relates to years of service earned in earlier years. Includes gains or losses on settlements and curtailments - the result of actions to relieve the Council of liabilities or events that reduce the expected future service or accrual of benefits of employees such as the transfer of staff to an alternative supplier: Debited/Credited to the Surplus or Deficit on the Provision of Services in the CIES as part of Non Distributed Costs.

Net Interest on the net pension liability - the expected net increase in the present value of liabilities during the year as they move one year closer to being paid offset by the expected return on assets - the annual investment return on the fund assets attributable to the Council, based on an average of the expected long-term return - debited to the Financing and Investment Income and Expenditure line in the CIES.

Administration Costs – debited to the Provision of Services in the CIES as part of Corporate Costs.

• Remeasurements comprising:

Return on Plan Assets – this excluding amounts included in net interest on the net defined benefit liability. Any movement in year is an adjustment to the Pensions Reserve as Other Comprehensive Income and Expenditure.

Actuarial gains and losses - changes in the net pensions liability that arise because events have not coincided with assumptions made at the last actuarial valuation or because the actuaries have updated their assumptions – any movement in year is an adjustment to the Pensions Reserve as Other Comprehensive Income and Expenditure.

Payments to Fund:

Contributions paid to the Devon County Council Local Government Pension Scheme - cash paid as employer's contributions to the pension fund in settlement of liabilities are not accounted for as an expense in the CIES.

Termination Benefits

Termination benefits are charged on an accruals basis or as a provision to the appropriate service (or to the Non Distributed Costs line in the CIES where they relate to pensions enhancements) at the earlier of when the Council can no longer withdraw the offer of those benefits or when the Council recognises costs for a restructuring.

Local Government Reorganisation

Torbay Council in 1998 agreed to fund a tax base share of Devon County's enhanced pension payments (unfunded benefits). A liability, based on IAS19 actuarial information provided to Devon County Council has been recognised with the corresponding balance held in the Pension Reserve. The movement in the IAS19 liability each year is recognised in Cost of Services and reversed in the Movement in Reserves statement. The payments in year to Devon County Council are recognised in the Cost of Services.

41.7 Financial Instruments

Financial instruments are recognised on the Balance Sheet when the Council becomes a party to their contractual provisions. They are initially measured at fair value.

Financial liabilities are subsequently measured at amortised cost. For the Council's borrowing this means that the amount presented in the Balance Sheet is the outstanding principal repayable (plus accrued interest). Annual charges to the Financing and Investment Income and Expenditure

line in the Comprehensive Income and Expenditure Statement are based on the carrying amount of the liability, multiplied by the effective rate of interest for the instrument.

Financial assets are subsequently measured in one of two ways:

- amortised cost assets whose contractual terms are basic lending arrangements (i.e., they give rise on specified dates to cash flows that are solely payments of principal or interest on the principal amount outstanding, which the Council holds under a business model whose objective is to collect those cash flows)
- · fair value all other financial assets

Amortised cost assets are measured in the Balance Sheet at the outstanding principal repayable (plus accrued interest). Annual credits to the Financing and Investment Income and Expenditure line in the Comprehensive Income and Expenditure Statement (CIES) are based on the carrying amount of the asset, multiplied by the effective rate of interest for the instrument. Any gains or losses in fair value that might arise are not accounted for until the instrument matures or is sold.

Allowances for impairment losses have been calculated for amortised cost assets, applying the expected credit losses model. Changes in loss allowances (including balances outstanding at the date of derecognition of an asset) are debited/credited to the Financing and Investment Income and Expenditure line in the CIES. Changes in the value of assets carried at fair value (described as Fair Value through Profit or Loss) are debited/credited to the Financing and Investment Income and Expenditure line in the CIES as they arise.

Assets carried at Fair Value through Profit and Loss

The Council's holding with its sterling liquidity fund has been designated as a Financial Asset at Fair Value through Profit and Loss. The definition is met as the Council's holding is part of a portfolio of identified financial instruments that are managed together and for which there is evidence of a recent pattern of short-term profit making as the fund's manager is a set a benchmark target to achieve for each year.

Any changes in the fair value of the asset are reflected in the carrying value of the asset and the changes in year credited or debited to the Financing and Investment Income and Expenditure line in the CIES.

The Council has invested in a property fund (CCLA) where under regulation the investment does not need to be accounted as capital expenditure. The Council has classified this investment at Fair Value through profit or loss with any changes in value recognised in the Comprehensive Income and Expenditure Statement with the application of a statutory override (SI 2018/1207) to reverse any impact on the general fund through the MIRS to the Financial Instruments Adjustment Account. Any dividends in year is recognised as part of its investment income.

41.8 Government Grants and Contributions

Whether paid on account, by instalments or in arrears, government grants and third party contributions such as developers' contributions under section 106 agreements or Community Infrastructure Levy (CIL), and donations (if any) are recognised as due to the Council when there is reasonable assurance that:

- o the Council will comply with any conditions attached to the payments, and
- o the grants or contributions will be received

Amounts recognised as due to the Council are not credited to the CIES until the Council has satisfied any conditions attached to the grant or contribution that would require repayment if not met.

The grant or contribution is credited to the relevant service line (attributable revenue grants and contributions) or Taxation and Non-specific Grant Income and Expenditure (non-ringfenced revenue grants and all capital grants) in the CIES. The recognition of grants and contributions is on an accruals basis. Developer contributions under S106 or CIL agreements are presumed to have conditions unless clear evidence to the contrary that would require repayment if not met and are recognised as a receipt in advance.

41.9 Heritage Assets

Subject to a de minimis of £50,000, expenditure on, or the value of donated heritage asserts, are capitalised where the Council has information on the cost or value of the heritage asset. Within one location a number of articles have been grouped into a single collection which is accounted for as an individual Heritage asset.

41.10 Interests in Companies and other Entities

The Council has material interests in companies and other entities that have the nature of subsidiaries and associates. In the Council's own single-entity accounts, the interests in companies and other entities are recorded as financial assets at cost or fair value. In the year the value of the Council's interests in these companies, after consolidation of inter group balances, is not considered to be sufficiently material to require the production of group accounts for the Council.

The Council under IFRS9 has designated its holding in one of its subsidiaries, Torbay Development Agency as an "investment in an equity instrument designated at fair value through other comprehensive income". Where the purpose of the subsidiary is primarily to provide services on behalf of the council including strategic economic development purposes, the initial and subsequent recognition of the Council's investment in its subsidiaries is at the nominal value of the shares held. Where a subsidiary company has its own subsidiary companies the investment will continue to be at the nominal value of the shares held.

The Council recognises the value of its other interests in companies, such as associates, at cost.

Other Entities

Torbay and South Devon Health and Care NHS Foundation Trust

The Council entered a "partnership agreement" with Torbay Care Trust (formerly Torbay Primary Care Trust) on the 1st December 2005. From April 2013 the Care Trust was split into a Clinical Commissioning Group (CCG) and the Torbay and South Devon Health and Care NHS Trust with the Council's agreement continuing with the latter. Subsequently from October 2015 The Torbay and South Devon Foundation Trust "acquired" the NHS Trust with the Council's agreement now with the Foundation Trust. As part of this arrangement the Council entered into a risk share agreement with the Foundation Trust and Torbay and South Devon Clinical Commissioning Group where the Council's contribution is linked to the total financial position of the Foundation Trust. The Trust are accounting for the partnership on the basis that the Council is funding the Trust to undertake delegated activities. The Trust will account for income and expenditure on the Adult Social Care functions in the appropriate service category and will account for the funding received for the Council as "providing" income. The Council will show the funding paid to the Trust for providing the delegated functions within its Income and Expenditure Account.

Better Care Fund

From April 2015 Torbay Council with the Torbay and South Devon Clinical Commissioning Group (CCG) jointly received funding as part of the Better Care Fund initiative. The majority of the Better Care Fund is a managed by a s75 pooled budget with the CCG as host — capital funding is excluded. The control of the expenditure in the pooled budget is jointly controlled between the

two bodies with any under/overspends shared equally between the two partners. Expenditure and income associated with the pooled budget are accounted for in line with contributions from the two partners in year which are assumed to be the relevant "share".

The Council receives the former "S256" fund allocation from the Better Care Fund to be used to support social care. This has been treated as income and expenditure in the Cost of Services.

The Council receives funding for adult social care from the Improved Better Care Fund. Although the funding is reported and monitored as part of the Better Care Fund with the CCG, the IBCF funding is excluded from the s75 pooled budget.

41.11 Investment Properties

Investment properties are those that are held solely to earn rentals and/or for capital appreciation. Investment properties are measured initially at cost and subsequently on an annual at fair value.

Investment properties are not depreciated. Gains and losses on revaluation are posted to the Financing and Investment Income and Expenditure line in the CIES. The same treatment is applied to gains and losses on disposal. Any net increase in value prior to the asset being classified as an investment property is held and 'frozen' in the Revaluation Reserve until the asset is disposed or reclassified.

Although since April 2018 the Council has had regard to MHCLG statutory guidance on capital investments and has only purchased properties within its Local Enterprise partnership region with regeneration as a benefit, these properties have been classified as Investment properties.

41.12 Leases

The Council's leases relate mainly to property where the Council both leases in and leases out property. The Council has considered all its leases for possible classification as finance or operating leases. The Council presumes a lease to be an operating lease unless there is evidence to the contrary and it is material to the accounts that a lease is classified as a finance lease

Leases are classified as finance leases where the terms of the lease transfer substantially all the risks and rewards incidental to ownership of the property, plant or equipment from the lessor to the lessee. All other leases are classified as operating leases.

Where a lease covers both land and buildings, the land and buildings elements are considered separately for classification. The land element is now assessed by reference to the prevailing land value in the locality of the asset. Over the five year rolling programme of valuations all land will be valued on this basis. Previously the land value was assumed to be 30% of the total value of the asset unless there was evidence to the contrary.

As Lessee: Rentals paid by the Council under operating leases are charged to the CIES as an expense of the services benefitting from use of the leased property, plant or equipment. Charges are made, if material, on a straight-line basis over the life of the lease, even if this does not match the pattern of payments.

Where the Council grants a finance lease over a property or an item of plant or equipment, the relevant asset is written out of the Balance Sheet as a disposal, with the gain/loss attributable to the difference between the carrying amount of the asset and the Council's net investment in the lease being credited/debited to the Other Operating Expenditure line in the CIES. The net investment in the lease is recognised as a lease asset in the Balance Sheet, net of any premium paid. Lease rentals receivable are apportioned between:

- a credit for the disposal of the interest in the property applied to write down the lease asset
- finance income (credited to the Financing and Investment Income and Expenditure line in the CIES).

As Lessor: Where the Council grants an operating lease over a property or an item of plant or equipment, the asset is retained in the Balance Sheet. Rental income is credited to the Other Operating Expenditure line in the CIES. Credits are made, if material, on a straight-line basis over the life of the lease, even if this does not match the pattern of payments.

41.13 Property, Plant and Equipment

Expenditure on the acquisition, creation or enhancement of Property, Plant and Equipment is capitalised on an accruals basis, provided that it is probable that the future economic benefits or service potential associated with the item will flow to the Council and the cost of the item can be measured reliably. Expenditure that maintains but does not add to an asset's potential to deliver future economic benefits or service potential (i.e. repairs and maintenance) is charged as an expense when it is incurred.

A general de-minimis limit of £25,000 is applied to recognition of expenditure on Property, Plant and Equipment. Exceptions to the de-minimis limit are made for projects or individual purchases under £25,000 where there are specific service requirements to do so e.g. school minor improvement works which are funded under Special Government Initiatives and fleet vehicle purchases.

Assets are initially measured at cost, comprising:

- the purchase price
- any costs attributable to bringing the asset to the location and condition necessary for it to be capable of operating in the manner intended by management

Capital expenditure is not recognised until 31st March therefore no depreciation is charged in year of acquisition or enhancement. Where capital expenditure has occurred the expenditure in year is deemed to have increased the current value of the asset by a "pound for pound" amount.

Where, if capital expenditure is assessed as not adding value to the asset, the corresponding value will be written off as impairment.

Certain categories of Property, Plant and Equipment are measured subsequently at current value – see policy 1 for details.

Where prices for comparable properties are available in an active market, properties are valued at market value taking into account the existing use. Where no market exists or the property is specialised, current value is measured at depreciated replacement cost.

Certain categories of PPE are measured subsequently at current value (such as surplus assets). Assets included in the Balance Sheet at current value are revalued sufficiently regularly to ensure that their carrying amount is not materially different from their current value at the year-end, but as a minimum every five years. Increases in valuations are matched by credits to the Revaluation Reserve to recognise unrealised gains.

In general within the rolling programme where an asset's gross value is a value under £25,000 this asset value will be recorded at nil. All asset valuations are carried out in accordance with the Statements of Asset Valuation Practices and Guidance notes published by RICS and CIPFA. The management of property valuations is undertaken by Paul Palmer M.R.I.C.S. who is an employee of Torbay Development Agency. All planned revaluations in a financial year will be as at 1st April of that year which results in depreciation for a year being calculated on the revalued amount. The only exception would be if the total depreciation charge for the year would be materially incorrect. Increases in valuations are matched by credits to the Revaluation Reserve to recognise unrealised gains.

Exceptionally, gains might be credited to the CIES where they arise from the reversal of a loss previously charged to a service.

Where decreases in value are identified, they are accounted for by:

- where there is a balance of revaluation gains for the asset in the Revaluation Reserve, the carrying amount of the asset is written down against that balance (up to the amount of the accumulated gains)
- where there is no balance in the Revaluation Reserve or an insufficient balance, the carrying amount of the asset is written down against the relevant service line(s) in the CIES.

The Revaluation Reserve contains revaluation gains recognised since 1 April 2007 only, the date of its formal implementation. Gains arising before that date have been consolidated into the Capital Adjustment Account.

Assets are assessed at each year-end as to whether there is any indication that items may be impaired. Where indications exist and any possible differences are estimated to be material, the recoverable amount of the asset is estimated and, where this is less than the carrying amount of the asset, an impairment loss is recognised for the shortfall. Where impairment losses are identified, they are accounted for in the same way as revaluation losses.

Depreciation is provided for on all Property, Plant and Equipment assets by the systematic allocation of their depreciable amounts over their useful lives as estimated by the Council's valuer, making an allowance for any residual value. Annual depreciation is calculated based upon the Balance Sheet value for each asset as at 1st April for that year which will include any revaluations in year.

An exception is made for assets without a determinable finite useful life (i.e. freehold land and certain Community Assets) and assets that are not yet available for use (i.e. assets under construction).

The valuation of land is determined by one of the following:-

- where the asset being valued includes a building, the land value is assumed to be 30% of the value of the asset, or a percentage as adjusted by the Valuer if they feel a different percentage is appropriate.
- where there is no building, the prevailing land value in the locality of the asset taking into account its use, is used

Over the five year rolling programme of valuations all land will be valued on the above basis.

When it becomes probable that the carrying amount of an asset will be recovered principally through a sale transaction rather than through its continuing use, it is reclassified as an Asset Held for Sale.

When an asset is disposed of or decommissioned, the carrying amount of the asset in the Balance Sheet (whether Property, Plant and Equipment or Assets Held for Sale) is written off to the Other Operating Expenditure line in the CIES against any receipts arising from the disposal as a gain or loss on disposal.

Schools Recognition

The Council's recognition (or otherwise) of the different types of school assets are as follows:

Schools Type	Land	Buildings	Test
Community	On balance sheet	On balance sheet	Council Control
Academy	Off balance sheet	Off balance sheet	Academy freehold of long lease
Foundation	On balance sheet	On balance sheet	IFRS10 – subsidiary
Voluntary Aided	Off balance sheet	On balance sheet	Substance of arrangement
Voluntary Controlled	Off balance sheet	On balance sheet	Substance of arrangement
Playing Fields	On balance sheet	n/a	Council Control

Voluntary Aided Schools and Voluntary Controlled Schools:

The land and buildings are owned by dioceses. Under IFRS10 maintained schools, including Voluntary Controlled and Voluntary Aided, meet the definition of entities controlled by the Council. Therefore all assets and liabilities of the school are recognised on the Council's balance sheet. In the absence of any lease arrangements between the diocese and governing body and based on the substance of the arrangement the assets have been recognised on the Council's balance sheet. The substance of the arrangement is that the asset has been used for school purposes for a number of years and at year end there is no expectation that the diocese will exercise its rights to take back the assets. In addition the Council is funding the school and the governing body are controlling the use of the asset as a school and are maintaining and insuring the assets.

Land owned by a diocese and used for school purposes, in the absence of lease arrangement or statutory transfer, has not been recognised as a Council asset due to the infinite life of land.

41.14 Private Finance Initiative (PFI)

As the Council is deemed to control the services that are provided under its PFI contracts, and as ownership of the property, plant and equipment will pass to the Council at the end of the contracts for no additional charge; the assets used are recognised on the Balance Sheet as part of Property, Plant and Equipment.

The original recognition of these assets at current value was balanced by the recognition of a liability for amounts due to the scheme operator to pay for the capital investment.

The amounts payable to the PFI operators each year are analysed into three elements:

- fair value of the services received during the year debited to the relevant service in the CIES.
- finance cost an interest charge on the outstanding Balance Sheet liability, debited to the Financing and Investment Income and Expenditure line in the CIES.
- payment towards liability applied to write down the Balance Sheet liability towards the PFI operator. In addition the Council makes an annual revenue provision to the Capital Adjustment Account that is equal to the annual reduction in the liability to the contractor and correspondingly reduces the Council's Capital Financing Requirement.

For the Energy From waste scheme there are two additional elements.

• deferred credit from the write down of the long term liability for the expected third party income received during the year - credited to the relevant service in the CIES, with a reversal in the MIRS to the Capital Adjustment Account.

• contingent rent - a reduction to the finance costs in year due to the impact of third party income on the total costs to the council.

Any lifecycle costs incurred by the contractor are assumed to be revenue in nature in maintaining the existing value of the asset.

Any variations of a capital nature requested and funded by the school are treated as capital expenditure and capital resources outside the PFI contract.

41.15 Provisions

Provisions are charged as an expense to the appropriate service line in the CIES where an event has taken place that gives the Council a legal or constructive obligation that probably requires settlement by a transfer of economic benefits or service potential, and a reliable estimate can be made of the amount of the obligation. Provisions are charged as the best estimate at the balance sheet date of the expenditure required to settle the obligation, taking into account relevant risks and uncertainties.

The Council is required to provide for the cost of any backdated NNDR refunds arising from appeals submitted to the Valuation Office that are successful. The Council's balance sheet only reflects the Council's 49% share of the provision.

The Council has estimated the impact of appeals submitted by 31st March 2017 using historic information; however for appeals that could be submitted after 31st March 2017 (after the national 2017 Revaluation) there is currently not enough information from the Valuation Office to enable a reliable estimate to be made therefore an estimate has been made based on an appeals percentage provided by MHCLG on the NNDR returns.

41.16 Overheads and Support Services

The Council's CIES is presented on a segmental basis in line with the Council's internal reporting. On this basis the costs of cross Council overheads and support services are accounted for within the relevant management segment and are not allocated to services. The exceptions to this are where the service is accounted for on a "ring fenced" basis such as public health, schools and harbours where the costs of support services are allocated in line with the CIPFA Service Reporting Code of Practice. The costs of a service's own management and administration are accounted for within the service segment.

COLLECTION FUND SUMMARY ACCOUNT 2018/19

This account reflects the statutory requirements for billing authorities to maintain a separate Collection Fund, which shows the transactions of the billing authority in relation to non-domestic rates and the council tax, and the way in which these have been distributed to preceptors.

Council	NNDR	Total		Council	NNDR	Total
tax £m	£m	£m		tax £m	£m	£m
	2017/18				2018/19	
(98.0)	-	-	Gross Council Tax Payable for Year	(104.5)	-	-
22.2	-	-	Reduced Assessments	23.1	-	-
(75.8)	(31.3)	(107.1)	Council Tax & NNDR Receivable	(81.4)	(33.1)	(114.5)
			Expenditure:			
			Precepts and Demands			
7.8	0	7.8	Police and Crime Commissioner for Devon and Cornwall	8.4	-	8.4
3.5	0.3	3.8	Devon & Somerset Fire & Rescue Authority	3.8	0.3	4.1
0	15.2	15.2	DCLG, (Central Government)	-	-	-
60.9	14.9	75.8	Torbay Council's Own Demand (Including Brixham Town Council)	65.8	30.4	96.2
72.2	30.4	102.6	Total Precepts and Demands	78.0	30.7	108.7
0	0.2	0.2	Cost of Collection Allowance	-	0.2	0.2
			Distribution of Previous Years Estimated Surplus/(Deficit);			
0.3	0	0.3	Police and Crime Commissioner for Devon and Cornwall	0.3	-	0.3
0.1	0	0.1	Devon & Somerset Fire & Rescue Authority	0.1	-	0.1
0	(0.1)	(0.1)	DCLG, (Central Government)	-	(0.4)	(0.4)
2.2	0	2.2	Torbay Council	2.1	(0.4)	1.7
2.6	(0.1)	2.5	Total Distribution of previous year's Surplus/(Deficit)	2.5	(0.8)	1.7
			Bad and Doubtful Debts/Appeals			
0.8	0.3	1.1	Write Offs	0.7	0.4	1.1
0.5	0.2	0.7	Impairment for Uncollectable debt	0.5	0.2	0.7
0	0.6	0.6	Provision for Appeals	-	2.3	2.3
1.3	1.1	2.4	Total Bad & Doubtful Debt and Appeals	1.2	2.9	4.1
76.1	31.6	107.7	Total Expenditure			
0.3	0.3	0.6	(Surplus)/Deficit for Year	0.3	(0.1)	0.2
			Movement of Collection Fund Balance			
(2.6)	0.5	(2.1)	Balance brought forward as at 1st April	(2.3)	0.8	(1.5)
0.3		0.6	(Surplus)/Deficit for Year	0.3	(0.1)	0.2
(2.3)	0.8	(1.5)	Balance carried forward as at 31st March	(2.0)	0.7	(1.3)
			Balance Attributable to major precepting bodies			
(0.3)	0	(0.3)	Police and Crime Commissioner for Devon and Cornwall	(0.2)	-	(0.2)
(0.2)	0	(0.2)	Devon & Somerset Fire & Rescue Authority	(0.1)	-	(0.1)
0		0.4	Central Government	-	-	-
(1.8)		(1.4)	Torbay Council	(1.7)	0.7	(1.0)
. ,	1	. ,	Balance carried forward at 31st March			. ,

2018/19 Statement of Accounts for the year ended 31st March 2019 – Supplementary Financial Statement (Collection Fund)

NOTES TO THE COLLECTION FUND SUMMARY ACCOUNT

These notes represent the statutory requirement for a billing Council to maintain a separate Collection Fund. The accounts are consolidated with the Council's main accounts. In its Balance Sheet the Council includes the disaggregated amounts for the Major Precepting Bodies within its current assets and liabilities. The surplus attributable to Torbay Council has been treated as a credit on the Collection Fund Adjustment Account.

In addition to the statutory Collection Fund Statement, the Council in its Income & Expenditure account now reflects, as income in year, its share, based on precepting values, of the year end Collection Fund position. The Council on its balance sheet reflects its share of year end assets (arrears and impairment) and liabilities (prepayments) attributable to the Collection Fund. The balance is shown in the accounts of the individual precepting bodies.

Brixham Town Council, a local precepting authority, 'precepts' on Torbay Council as a billing authority to fund its activities, the precept for 2018/19 was £0.281m (£0.254m in 2017/18) and is received from council taxpayers in the town council's area. This precept is included in Torbay Council's demand on the collection fund.

A) Council Tax Base 2018/19

The number of dwellings Band D equivalent for 2018/19 is required for the setting of the Council Tax. It is calculated prior to the start of the financial year by using the number of dwellings on the valuation list adjusted to set the number of chargeable dwellings per band. This is then adjusted for an appropriate level of reduced assessments (discounts) prior to the number of dwellings in each band being put in a ratio compared to Band D. For further details on this please see "Council Tax Base 2018/19" report from the Council meeting in December 2017.

For Council tax purposes the number of domestic properties in each band converted to a Band D equivalent for **2018/19** was as follows:

Valuation Band	on Ratio to Amount payable by all council tax Additional amount payable Band D payers payers resident in the Br Council area						rixham Town
		No Dwellings in valuation list	No of Dwellings Band D Equivalent	Average Council Tax Per Dwelling £	No Dwellings in valuation list	No of Dwellings Band D Equivalent	Average Council Tax Per Dwelling £
А	6/9	13,349	5,195	1,154.45	1,418	551	31.18
В	7/9	17,374	9,857	1,346.87	2,246	1,270	36.38
С	8/9	16,397	11,827	1,539.28	2,477	1,765	41.57
D	1	10,149	8,972	1,731.69	1,574	1,343	46.77
Е	11/9	5,044	5,656	2,116.51	671	741	57.16
F	13/9	2,338	3,128	2,501.33	330	431	67.56
G	15/9	1,219	1,897	2,886.15	95	148	77.95
Н	2	107	203	3,463.58	6	5	93.54
TOTAL		65,977	46,735		8,817	6,254	
	ance for No 1% (4.0% 20	n Collection 017/18)	(1,869)			(250)	
TAX	BASE 20	18/19	44,865.89	(44,049.22 17/18)	6,004.42		(5,900.83 17/18)
Band D Council Tax (excluding Brixham Town Council precept)				1,731.69 (1,634.78 17/18)	(includ	Council Tax ding Brixham uncil precept)	1,778.46 (1,677.82 17/18)

B) Income from Business Rates

Under the arrangements for uniform business rates, the Council collects non-domestic rates for its area, which are based on local rateable values multiplied by a uniform rate. The total rateable value as at 31st March 2019 was £93.5m (2017/18: £93.0m).

In line with the Local Government Act 2003, from 1st April 2005, there are two multipliers, the small business non-domestic rating multiplier, which is applicable to those that qualify for the small business relief; and the non-domestic rating multiplier, which includes the supplement to pay for small business relief. The small business non-domestic rating multiplier for 2018/19 was 48.0 pence per pound of rateable value and the non-domestic rating multiplier was 49.3 pence per pound.

In April 2013 the NNDR retention scheme was introduced with Councils now responsible for a percentage share of all transactions in relation to NNDR income in their area. This to include movement up and down in NNDR income, (up to a safety net), which includes the payment of any outstanding NNDR appeals as at 31st March 2019 that have not yet been determined by the valuation office. In 2018/19, due to the 100% BRR Pilot, Torbay Council as a unitary authority is responsible for 99% of the NNDR income and Devon and Somerset Fire authority 1%.

Group Accounts

These group accounts which consist of four primary statements are provided in addition to the notes to the Accounting statements in the "single entity" Statement of Accounts

Notes have been omitted as there are no material differences to the disclosures already made apart from a note for group property, plant and equipment.

Generally, the accounting policies for the Group accounts are the same as those applied to the single entity financial statements, except for the following policies which are specific to the Group accounts:

A subsidiary is an entity which the Council controls through the power to govern their financial and operating polices so as to obtain benefits from the entities' activities. Control is usually presumed where the Council owns more than half the voting power of an entity (either directly or through other subsidiaries). However, this is not a defining criterion; the Council can have more than half the voting power but exceptionally not be in control and powers other than voting rights may grant control where the Council has less than half the voting power.

An associate is an entity for which the Council is an investor that has significant influence. Significant influence is the power to participate in the financial and operating policy decisions of the investee (stopping short of control or joint control). It is presumed that holding 20% of the voting power of an investee (either directly or indirectly) brings significant influence but this presumption can be rebutted. It is possible for significant influence to be exerted where an investor has less than 20% of the voting power or where another party has majority ownership.

In accordance with the above policy, group relationships have been determined as follows:

Entity	Torbay Owners	ship	Company Type
TOR2	19.99%		Associate
Careers SW (excludes IAS19)	25%		Joint Venture
Oldway Mansion Management Compan	y 100%		Subsidiary (not material)
Torbay Housing Company Group of C	Companies: (not	trading	in 2018/19)
Torbay Housing Company	100%		Subsidiary, Parent of Group
Torbay Housing Development Company	′	100% \$	Subsidiary of Torbay Housing Co.
Torbay Housing Rental Company		100% \$	Subsidiary of Torbay Housing Co.
TDA Group of Companies:			
TEDC Ltd	100%		Subsidiary, Parent of Group
TDA Subsidiary Companies:-			
Complete Facilities Management Service	es Ltd	100%	Subsidiary of TEDC Ltd
KAH Holding Company		100%	Subsidiary of TEDC Ltd (not trading)
Business Centres South West Ltd		100%	Subsidiary of TEDC Ltd (not trading)

The grounds for exclusion from consolidation of certain entities (individually and in aggregate) are not material to the true and fair view of the financial statements or to the understanding of users.

The Group accounts have been prepared using the Group accounts requirements of the 2018/19 Code. Companies or other reporting entities that are under the ultimate control of the Council have been included in the Council's Group accounts, to the extent that they are material to the users of the financial statements in relation to their ability to see the complete economic activities of the Council and its exposure to risk through interests in other entities and participation in their activities.

Subsidiaries have been consolidated by adding like items of assets, liabilities, reserves, income and expenses together on a line by line basis eliminating intra-group balances and transactions in full

Associates and Joint Ventures have been consolidated using the equity method. Where an Associate or Joint Ventures has negative net equity these are recorded as nil value in the Group Accounts.

Group Movement in Reserves Statement

This statement shows the movement in the year on the different reserves held by the Group, analysed into "usable reserves" and other reserves.

2017/18	General Fund Balance	Earmarkd General Fund Reserves	Sub Total Revenue Reserves	Capital Receipts Reserve	Capital Grants Unapplied Account	Total Usable Reserves	Unusable Reserves	Total Council Reserves	Council share of Group	Total Group Reserves
	£m	£m Note 10	£m	£m Note 9	£m Note 9	£m Note 25	£m Note 26	£m	£m	£m
Balance at 31st March 2017 brought forward	4.6	23.0	27.6	2.1	7.2	36.9	(46.5)	(9.6)	0	(9.6)
Movement in Reserves during 2017/18										
Surplus or (deficit) on provision of services (accounting basis)	(26.2)	-	(26.2)	-	-	(26.2)	-	(26.2)	(0.2)	(26.4)
Other Comprehensive Expenditure and Income (see C I&E Statement)	-	-	-	-	-	-	39.3	39.3	1.2	40.5
Total Comprehensive Expenditure and Income	(26.2)	-	(26.2)	-	-	(26.2)	39.3	13.1	1.0	14.1
Actiustments between accounting basis & funding basis under regulations (Note 9)	28.3	-	28.3	0.7	1.9	30.9	(30.9)	0	0	0
ANJustments between Group Accounts and Typhay accounts	0	0	0	0	0	0	0	0	(0.6)	(0.6)
Net Increase/Decrease before Transfers to Earmarked Reserves	2.1	0	2.1	0.7	1.9	4.7	8.4	13.1	0.4	13.5
Transfers (to)from Earmarked Reserves (Note 10)	(2.1)	2.1	0	-	-	0	-	0	0	0
Increase/(Decrease) in Year	0	2.1	2.1	0.7	1.9	4.7	8.4	13.1	0.4	13.5
Balance at 31st March 2018 carried forward	4.6	25.1	29.7	2.8	9.1	41.6	(38.1)	3.5	0.4	3.9

2018/19	General Fund Balance	Earmarkd General Fund Reserves	Sub Total Revenue Reserves	Capital Receipts Reserve	Capital Grants Unapplied Account	Total Usable Reserves	Unusable Reserves	Total Council Reserves	Council share of Group	Total Group Reserves
	£m	£m Note10	£m	£m Note 9	£m Note 9	£m Note 25	£m Note 26	£m	£m	£m
Balance at 31st March 2018 brought forward	4.6	25.1	29.7	2.8	9.1	41.6	(38.1)	3.5	0.4	3.9
Movement in Reserves during 2018/19										
Surplus or (deficit) on provision of services (accounting basis)	(6.0)	0	(6.0)	0	0	(6.0)	0	(6.0)	(0.1)	(6.1)
Other Comprehensive Expenditure and Income (see C I&E Statement)	0	0	0	0	0	0	30.3	30.3	0.2	30.5
Total Comprehensive Expenditure and Income	(6.0)	0	(6.0)	0	0	(6.0)	0	24.3	0.1	24.4
Adjustments between accounting basis & funding basis under regulations (Note 9)	9.0	0.2	9.2	(2.0)	(0.4)	6.8	(6.8)	0	0	0
Adjustments between Group Accounts and Prbay accounts	0	0	0	0	0	0	0	0	0	0
Net Increase/Decrease before Transfers to Earmarked Reserves	3.0	0.2	3.2	(2.0)	(0.4)	0.8	23.5	24.3	0.1	24.4
Transfers (to)from Earmarked Reserves (Note 10)	(3.0)	3.0	0	0	0	0	0	0	0	0
lမ်ာrease/(Decrease) in Year	0	3.2	3.2	(2.0)	(0.4)	0.8	23.5	24.3	0.1	24.4
Balance at 31st March 2019 carried forward	4.6	28.3	32.9	0.8	8.7	42.4	(14.6)	27.8	0.5	28.3

Group Comprehensive Income and Expenditure Statement

This statement shows the accounting cost in the year of providing the Group's services in accordance with generally accepted accounting practices.

2017/18						2018/19	
Gross Exp Restated	Gross Income Restated	Net Exp Restated	Services	Note	Gross Exp	Gross Income	Net Exp
£m	£m	£m			£m	£m	£m
48.4	(10.5)	37.9	Adult's Services		50.9	(12.8)	38.1
92.0	(50.1)	41.9	Children's Services		92.3	(48.9)	43.4
79.8	(70.3)	9.5	Corporate Services		76.2	(66.5)	9.7
11.0	(13.6)	(2.6)	Finance		4.8	(10.4)	(5.6)
43.8	(18.5)	25.3	Place		44.8	(23.7)	21.1
9.9	(0.5)	9.4	Public Health		9.4	(0.3)	9.1
7.0	(3.9)	3.1	TEDC Ltd Group		7.6	(4.5)	3.1
291.9	(167.4)	124.5	Cost Of Services		286.0	(167.1)	118.9
0.9	(1.1)	(0.2)	Other Operating Income & Expenditure		1.2	(1.2)	0
7.1	0	7.1	Transfer of schools to academies		0	0	0
21.4	(8.1)	13.3	Financing and Investment Income and Expenditure		20.4	(13.2)	7.2
3.9	(122.3)	(118.4)	Taxation and Non-Specific Grant Income and expenditure		2.8	(122.9)	(120.1)
325.2	(298.9)	26.3	(Surplus)/Deficit on Provision of Services		310.4	(304.4)	6.0
0	0	0	Share of surplus or deficit on the provision of serves by joint ventures and associates		0	0	0
0.1	0	0.1	Tax Expenses of Group Companies		0.1	0	0.1
325.3	(298.9)	26.4	Group (Surplus)/Deficit		310.5	(304.4)	6.1
		(17.0)	(Surplus)/Deficit on revaluation on Non Current Assets (PPE)				(20.2)
		3.8	Impairment losses on non current assets charged to the revaluation reserve				4.1
		(26.8)	Remeasurement of net defined pension liabilities				(14.4)
		(0.5)	Council share of OCIE of Joint Venture and Associates				0
		(40.5)	Other Comprehensive Income and Expenditure				(30.5)
		(14.1)	Total (Surplus)/Deficit in Comprehensive Income and Expenditure				(24.4)

Group Balance Sheet

The Balance Sheet shows the value of the assets and liabilities recognised by the Group at 31 March 2018. The net assets of the Group are matched by Group reserves.

31st March			31st March 2019
2018 £m		Note	£m
304.2	Property, Plant & Equipment	G1	329.3
32.3	Heritage Assets		32.6
115.4	Investment Property		148.7
0.6	Intangible Assets		0.5
5.0	Long Term Investments		4.9
10.5	Long Term Debtors		10.3
468.0	Long Term (Non Current) Assets		526.3
53.8	Short Term Investments		51.9
0.4	Assets Held for Sale		0.3
0.1	Inventories		0.1
25.2	Short Term Debtors		22.1
7.8	Cash and Cash Equivalents		3.2
87.3	Current Assets		77.6
(5.6)	Short Term Borrowing		(4.0)
(2.3)	Other Short Term Liabilities		(2.2)
(27.5)	Short Term Creditors (inc Receipts in Advance)		(26.6)
(1.2)	Capital Grants/Contributions: Receipts in Advance		(4.0)
(2.0)	Provisions		(4.1)
(0.9)	Cash and Cash Equivalents		(0.5)
(39.5)	Current Liabilities		(41.4)
31st March 2018			31st March 2019
£m			£m
(4.6)	Long Term Creditors		(4.5)
(0.1)	Provisions		(0.1)
(269.7)	Long Term Borrowing		(302.2)
(45.9)	Other Long Term Liabilities		(41.8)

(190.8)	Pension Liability	(183.6)
(8.0)	Receipts in Advance	(2.0)
(511.9)	Long Term Liabilities	(534.2)
3.9	Net Assets/Liabilities	28.3
42.0	Usable reserves	42.9
(38.1)	Unusable Reserves	(14.6)
3.9	Total Reserves	28.3
M Phillips Chief Finance Of 31 May 2019	ficer	

Group Cash Flow Statement

The cash flow statement shows the changes to cash and cash equivalents of the Group during the reporting period. The statement shows how the Group generates and uses cash and cash equivalents by classifying cash flows as operating, investing and financing activities.

20	017/18			2018/19		
£m	£m		note	£m	£m	
	(26.0)	Net surplus or (deficit) on the provision of services,			(6.1)	
43.3		Adjustments to net surplus or deficit on the provision of services for non cash movements		34.1		
(8.7)		Adjustments for items included in the net surplus or deficit on the provision of services that are investing and financing activities including proceeds of investments and disposal of assets		(10.4)		
0.1		Taxation		(0.1)		
	8.7	Net cash inflows/(Outflow) from Operating Activities			17.5	
	(120.6)	Investing Activities:			(49.6)	
	117.9	Financing Activities			27.9	
	6.0	Net increase or (decrease) in cash and cash equivalents			(4.2)	
201	7/18			201	8/19	
	£m	Cash and Cash Equivalents	Notes	£	m	
0	.9	Cash and cash equivalents * at the beginning of the reporting period		6.9		
6	5.9	Cash and cash equivalents at the end of the reporting period		2.7		
6.0		Net increase or (decrease) in cash and cash equivalents		(4.2)		

Note to the Group Accounts Core Statements

Note G1 – Property, Plant and Equipment

TDA Group property consists mainly of property held for regeneration purposes including Cockington Court and Craft Studios. Lymington Road Innovation Centre, Bishop's Place, Vaughan Parade, Kings Ash House, Rea Barn and a number of industrial units.

Part		2017/18				2018/19)	
Cost or Valuation 355.4 8.1 363.5 As at 1st April 357.9 7.8 365.7	Torbay Council	TDA Group	Total Group		Torbay Council	TDA Group	Total Group	
355.4 8.1 363.5 As at 1st April 357.9 7.8 365.7 15.9	£m	£m	£m		£m	£m	£m	
15.9				Cost or Valuation				
8.1	355.4	8.1	363.5	As at 1 st April	357.9	7.8	365.7	
11.3	15.9		15.9		26.2	0.1	26.3	
recognised in the Surplus/Deficit on the Provision of Services (6.1) (0.1) (6.2) (7.8) (0.2) (8.0) Derecognition – Disposals (1.5) 0 (1.5) (0.4) 0 (0.4) Assets reclassified (to)/from Held for Sale (0.1) 0 (0.1) (0.1) 0 (0.1) 0 (0.1) 0 (0.1) 0 (0.1) 0 (1.2) 0				recognised in the Revaluation Reserve	11.3	0	11.3	
(0.4) 0 (0.4) Assets reclassified (to)/from Held for Sale (0.1) 0 (0.1) 0.1 0 0.1 Other movements in Cost or Valuation (1.2) 0 (1.2) 357.9 7.8 365.7 As at 31st March 386.5 7.8 394.3 Accumulated Depreciation and Impairment (57.5) (0.3) (57.8) As at 1st April (61.2) (0.3) (61.5) (9.5) 0 (9.5) Depreciation charge (10.1) 0 (10.1) 3.6 0 3.6 Depreciation written out to the Revaluation Reserve Revaluation Increases/ (decreases) recognised in the Surplus/Deficit on the Provision of Services 0.4 0 0.4 Derecognition – Disposals 0.9 0 0.9	(13.4)	(0.1)	(13.4)	recognised in the Surplus/Deficit on the	(6.1)	(0.1)	(6.2)	
0.1 0 0.1 Other movements in Cost or Valuation (1.2) 0 (1.2) 357.9 7.8 365.7 As at 31st March 386.5 7.8 394.3 Accumulated Depreciation and Impairment (57.5) (0.3) (57.8) As at 1st April (61.2) (0.3) (61.5) (9.5) 0 (9.5) Depreciation charge (10.1) 0 (10.1) 3.6 0 3.6 Depreciation written out to the Revaluation Reserve 3.7 0 3.7 1.8 0 Revaluation Increases/ (decreases) 2.0 0 2.0 1.8 1.8 recognised in the Surplus/Deficit on the Provision of Services 0.9 0 0.9 0.4 0 0.4 Derecognition – Disposals 0.9 0 0.9 0 0 Other movements in Depreciation and Impairment 0 0 0 0 (61.2) (0.3) (61.5) As at 31st March (64.7) (0.3) (65.0) <td colspan<="" td=""><td>(7.8)</td><td>(0.2)</td><td>(8.0)</td><td>Derecognition – Disposals</td><td>(1.5)</td><td>0</td><td>(1.5)</td></td>	<td>(7.8)</td> <td>(0.2)</td> <td>(8.0)</td> <td>Derecognition – Disposals</td> <td>(1.5)</td> <td>0</td> <td>(1.5)</td>	(7.8)	(0.2)	(8.0)	Derecognition – Disposals	(1.5)	0	(1.5)
357.9 7.8 365.7 As at 31st March 386.5 7.8 394.3	(0.4)	0	(0.4)	Assets reclassified (to)/from Held for Sale	(0.1)	0	(0.1)	
357.9 7.8 365.7 As at 31st March 386.5 7.8 394.3	0.1	0	0.1	Other movements in Cost or Valuation	(1.2)	0	(1.2)	
Impairment (57.5) (0.3) (57.8) As at 1st April (61.2) (0.3) (61.5)	357.9	7.8	365.7	As at 31st March		7.8		
(57.5) (0.3) (57.8) As at 1st April (61.2) (0.3) (61.5) (9.5) 0 (9.5) Depreciation charge (10.1) 0 (10.1) 3.6 0 3.6 Depreciation written out to the Revaluation Reserve 3.7 0 3.7 1.8 0 Revaluation Increases/ (decreases) recognised in the Surplus/Deficit on the Provision of Services 2.0 0 2.0 0.4 0 0.4 Derecognition – Disposals 0.9 0 0.9 0 0 Other movements in Depreciation and Impairment 0 0 0 (61.2) (0.3) (61.5) As at 31st March (64.7) (0.3) (65.0) Net Book Value:- 297.9 7.7 305.6 As as 31st March (prior year) 296.7 7.5 304.2								
3.6 0 3.6 Depreciation written out to the Revaluation Reserve 3.7 0 3.7	(57.5)	(0.3)	(57.8)	-	(61.2)	(0.3)	(61.5)	
3.6 0 3.6 Depreciation written out to the Revaluation Reserve 3.7 0 3.7 1.8 0 Revaluation Increases/ (decreases) recognised in the Surplus/Deficit on the Provision of Services 2.0 0 2.0 0.4 0 0.4 Derecognition – Disposals 0.9 0 0.9 0 0 Other movements in Depreciation and Impairment 0 0 0 (61.2) (0.3) (61.5) As at 31st March (64.7) (0.3) (65.0) Net Book Value:- 297.9 7.7 305.6 As as 31st March (prior year) 296.7 7.5 304.2	(9.5)	0	(9.5)	Depreciation charge	(10.1)	0	(10.1)	
1.8 1.8 recognised in the Surplus/Deficit on the Provision of Services 2.0 0 2.0 0.4 0 0.4 Derecognition – Disposals 0.9 0 0.9 0 0 Other movements in Depreciation and Impairment 0 0 0 (61.2) (0.3) (61.5) As at 31st March (64.7) (0.3) (65.0) Net Book Value:- 297.9 7.7 305.6 As as 31st March (prior year) 296.7 7.5 304.2	3.6	0				0	3.7	
0 0 0 Other movements in Depreciation and Impairment 0 0 0 0 (61.2) (0.3) (61.5) As at 31st March (64.7) (0.3) (65.0) Net Book Value:-	1.8	0	1.8	recognised in the Surplus/Deficit on the	2.0	0	2.0	
0 Impairment 0 0 0 0 0 0 0 0 0 0 0 0 0 0 0 0 0 0 0	0.4	0	0.4	Derecognition – Disposals	0.9	0	0.9	
(61.2) (0.3) (61.5) As at 31st March (64.7) (0.3) (65.0) Net Book Value:- 297.9 7.7 305.6 As as 31st March (prior year) 296.7 7.5 304.2	0	0	0		0	0	0	
297.9 7.7 305.6 As as 31st March (prior year) 296.7 7.5 304.2	(61.2)	(0.3)	(61.5)	·	(64.7)	(0.3)	(65.0)	
				Net Book Value:-				
296.7 7.5 304.2 As at 31 st March (end of year) 321.8 7.5 329.3	297.9	7.7	305.6	As as 31st March (prior year)	296.7	7.5	304.2	
	296.7	7.5	304.2	As at 31st March (end of year)	321.8	7.5	329.3	

Torbay Council 2018/19 Statement of Accounts for the year ended 31st March 2019 – Group Accounts
ANNUAL GOVERNANCE STATEMENT 2018/19

ANNUAL GOVERNANCE STATEMENT FOR THE FINANCIAL YEAR 2018/2019

Explanatory Note

Torbay Council's governance arrangements changed on 2 May 2019 with the election of the new Council and the move to a Leader and Cabinet model of governance. This Annual Governance Statement covers the Financial Year 2018/2019 during which the Council operated an Elected Mayor model of governance. Therefore, whilst this Annual Governance Statement covers significant governance issues up to the date of approval of the Statement of Accounts, the governance system described throughout is that which was in place during the 2018/2019 financial year.

Scope of responsibility

Torbay Council is responsible for ensuring that its business is conducted in accordance with the law and proper standards, and that public money is safeguarded, properly accounted for and used economically, efficiently and effectively. Torbay Council also has a duty under the Local Government Act 1999 to make arrangements to secure continuous improvement in the way in which its functions are exercised, having regard to a combination of economy, efficiency and effectiveness.

In discharging this overall responsibility, the Council is also responsible for putting in place proper arrangements for the governance of its affairs, facilitating the effective exercise of its functions, which includes arrangements for the management of risk.

Torbay Council has approved and adopted a code of corporate governance, which is consistent with the principles of the CIPFA/SOLACE Framework *Delivering Good Governance in Local Government*. The code is included in the Council's Constitution which is available on the Council's website at http://www.torbay.gov.uk/DemocraticServices/ieListMeetings.aspx?Cld=458&info=1

This statement explains how Torbay Council has complied with the code and also meets the requirements of the Accounts and Audit (England) Regulations 2015 in relation to the publication of a statement on internal control.

The purpose of the governance framework

The governance framework comprises the systems, processes, culture and values, by which the authority is directed and controlled, and its activities through which it accounts to, engages with and leads the community. It enables the authority to monitor the achievement of its strategic objectives and to consider whether those objectives have led to the delivery of appropriate, cost effective services.

The system of internal control is a significant part of that framework and is designed to manage risk to a reasonable level rather than to eliminate all risk of failure to achieve policies, aims and objectives; it can, therefore, only provide reasonable and not absolute assurance of effectiveness. The system of internal control is based on

an ongoing process designed to identify and prioritise the risks to the achievement of Torbay Council's policies, aims and objectives, to evaluate the likelihood of those risks being realised and the impact should they be realised, and to manage them efficiently, effectively and economically.

The governance framework has been in place at Torbay Council throughout the year ending 31 March 2019. As set out in the Explanatory Note, the governance framework from 2 May 2019 up to the date of approval of the statement of accounts was based on a Leader and Cabinet model.

The Governance Framework

The Constitution

The Constitution sets out the main elements of the governance framework of Torbay Council, in particular how decisions are made and the procedures which are followed to ensure that these are efficient and transparent and that decision makers are accountable to local people. It explains that (for the 2018/2019 financial and municipal years) the Council is made up of the Elected Mayor and 36 Councillors who, together, are responsible for approving the Council's Budget and Policy Framework. The Elected Mayor was responsible for decisions which are consistent with the Budget and Policy Framework and was supported by Executive Lead Members who oversaw and advised on specific areas. Matters outside the Budget and Policy Framework have to be referred to the Council for decision.

The Constitution includes Standing Orders, Financial Regulations and the Scheme of Delegated Powers and is available on the Council's website. It is underpinned by Codes of Conduct for Members and Employees and a range of local protocols. The Constitution includes the Council's Code of Corporate Governance.

The Overview and Scrutiny Board is responsible for the overview and scrutiny function of the Council. It assists in the development of policy and holds decision makers to account. In addition, any five members of the Council can "call-in" executive decisions to the Overview and Scrutiny Board for further debate.

The Audit Committee is responsible for all internal and external audit matters, treasury management as well as monitoring the effective development and operation of performance and risk management and corporate governance in the Council. It meets on a bi-monthly basis.

The Standards Committee's remit includes the conduct of members and investigating complaints in respect of individual members. The Standards Committee promotes and embeds ethical standards for members.

Some regulatory functions remain the responsibility of the Council rather than the Elected Mayor and most of these are delegated to a small number of committees appointed annually by the Council.

All members are inducted into the importance and processes of good governance and have informal and, if required, formal ways of raising governance issues with the

Chief Executive, Monitoring Officer, Chief Finance Officer and the Senior Leadership Team.

The Corporate Plan and Decision-making

Included within the Policy Framework is the Council's Corporate Plan which is the main strategic document under which all other Policy Framework documents sit. The Delivery Plans associated with the Corporate Plan continue to be delivered. The Council also has a Medium Term Resource Plan which is reviewed on an on-going basis to take into account new information and changed circumstances. Both of these documents provide a framework for planning and monitoring resource requirements.

The Council's Transformation Programme continued to be delivered during 2018/2019. This aims to ensure that the ambitions within the Council's Corporate Plan are met whilst seeking to maximise efficiencies, income and savings (in accordance with the requirements of the Medium Term Resource Plan) and create service resilience. The Elected Mayor's Policy Development and Decision Groups received reports and made recommendations to him on Executive decisions. The Elected Mayor then, in the majority of cases, took those decisions at meetings of the Policy Development and Decision Group. All reports to members include sections on the financial and legal implications and the risks of the proposed decision. Prior to publication, these reports are cleared by the Chief Executive, Chief Finance Officer and the Monitoring Officer or one of their senior staff.

All meetings of the council and its committees are open to the public but a small number of matters are considered in private when the press and public are formally excluded from meetings. It is the Council's objective to keep these private matters to a minimum with only those elements of reports that are considered exempt from publication being included within appendices. This aims to ensure open and transparent decision making is undertaken at all times.

The Member Development Programme provides a structured approach to member development to support members in their roles. In addition to the Personal Development Plans, Members have the opportunity to have a one to one Councillor Development discussion with their Group Leader. The purpose of these reviews is to discuss each member's progress and how they can contribute in meeting the Council's priorities.

Community and Service User Engagement

There are a number of Community Partnerships across Torbay which provide an opportunity for people who live or work in those parts of Torbay to discuss issues of common concern, influence the way in which services are provided and improve their local area.

In developing proposals for service change, consultation with service users and the public is undertaken. In particular, the impact on vulnerable groups and those with characteristics protected under the Equality Act 2012 is assessed and documented in

Equality Impact Assessments which are considered by decision-makers prior to decisions being made.

Partnership Working

The Torbay Strategic Partnership (known as Torbay Together) has continued to meet regularly throughout the year and the partnership, which consists of public, private and voluntary sector organisations, has continued to seek ways to deliver "Your Torbay, Your Future" which sets out the Partnership's vision for Torbay in the future.

The Health and Wellbeing Board and the Community Safety Partnership provide forums where multi-agency issues which impact on the Torbay population can be debated. Safeguarding Boards are also in place for both children and adults.

The Council owns (either in its own right or with partners) a number of companies, namely the Torbay Economic Development Company (TDA), TOR2, Careers South West and Torbay Housing Company Ltd. The Council has representatives on the Boards of these companies together with a number of reserved matters which are set out in the Articles of Association and Memorandum of Understanding.

Performance and monitoring arrangements are in place in respect of service specific partnerships such as the Torbay and South Devon NHS Foundation Trust and the Torbay Coast and Countryside Trust.

The Council is a member of the Heart of the South West Joint Committee (a partnership across all of the local authorities in Devon and Somerset plus the national park authorities, the Local Enterprise Partnership and the Clinical Commissioning Groups) which will be delivering the Productivity Strategy for the region and maximising the opportunities for Government funding in Devon and Somerset. In addition, the Council is working with partners on the Wider Devon Sustainability and Transformation Plan and the Improved Better Care Fund. From 1 June 2019 the Council entered into a contractural relationship with Plymouth City Council for a Joint Director of Children's Services.

Performance and Risk Management

The Council records performance information using performance-reporting software called SPAR.net. The Senior Leadership Team continuously monitors the Council's performance and risks and receives formal updates on a quarterly basis. These updates were shared with the Elected Mayor and Executive, Group Leaders and the Audit Committee. Any areas of concern are highlighted and appropriate corrective action will be considered, scrutinised and monitored. The Council uses a range of benchmarking information to measure performance against comparators and to identify authorities from whom the Council could learn.

The Senior Leadership Team is responsible for the implementation and monitoring of the Performance and Risk Framework. A Strategic Risk Register is maintained which identifies strategic risks facing the Authority together with clearly identified measures for mitigation. Directors and Executive Heads are responsible for managing risk within their Business Units.

Senior Management

The **Head of the Paid Service** is the Chief Executive who is responsible and accountable to the Council for all aspects of operational management.

The Head of Finance is the **Chief Financial Officer.** He has direct access to all members, the Chief Executive and senior officers of the Council. He works with Directors and Assistant Directors to identify any financial issues which may require management action. Regular discussions were held with the Elected Mayor who was the Executive Member with responsibility for finance. The Chief Financial Officer has responsibility for ensuring the Council operates secure and reliable financial and accounting systems.

Members are briefed on key financial issues with revenue and capital budget monitoring reports being considered by the Overview and Scrutiny Board and the Council on a regular basis. The Council agrees the Treasury Management Strategy on an annual basis on the recommendation of the Audit Committee.

The Director of Corporate Services is the **Monitoring Officer**. She is responsible to the Council for ensuring that agreed procedures and protocols are followed and that all applicable Statutes and Regulations are complied with.

The Head of the Paid Service, Chief Financial Officer and Monitoring Officer meet regularly to ensure that appropriate governance arrangements are in place.

Officers in politically restricted posts and those responsible for negotiating contracts are required to register their personal interests.

Training and Information

The Torbay Managers Forum meets on a quarterly basis enabling all managers to be briefed on current issues, reflect on achievements and engage in the development of action plans, ensuring that best practice across the Authority is shared and that plans for the future are collectively owned. Events known as "Connect" are routinely held which are open for all members of staff to attend to share their views with the Chief Executive and members of the Senior Leadership Team. The Elected Mayor also held Mayoral Connect Forums to enable members of staff to hear directly from him and to share their views with him.

A focussed forum for Managers called the Extended Leadership Team (ELT) has been established, so as to provide for even greater communication and opportunities for empowerment throughout the organisation. A member of ELT attends all Senior Leadership Team meetings.

Internal communication approaches are in place to ensure all staff are aware of issues and new policies and practices. Newsletters and daily updates are sent to all

staff to advise them of relevant information, HR policy and legislation changes. Learning and Development courses that are available and support for staff are also included within these.

There is a positive working relationship with Trades Unions through quarterly formal meetings and informal meetings with the Director of Corporate Services, and consultation where appropriate.

The Council's intranet contains a range of policies, procedures and guidance for all staff including i-Learn training modules, Information Governance Policies, Code of Conduct, Freedom of Information Policy, Data Protection Policy and the Corporate Plan and Constitution. Human Resources (HR) Policies are available to all staff via the MyView web platform.

The Council has a Counter Fraud and Corruption Policy which is reviewed regularly and has been communicated to all staff and is available on the Council's Intranet.

Corporate training needs are identified through the Senior Leadership Team. The Council has strongly supported staff development, particularly through programmes such as the Institute of Leadership and Management to develop Team Leaders and Managers.

Change management training has been communicated to all staff, including senior management, to support their understanding and implementation of change. Coaching and counselling are also offered as an additional means of support to individuals.

The Corporate Induction module on i-Learn signposts and informs new employees about the range of policies and procedures they need to be aware of, including the Code of Conduct, Information Governance, Acceptable Behaviour, Driver's Policy and Handbook and Whistleblowing Policies. Managers are responsible for local induction arrangements with corporate induction courses being run on a regular basis.

Customer Feedback, Whistleblowing and Prevention of Fraud

The Council has a customer feedback recording, tracking and reporting system to which all staff have access via the Intranet. The system captures compliments, complaints, queries, enquiries and Local Government Ombudsman complaints. Letters from Members of Parliament as well as enquiries made through local councillors are also recorded through this system.

The system enables all complaints to be recorded and tracked with root causes identified providing the Council with a useful analysis of why issues are being received. It also enables the tracking of the implementation of recommendations and actions.

The Information Compliance Team report to the Senior Leadership Team on a quarterly basis, these reports include the type of complaint, service area, outcomes and any learning points. This results in further actions being identified and

implemented. This Team continues to undertake the actions necessary in respect of the implementation of General Data Protection Regulations.

The Council's Whistleblowing Policy is available on the Council's website and intranet site. The Council has an established phone line that any whistleblowing call can be made to and which goes directly to Internal Audit which has responsibility for dealing with these issues in the first instance. The Probity and Ethics Group; comprising of the Monitoring Officer, the Chief Finance Officer, Internal Audit and the Head of Human Resources, continue to meet to consider and progress as appropriate all matters of concern.

The Council has a Fraud and Counter Corruption Officer who is accountable to the Head of Finance. The Council's website enables members of the public to report any suspicions of anyone committing fraud or corruption.

Information Management

The Council holds and processes a significant amount of information. It is critical that the information held is of good-quality, accurate and kept up-to-date to inform decision making. Equally important is the requirement to process personal and sensitive information in accordance with the data protection legislation. To support this, there is an Information Governance Steering Group, which consists of the Head of Information Governance (who is also the Council's Data Protection Officer), the Senior Information Risk Owner (SIRO) and the Council's Caldicott Guardian. This Group reviews the Council's approach to information management and sharing. There is also an Information Security Group which is made up of operational staff to review and update policies and processes to ensure that the day to day handling of information is carried out in accordance with legislative requirements. Under this framework there are a number of operational policies and procedures including a suite of information security policies. These policies are subject to regular review and updates communicated to all staff.

The Council has in place a General Data Protection Regulation (GDPR) project plan and team, whose focus is ensuring that information management across all departments complies with data protection legislation. Part of this work is regular review of the Information Asset Register which specifies the information assets held across all Council departments and allows the Council to understand the risks associated with different information assets.

Internal Audit

The internal audit service is provided by Devon Audit Partnership (DAP). This is a shared service arrangement between Torbay, Torridge District, Plymouth City and Devon County Councils and is constituted under section 20 of the Local Government Act 2000. Devon Audit Partnership undertakes the role of auditing the Council's systems to give assurance to the organisation.

The Council's Internal Audit Plan, which is risk based, is agreed annually by the Head of Finance, Senior Leadership Team and the Council's Audit Committee. This

provides the basis for the review of internal control and governance within the Council and includes the following: -

- Annual reviews of the Council's key financial systems by Internal Audit against known and evolving risks.
- Reviews of internal controls in operation within each service area against known and evolving risks based on a detailed risk assessment. These reviews consider the strategic and operational risks identified in the Corporate Risk Register, as well as materiality, sensitivity and previous audit and inspection findings.
- Work in relation to the investigation of any potential irregularities identified either from audit work or through the Council's whistle-blowing policy.
- Advice and support to ensure future safeguards when implementing new systems.
- Value for money work in relation to assessing the efficiency, economy and effectiveness of the Council's operations and recommending improvements as necessary.

The Council also receives assurance from the NHS Internal Audit Confederation (Audit South West) over the controls in operation at Torbay and Southern Devon NHS Foundation Trust which covers the provision of adult social care services.

Achievement against the Audit Plan is reported to the Audit Committee on a twice yearly basis. This report also includes an opinion and assurance about the system of internal control throughout the Council.

Regular meetings are held between the Chief Finance Officer and a representative of the Devon Audit Partnership to discuss specific issues that have arisen.

Review of Effectiveness

Torbay Council has responsibility for conducting, at least annually, a review of the effectiveness of its governance framework including the system of internal control. The review of effectiveness is informed by the work of managers within the Authority who have responsibility for the development and maintenance of the governance environment, the Head of the Devon Audit Partnership's annual report, and also by comments made by the External Auditors and other review agencies and inspectorates. This review is demonstrated through the Annual Governance Statement.

As in previous years, Devon Audit Partnership undertook certain assurance work on behalf of the Council and to give assurance to the external auditors as part their audit opinion.

The effectiveness of the governance framework has been evaluated over the course of the year against the seven core principles within Torbay Council's Code of Corporate Governance. Details of the evaluation is included in the sections which follow. Whilst some governance issues have been identified (and are detailed below), the Council believes that its arrangements continue to be regarded as fit for purpose in accordance with the governance framework.

Focusing on the purpose of the authority and on outcomes for the local community and creating and implementing a vision for the local area

The Council's Corporate Plan was adopted in September 2015 with the associated Delivery Plans adopted in May 2016. The Delivery Plans set out the challenges faced by the Council, where it aimed to be in 2019 and the areas on which the Council would focus. The Performance and Risk Dashboards set out how the Council will measure its performance towards meeting the ambitions of the Corporate Plan and the actions in the Delivery Plans. This included progress against each action within the Delivery Plans and an identification of the priorities for the coming months.

The Council established a Strategic Partnership for Torbay (Torbay Together) which developed "Your Torbay, Your Future" which sets out the long term aspirations for Torbay. This was adopted by the Council in June 2017 as an Annex to the Council's Corporate Plan.

Members and officers working together to achieve a common purpose with clearly defined functions and roles

The Council's Constitution has been continually reviewed throughout the year by the Monitoring Officer, Chief Financial Officer and Governance Support Manager in consultation with the Elected Mayor and Group Leaders whereby improvements and changes to the constitution were made and agreed. In addition, work was also undertaken during the year to revise the Constitution to take account of the change in the system of governance to Leader and Cabinet from May 2019.

The Members' Development Programme continues to be delivered including training on RIPA, Data Protection and the Port Marine Safety Code and communication with councillors was supplemented by Councillor Conversations which take place to provide an informal opportunity to discuss forthcoming issues. The Elected Mayor and Group Leaders met monthly to discuss a range of issues aimed at working better together.

<u>Promoting values for the authority and demonstrating the values of good</u> governance through upholding high standards of conduct and behaviour

The Standards Committee was re-appointed and met as required during 2018/2019. The Monitoring Officer continues to meet with the Independent Person (appointed to assist the Standards Committee in the Member Complaint Process) to hear their views and opinions on various matters relating to Members' conduct. The Independent Person assisted with a number of complaints and provided views

throughout an investigation that was subsequently considered by a Standards Hearing Sub-Committee.

The Council's Code of Conduct, Information Governance, Whistleblowing and Acceptable Behaviour policies are available for all staff on MyView. They are also referred to within employees' terms and conditions of employment and are binding upon employees during the course of their employment with the Council. Reminders are sent out to staff via newsletters and internal communications, including the Chief Executive's Letter. The Council's induction programme also signposts to the above policies for new starters.

The Head of the Paid Service, the Chief Financial Officer and the Monitoring Officer continue to meet regularly to ensure that there is a forum to ensure that the values of the authority are promoted and that good governance is demonstrated.

Business ethics, values and culture are an important part of improving an organisation's governance process and we continue to place great importance on this.

<u>Taking informed and transparent decisions which are subject to effective scrutiny and managing risk</u>

The Policy Development and Decision Groups are well-established, enabling reports to be presented and recommendations made the Elected Mayor in the public domain. The Elected Mayor then, in the majority of cases, took those decisions at meetings of the Policy Development and Decision Group.

The Overview and Scrutiny Board has met throughout the year to hold the Elected Mayor and Executive to account, and the Audit Committee has also met regularly. This aims to provide assurance within the decision making process.

The Audit Committee has received the Internal Audit Plan together with updates on the progress against the Plan. The Committee has received the Council's Statement of Accounts and Treasury Management Strategy.

The Performance and Risk Dashboards have been reviewed by the Committee on a regular basis with the Committee continuing to have the ability to refer suggested areas for further investigation to the Overview and Scrutiny Board.

The Overview and Scrutiny Board has undertaken a range of work from reviewing draft Policy Framework documents to matters arising from budget monitoring reports. Four decisions of the Elected Mayor have been called-in over the course of 2018/2019.

Two Monitoring Working Parties – one for Children's Services and one for Adult Services and Public Health have met over the course of the year which provide an informal opportunity to discuss forthcoming decisions, issues arising, and performance and financial monitoring information. A Liaison Group was also in place to discuss issues relating to the Joint Operations Team.

The Council's Information Asset Register has been compiled and is subject to regular review as part of the Council's GDPR project plan, this allows the Council to understand the information being processed across all departments, the lawful basis for processing and the security measures associated with the information asset.

A decision was taken by the Council in June 2018 which authorised the Chief Executive to undertake a due diligence exercise to facilitate the possible acquisition of Keir Group's shareholding in TOR2. Following the due diligence exercise, in November 2018, a further decision was taken to not purchase Keir Group's shares in TOR2 at that time.

Decisions taken by the Investment and Regeneration Committee in relation to the Council's Investment Portfolio are taken in accordance with the Investment and Regeneration Fund Strategy. This Strategy sets out how the Council aims to improve its financial resilience through the purchase of a balance portfolio of investments which appropriately spreads the Council's risk. The Strategy also sets the framework to ensure that appropriate due diligence is undertaken during the decision making process in relation to the Council's investments.

Developing the capacity and capability of members and officers to be effective

The Constitution Working Party reviewed the preparation by the Monitoring Officer of a new Constitution for a Leader and Cabinet model of governance for implementation in May 2019 and identified member development needs to ensure an effective transition to the new governance arrangements. This work has informed the development of the Member Induction Programme for 2019.

The Senior Leadership Team has kept the operation of its meetings under review over the course of the year in order to increase their capacity to focus on those issues of strategic importance.

Following on from the corporate leadership programme which provided development opportunities for senior managers to get involved in leading and implementing projects, an Extended Leadership Team (ELT) has been introduced to improve communication and offer opportunities for wider involvement in key challenges facing the Council.

The Staff Wellbeing Group has overseen the introduction of Mental Health First Aiders across the Council.

Engaging with local people and other stakeholders to ensure robust public accountability

Consultation and service user engagement has continued to take place in relation to service change. The majority of this work has been related to the proposals for budget savings.

There continues to be good engagement from partners within Torbay Together and an independent Chairman has led the partnership over the last year. A strong

commitment and intent to work together to deliver the Partnership's ambitions as set out in "Your Torbay, Your Future" remains and has matured over the year. This commitment was most prominent when a delegation from the partnership met with Jake Berry MP, the Minister for Local Growth, in June 2018. Discussions took place on how the Government could support Torbay in delivering its high level objectives and has led to further commitments from the Government to visit Torbay to discuss how Government could aid the partnership.

The Annual Report of the Overview and Scrutiny Board has been published and considered by the Council.

The Statement of Accounts provides a Narrative Report which explains the Council's achievements against the Corporate Plan over the past year alongside the Council's financial performance.

The Council has commenced a Community Governance Review to determine whether changes should be made to the existing local governance arrangements, including whether or not to establish new town or parish councils for parts of Torbay where they do not currently exist. The first stage of community engagement ended on 15 March 2019.

Securing continuous improvement in service delivery and ensuring that its agreed policies, priorities and decisions are implemented on time, in a manner consistent with the needs of its user and in the most effective way

The Performance Dashboards (including progress against each action within the Corporate Plan Delivery Plans) have been reviewed regularly by the Senior Leadership Team, Elected Mayor and Executive, Group Leaders and the Audit Committee. This has enabled any areas of concern to be highlighted and recovery plans to be prepared, scrutinised and monitored. The Audit Committee refer matters by exception to the Overview and Scrutiny Board where it was felt that further investigation is required.

A tracking system has been put in place to ensure that actions to address areas identified by Internal Audit as requiring improvement are monitored by the Joint Operations Management Team.

Ofsted re-inspected our children's social care services in June and July 2018 and concluded that overall they remained inadequate. A revised Improvement Plan is in place and is being implemented. The Post Ofsted Improvement Board is in place to monitor its implementation and impact. Ofsted have held two Monitoring Visits since the Inspection and it is recognised that some progress is being made, albeit the progress is fragile.

Following the recommendation of the Government-appointed Children's Commissioner, Torbay Council entered into a contractual partnership with Plymouth City Council and a Joint Director of Children's Services is now in post who reports to both Councils' Chief Executives and politicians under a set of managerial and political arrangements which remain unchanged.

The Annual Audit Report for 2018/2019 set out that the Head of Internal Audit's opinion was one of "Limited Assurance" on the adequacy and effectiveness of much of the Council's internal control framework. The exception to this was the Corporate Directorate where 'Substantial Assurance' was provided. In the case of certain Directorates the assurance was limited by the level of audit coverage. The internal audit planning process is based on a risk approach and as such the Annual Audit Report inevitably focuses upon higher risk areas.

The Council's financial management arrangements conform to the governance requirements of the CIPFA Statement on the Role of the Chief Financial Officer in Local Government (2010).

Significant governance issues

As outlined above, Ofsted re-inspected our children's social care services in June and July 2018 and concluded that overall they remained inadequate. A revised Improvement Plan is in place and being implemented. The Post Ofsted Improvement Board is in place to monitor its implementation and impact. Ofsted have held two Monitoring Visits since the Inspection and it is recognised that some progress is being made, albeit the progress is fragile.

The internal audit report on Better Care Fund (2017-2018) (March 2018) found that the national conditions pertaining to the development and production of the 2017-19 Better Care Fund (BCF) Plan for Torbay had been appropriately met, including agreement to the Plan by the Health and Wellbeing Board and formal approval by NHS England; and that the associated section 75 agreement, relating to use of pooled funds under the NHS Act 2006, was in place.

However, assurance was unable to be provided as to whether BCF monies had been spent appropriately in line with approved Plans due to a lack of financial information relating either to overall expenditure or a breakdown of expenditure for each individual project approved within the Plan. In response to the report, BCF governance continues to be enhanced with a focus on stage payments against milestones.

The internal audit report on the Brixham Express Ferry (March 2018) identified fundamental weaknesses as there was a lack of documentary evidence available to provide assurance that the all-year round ferry project, and the related contract with Brixham Express Ltd, were managed and monitored effectively. The recommendations within the report in relation to the filing and retention of documentation relating to projects have been accepted and implemented for future projects.

The internal audit report on the compliance of Tor Bay Harbour Authority with the Port Marine Safety Code found that improvements were required and that there was a lack of compliance against the requirements of the Code. The management response and action plan has been agreed and is currently being implemented.

Devon Audit Partnership conducted a follow-up of its 2015-2016 audit of Sports Pitch Leases and the report was published in March 2018. The audit opinion remained as improvements required. Whilst a new policy is in place, assurance was unable to be provided regarding the effectiveness of its operation or in relation to the realisation of the intended benefits.

A follow-up of the 2014-2015 audit of Section 106 Agreements was also undertaken and report published in July 2018. The initial audit opinion had been one of "Fundamental Weaknesses" but this has now been revised to "Improvements Required". Whilst the recommendations relating to the calculation of Section 106 contributions have been implemented, there remains a need to establish effective Section 106 Agreement monitoring to ensure that income is collected and used in line with the Agreement.

In addition to the above, there were a number of reviews undertaken by internal audit during the course of the year which found that improvements were required. In most cases management actions plans have been put in place and these will be monitored on a regular basis via the Joint Operations Management Team. In those cases were management action plans have yet to be agreed, the Chief Executive will ensure that plans are developed as a matter of urgency.

Conclusion

Overall, during the course of the year we have ensured that we are delivering against our agreed action plans in order to maintain our robust corporate governance arrangements. Our decision making processes are understood by members and officers and the mechanisms which support those processes operate effectively.

We have recognised where there are areas for further improvement as outlined within this Statement. We propose, over the coming year, to take the steps detailed in the attached action plan to address these areas to further enhance our governance arrangements. We are satisfied that these steps will address the issues identified and we will monitor their implementation and operation as part of our next annual review.

Steve Parrock Chief Executive Councillor Steve Darling Leader of the Council Councillor Robert Loxton
Chairman of Audit Committee

Action	Responsible Officer	Deadline
Implement Leader and Cabinet model of governance	Chief Executive	31 March 2020
Agree the future arrangements for adult social care once the current Risk Share Agreement ends	Director of Adult Services and Housing	31 March 2020
Continue to deliver the Children's Services Ofsted Improvement Plan	Director of Children's Services	31 March 2020
Develop operational risk registers	Senior Leadership Team	31 March 2020
Deliver the Action Plan in response to the Internal Audit report on the Better Care Fund	Director of Adult Services	31 March 2020
Deliver the Action Plan in response to the Internal Audit report on the Port Marine Safety Code	Director of Place	31 March 2020

GLOSSARY

<u>A</u>

Academy Schools – These are independent schools publically funded from the Department of Education. Community (i.e. Council controlled) schools can transfer to academy status where they will often become charitable trusts.

Accumulating Compensated Absences Adjustment Account - The Accumulating Compensated Absences Adjustment Account absorbs the differences that would otherwise arise on the General Fund Balance from accruing for compensated absences earned but not taken in the year e.g. annual leave entitlement carried forward at 31 March. Statutory arrangements require that the impact on the General Fund Balance is neutralised by transfers to or from the Account.

Actuarial Remeasurements – For a defined pension scheme, the changes in actuarial deficits or surpluses that arise because events have not matched previous assumptions and/or actuarial assumptions have changed.

Agency – Under an agency arrangement the Council acts on behalf of other bodies, so in effect any monies that flow through the Council's accounts under that arrangement are not the Council's asset or liability.

Amortisation - a term used to refer to the charging of the value of a transaction or asset (usually related to intangible assets or deferred charges) to the Income and Expenditure Account over a period of time, reflecting the value to the Council (similar to the depreciation charge for tangible fixed assets).

Amortised Cost – the fair value of a financial instrument valued using the effective interest rate inherent in the contract.

Asset categories & their definitions:

<u>Property, Plant & Equipment</u> category on the balance sheet is comprised of a number of sub categories:

Vehicles, Plant & Equipment – Assets used for operational purposes

<u>Community Assets</u> - assets which the Council intends to hold in perpetuity, which may have an indeterminate life and may have restrictions on disposal.

<u>Surplus Assets</u> – assets which are surplus to service needs but do not meet the criteria to be classified as Assets Held for Sale.

<u>Infrastructure Assets</u> – assets which form the underlying framework of the physical environment and by their nature cannot be sold. They include coastal defence and drainage systems and transport infrastructure assets. Transport infrastructure assets form the underlying transport framework of the physical environment and by their nature cannot be sold. They include highways, footways, and associated assets.

<u>Assets under construction</u> (Work in Progress) - where capital projects are incomplete and the assets under construction are not yet operational at the year end.

<u>Other Land and Buildings</u> – Assets used for operational purposes, including any operational heritage assets.

Assets Held For Sale – a category of property where the property is expected to be sold and is to be actively marketed so is classified as a current asset rather than a non current asset.

Assets Under Construction – expenditure incurred to date on an asset that is being constructed and at balance sheet date is not operational.

Authorised for Issue Date – The date up to which the Council will have included latest information of financial transactions that would have a significant impact on both the Accounts for the year or on the readers understanding of the Council's financial position.

Available-for-sale assets - (i.e. investments and cash equivalents) - assets that have a quoted market price and/or do not have fixed or determinable payments.

<u>B</u>

Borrowing - Councils borrow to fund Capital expenditure or for temporary cash flow requirements. The majority of Council borrowing will be from Central Government by means of the Public Works Loans Board. Councils are free to use other borrowing options provided they are within the Council's treasury management arrangements.

C

Capital Expenditure - payments made for the acquisition, provision or improvement of assets, which will be of a long-term value to the Council, e.g., land and buildings.

Capital Adjustment Account - The Capital Adjustment Account represents the capital funding used to finance capital investment immediately from capital receipts and directly from revenue. It also contains amounts which in the past were required by statute to be set aside from capital receipts for the repayment of external loans. The Account is also used to compensate the General Fund Revenue Account for any excess of charges paid in respect of depreciation of assets over the statutory Minimum Revenue Provision which Council Taxpayers are required to bear. The Capital Adjustment Account absorbs the timing differences arising from the different arrangements for accounting for the consumption of non-current assets and for financing the acquisition, construction or enhancement of those assets under statutory provisions. The Account is debited with the cost of acquisition, construction or enhancement as depreciation, impairment losses and amortisations are charged to the Comprehensive Income and Expenditure Statement (with reconciling postings from the Revaluation Reserve to convert fair value figures to a historical cost basis). The Account is credited with the amounts set aside by the Council as finance for the costs of acquisition, construction and enhancement.

The Account contains accumulated gains and losses on Investment Properties and accumulated losses on Assets held for Sale that have yet to be consumed by the Council. The Account also contains revaluation gains accumulated on non current assets before 1 April 2007, the date that the Revaluation Reserve was created to hold such gains.

Capital Financing Requirement - The Capital Financing Requirement shows the underlying need to borrow as a result of capital investment and resources set aside in the year. The CFR was introduced from 1 April 2004 by the Prudential Code for Capital Finance and reflects the movement in the Balance Sheet Accounts for Fixed Assets, Capital Financing Account, Government Grants Deferred and the Fixed Asset Restatement Account.

Capital Grants and Contributions Unapplied Reserve - This reserve holds the balance of any capital grants and contributions at the end of each financial year that have been received and recognised as income in the Comprehensive Income and Expenditure Account but not yet applied to finance capital expenditure.

Capital Receipts - money received from the sale of assets or the repayment of grants and loans which

is available for financing future capital expenditure.

Capital Receipts Reserve - This reserve holds the balance of any capital receipts at the end of each financial year that have been received and recognised as income in the Comprehensive Income and Expenditure Account but not yet applied to finance capital expenditure.

Cash & Cash Equivalents – cash, bank balances and short term investments that are held for the primary purpose of short term cash flow purposes and not for investment purposes.

CCG - The NHS Torbay and South Devon Clinical Commissioning Group. The NHS body responsible for the commissioning of health services in Torbay.

CIPFA – The Chartered Institute of Public Finance and Accountancy – the accounting institute that helps regulate and support accountants in the public sector.

CCLA – Churches, Charities and Local Authorities. A property fund used for some of the Council's cash investments

Code – The CIPFA Accounting Code of Practice – the guidance for Council's in producing their IFRS compliant accounts.

Collection Fund Adjustment Account - The Collection Fund Adjustment Account manages the differences arising from the recognition of council tax and NNDR income in the Comprehensive Income and Expenditure Statement as it falls due from council tax payers compared with the statutory arrangements for paying across amounts to the General Fund from the Collection Fund.

Contingent asset - arises where an event has taken place that gives the Council a possible asset whose existence will only be confirmed by the occurrence or otherwise of uncertain future events not wholly within the control of the Council.

Contingent liability - arises where an event has taken place that gives the Council a possible obligation whose existence will only be confirmed by the occurrence or otherwise of uncertain future events not wholly within the control of the Council

Corporate and Democratic Core – All activities which the Council engage in specifically because they are elected, multi-purpose authorities.

Current – a term applied to different categories of assets and liabilities to reflect that the asset or liability will be used or incurred within twelve months.

Current Service Costs (pension) – The increase in the present value of a defined benefit pension scheme's costs due to the employee service in the current period.

Current Value – The value that the majority of fixed assets are held at in the Council's balance sheet. This value reflects the most recent valuation of that asset or pending a valuation the current value is increased by capital expenditure on that asset.

Curtailment – For a defined benefit pension scheme, an event that reduces the expected years of future service of employees.

Creditors - amounts owed by the Council for work done, goods received or services rendered but for which payment had not been made by the end of the year.

D

DfE – the Department of Education, the central government department responsible for a number of service including schools.

Debtors - sums of money due to the Council but unpaid at the end of the year.

Defined contribution / defined benefit schemes (Pension costs) – There is an important distinction between defined contribution and defined benefit schemes in terms of pension accounting.

Defined contribution:

- employer pays fixed amounts into the scheme and has no obligation to pay further amounts if the scheme does not have sufficient assets to pay employee benefits
- · accounted for by charging employer contributions to revenue as they become payable

Defined benefit:

- retirement benefits are determined independently of the investments of the scheme and employers have obligations to make contributions where assets are insufficient to meet employee benefits
- accounted for by recognising liabilities as benefits are earned (i.e. employees work qualifying years of service), matching them with the organisations attributable share of the scheme's investments

Depreciation - Amounts set aside from the revenue account which represents the wearing out, consumption of loss of value of a fixed asset spread over the useful life of the asset.

Discount Rate – A high quality corporate bond rate (usually AA) that the pension actuary uses to estimate the value of the pension liability

DWP – the Department of Work and Pensions – a central government department that deals primarily with welfare benefits.

Ε

EFA - Education Funding Authority – a central government body that is responsible for the majority of schools funding.

EFW – Energy From Waste facility, opened in April 2015 in Plymouth that disposes of Torbay's domestic waste

EMMF – Enhanced Money Market Fund, a pooled fund used for Council cash investments where the net asset value can vary.

Exceptional Items – Events or transactions that fall within the ordinary activities of the Council and need to be disclosed separately due to their size to give fair presentation of the accounts.

Expected Losses – a model for assessing the value of the impairment of assets using a forward look rather than relying on evidence that impairment has taken place

Expected Rate of Return on Pension Assets – The average rate of return, including income but net of scheme expenses, expected over the remaining life of the pension.

Extraordinary Items – Abnormal material items are those which fall outside the ordinary activities of the Council and which are not expected to recur.

F

Fair Value – the price that would be received to sell an asset or paid to transfer a liability in an orderly transaction between market participants at the measurement date

Fair Value through Profit and Loss – A classification of a type of financial asset. The Council's fund manager holding has been designated into this category as this holding meets the definition of this type of financial instrument – I.e. the holding is part of a portfolio of investments managed as a whole.

Finance Lease – A finance lease is a lease that transfers substantially all the risks and rewards of ownership of an asset to the lessee. Accounting guidance requires that it should be presumed that such a transfer of risks and rewards occurs if at the inception of a lease the present value of the minimum lease payments including any initial payment, amounts to substantially all (normally ninety per cent or more) of the fair value of the leased asset. The present value is calculated by using the interest rate implicit in the lease.

Financial Instrument – a general term relating to a number of contractual arrangements, such as investments, borrowing, debtors and creditors, that a Council may incur. Based on this classification there are a number of additional accounting requirements relating to the fair value of an arrangement which may be different to the contractual amount due to an assessment of risk or value.

Financial Instruments Adjustment Account - The Financial Instruments Adjustment Account absorbs the timing differences arising from the different arrangements for accounting for income and expenses relating to certain financial instruments such as the CCLA Property Fund per statutory provisions.

Funded Pension Liabilities – These are liabilities relating to pensions due in the future to members of a pension fund based on the "standard" entitlements within the scheme.

<u>G</u>

Grants – Receipts in Advance – a grant from central government or other body that has conditions that will require repayment of the grant if not complied with. These grants are not recognised as income until the conditions are met.

<u>H</u>

Heritage Assets - Heritage assets are those assets that are intended to be preserved in trust for future generations because of their cultural, environmental or historical associations. Heritage assets include historical buildings, archaeological sites, civic regalia, museum and gallery collections and works of art.

Historical Cost – the historical or original cost of a fixed asset can be increased by further capital expenditure on that asset.

Ī

ICO - Integrated Care organisation - The "descriptive" name for the Torbay and South Devon NHS Foundation Trust as the provider of health and adult social care service to both Torbay Council and the Clinical Commissioning Group.

Impairment – A reduction in the value of a fixed asset, below its balance sheet value.

Insurance Contracts – a contract under which one party (the insurer) accepts significant insurance risk from another party (the policyholder) by agreeing to compensate the policyholder if a specified uncertain future event (the insured event) adversely affects the policyholder. The Council's pension guarantees are within this classification.

Intangible Assets – (notably software) are recognised on the Balance Sheet at their cost of acquisition or development but only revalued in restricted circumstances.

Interest Costs for Pensions (net) – The expected increase in value for a defined benefit scheme, as it draws closer to settlement.

Investment Properties – land and buildings held only for the income stream or for capital appreciation.

IFRS – International Financial Reporting Standards. These are the financial "rules" that Council accounts will have to comply with. These rules should be consistently applied throughout all bodies throughout the world.

<u>J</u>

Joint Committee – a formal committee of local authorities established under the provisions of Local Government Act 1972 usually for the management of a shared service.

Joint Operation - An arrangement under which participants engage in joint activities with joint control but do not create a legal entity

Joint Venture - An arrangement under which the participants engage in joint activities with joint control by means of a separate vehicle/entity.

L

LEP – Heart of the South West Local Enterprise Partnership. A regional body covering the geographical area of Devon and Cornwall focussing on business and transport activity.

Liquid Resources – Current asset investments that are readily disposable by the Council without disrupting its business.

Loans and receivables (i.e. investments and loans) - assets that have fixed or determinable payments but are not quoted in an active market

Local Services Support Grant (LSSG) – a unringfenced grant from central government

LOBO – A "Lender Option, Borrowing Option" loan. Such a loan has a set rate for a defined period, after which point, the lender has the option of changing the rate. If that option is actioned the borrower then has the option to either accept the new rate or repay the loan.

M

MHCLG – the Ministry of Housing, Communities and Local Government, the central government department responsible for local government.

MRP - Minimum Revenue Provision - The minimum amount which must be charged to a Council's revenue account each year and set aside as provision for repayment of debt, as required by the Local Government Act 2003. For assets funded form unsupported borrowing this must be a "prudent" amount.

N

Net Book Value - The amount at which fixed assets are included in the balance sheet.

Net Debt – The Council's borrowings less cash investments.

New Homes Bonus Grant – A general grant that is linked to the growth in the number of properties available for occupation either from a new home or an empty home brought back into use.

NNDR - National Non Domestic Rates, a national tax collected on a local level formally known as

business rates.

NNDR Retention Scheme - This method of funding Council's moves Councils away from central government funding based on a service "needs" basis to one linked more to economic growth

Non Current Assets – assets, primarily land and buildings that have an asset life of over one year and are not used for trading purposes.

Non Distributed Cost —a category within the Council's cost of services that represents past service costs (see below) and other costs that have not been attributed to specific services.

0

Operating Lease – An operating lease is a lease other than a finance lease (please see above). The future obligations relating to operating leases are disclosed to provide the reader with an estimate of the outstanding un discharged obligations in relation to such leases.

P

Past Service Cost – The increase in the present value of a defined benefit pension scheme, as a result of improvements to, retirement benefits.

Pensions Reserve - (Funded and Unfunded Liabilities) - The Pensions Reserve absorbs the timing differences arising from the different arrangements for accounting for post-employment benefits and for funding benefits in accordance with statutory provisions. The Council accounts for post-employment benefits in the Comprehensive Income and Expenditure Statement as the benefits are earned by employees accruing years of service, updating the liabilities recognised to reflect inflation, changing assumptions and investment returns on any resources set aside to meet the costs. However, statutory arrangements require benefits earned to be financed as the Council makes employer's contributions to pension funds or pay any pensions for which it is directly responsible. The debit balance on the Pensions Reserve therefore shows a substantial shortfall in the benefits earned by past and current employees and the resources the Council has set aside to meet them. The statutory arrangements will ensure that funding will have been set aside, (usually by means of adjusting contribution rates); by the time the benefits come to be paid.

PFI - Private Finance Initiative – A method of using private investment to fund public sector schemes often supported by central government. The private sector typically builds an asset such as a school and then charges the Council over a period of typically 25 years to use and pay for the asset.

Post Balance Sheet Events – Those events, both favourable and unfavourable, which occur between the balance sheet date and the date on which the Statement of Accounts is signed.

Prior Period Adjustments – Those material adjustments applicable to prior years arising from changes in accounting policies or from the correction of fundamental errors. A fundamental error is one that is of such significance as to destroy the validity of the financial statements.

Precept - A levy made by one statutory body on another to meet the net cost of its services.

Precepting Body – the statutory body that makes a "precept" on a Council that is responsible for collecting Council Tax in an area. Town and parish Councils are classified as a Minor Precepting body which means they precept their tax requirement on the Council who then include that amount in their precept.

Projected unit method (Pensions costs) – an accrued benefits valuation method in which the scheme liabilities make allowance for projected earnings. An accrued benefits valuation method is a valuation method in which the scheme liabilities at the valuation date relate to:

- the benefits for pensioners and deferred pensioners (i.e. individuals who have ceased to be active members but are entitled to benefits payable at a later date) and their dependants, allowing where appropriate for future increases, and
- the accrued benefits for members in service on the valuation date. The accrued benefits are the benefits for service up to a given point in time, whether vested rights or not.

Property, Plant & Equipment – a category of non current assets that show the carrying value of the Council's operational assets.

Provisions - amounts set aside for the purposes of providing for any liability or loss which is likely or certain to be incurred but is uncertain as to the amount or the date on which it will arise, e.g. bad debts.

Prudential Code – The CIPFA Prudential Code for Capital Finance in Local Authorities which is the guidance applicable from April 2004 for the greater freedom for Councils to borrow to fund capital investment (under the Local Government Act 2003). This Code requires the Council to set and monitor a suite of Prudential Indicators, including its Affordable Borrowing Limit, and establish its policy for using the new freedoms.

Prudential Borrowing - see Unsupported Borrowing

PWLB - see Borrowing

<u>R</u>

Related Party Transaction – Is the transfer of assets or liabilities, or the provision of services to or for a related party, irrespective of whether a charge is made.

REFCUS – Revenue Expenditure Funded from Capital Under Statute. This represents expenditure that qualifies as capital for the purposes of government controls, but does not result in the acquisition, creation or enhancement of a tangible fixed asset. As a result the expenditure in this category and related grants or contributions are reported as revenue income and expenditure.

Retirement Benefits – All forms of consideration given by an employer in exchange for services rendered by employees that are payable after the completion of employment.

Reserves – are available for meeting general and future expenditure, for example, capital expenditure on new projects or unforeseen occurrences. Reserves may also be used to smooth the cost of certain activities over a number of years, e.g., crematoria replacement.

Revaluation Reserve – The Revaluation Reserve contains the net gains made by the Council arising from increases in the value of its Property, Plant and Equipment, Intangible Assets and the "frozen" revaluation gains in assets now classified as Investment Properties or as Assets Held for Sale. The balance is reduced when assets with accumulated gains are:

- revalued downwards or impaired and the gains are lost
- used in the provision of services and the gains are consumed through depreciation, or
- disposed of and the gains are realised.

The Reserve contains only revaluation gains accumulated since 1 April 2007, the date that the Reserve was created. Accumulated gains arising before that date were consolidated into the balance on the Capital Adjustment Account.

Revenue Contribution to Capital Outlay - the financing of capital expenditure, directly funded from revenue or reserves, rather than from borrowing or other sources.

Revenue Expenditure - expenditure on day-to-day expenses consisting mainly of employee costs, the running expenses of buildings and equipment and capital financing costs.

Revenue Support Grant – a General Government Grant funded from national taxation to support the Council's net expenditure.

<u>S</u>

S31 Grant – a grant awarded by central government to councils where the legal basis for the grant is s31 of the Local Government Act 2003.

Scheme Liabilities – Money due on a defined benefit scheme due after the valuation date.

Supported Borrowing – the amount of historic Council borrowing towards which the Government provided financial support through the annual Revenue Support Grant although this now significantly reduced by the ongoing austerity funding reductions

<u>T</u>

TDA – Torbay Economic Development Company Ltd. A subsidiary of Torbay Council that trades as Torbay Development Agency (TDA)

Total Cost – the actual cost of services reflects all of the direct, indirect and overhead costs that have been incurred in providing the service, even where the expenditure is not under the control of the service's chief officer.

<u>U</u>

Unfunded Pension Liabilities – these are pension costs arising from additional service awarded by a Council on a discretionary basis.

Unsupported (or Prudential) Borrowing – any borrowing the Council undertakes that is above and beyond the level of Supported Borrowing which the Government helps to fund and which therefore the Council has to fund completely from its own resources.

Usable Reserves – a heading that reflects the Council's reserves that can be used for supporting service delivery, including capital expenditure, in the future.

Unusable Reserves – a heading that reflects the Council's reserves that can not be used for supporting services. These tend to be the result of notional accounting entries such as those that reflect previous capital financing, asset revaluations and the pension reserve.

<u>V</u>

VRP – Voluntary Revenue Provision – An additional sum that a Council can make to be set aside as provision for the future repayment of debt.



Title: Corporate Fraud update

Wards Affected: All Wards in Torbay

To: Audit Committee On: 25 September 2019

Executive Lead: Councillor Darren Cowell, Cabinet Member for Finance

Darren.cowell@torbay.gov.uk

Contact Officer: Martin Phillips, Chief Finance Officer

Telephone: (01803) 207285

figure 1. Martin.Phillips@torbay.gov.uk

1. Key points and Summary

- 1.1 Fraud is an ever-more complex and continuously evolving crime that poses a serious threat to the public sector presenting a major drain on the public purse. Therefore, it is imperative that all public-sector staff work to prevent fraud activity and understand the threats and risks involved to the economy of the Country and the economy of Torbay. The 2017 Annual Fraud Indicator from the National Crime Agency provides a figure of more than £40 billion to be lost to tax and benefit fraud each year.
- 1.2 Within the Council's constitution, the terms of reference for the Audit Committee is "to monitor policies on raising concerns" this includes the Anti-Fraud and Corruption Strategy.
- 1.3 The Anti-Fraud and Corruption Strategy is supported by the following policies.
 - a) The Counter Fraud and Corruption Policy sets out the expectations of Torbay Council, and describes what is meant by fraud, bribery and corruption and outlines the responsibilities of the Senior Management Team, operational managers, officers and elected members attached as appendix (i)
 - b) The Counter Fraud and Corruption Policy is supported by a Corporate Sanction and Prosecution Policy attached as appendix (ii)
- 1.4 This report is an annual update to the Audit Committee and provides a summary of actions taken by Torbay Council and the Corporate Counter fraud Team.

2. Introduction

- 2.1. Torbay Council will not tolerate fraud, bribery and corruption. The Council has in place policies and procedures for minimising the risk of fraud as well as processes for identifying potentially fraudulent activity and the ability to investigate fraud using appropriate legal powers.
- 2.2. Any business whether in the private or public sector can lose revenue to Fraud. Prevention, not detection or punishment is the most efficient and cost effective way to reduce fraud loss. Prevention requires embracing data analytics and utilising them .i.e. prevent fraud at the application stage for grants and services.
- 2.3. We are also determined to reduce error, ensuing we make correct payments and

- collect only what is owed.
- 2.4. The Corporate Counter Fraud Team is committed to working with partner agencies and is regularly liaising and investigating alongside its partners.
- 2.5. The Fraud Team works with colleagues across the council to identify, investigate and prevent fraudulent activity.
- 2.6. As in previous years, work has remained concentrated on the council's income to ensure the collection fund and charge-base is maximised and accurate with an emphasis on prevention.
- 2.7. The Corporate Counter Fraud Team act proactively to identify changes in the Council Tax and Business Rates charge-base that go unreported to the Council, preventing opportunity for fraudulent activity.
- 2.8. Assurance is provided by this report to the Audit Committee that Torbay Council is compliant with its obligations in respect of Anti-Money Laundering.
- 2.9. Training across the authority is included within the Corporate Fraud mandatory ilearn course. All staff complete the mandatory course which provides awareness of frauds the council may experience and how to spot frauds or potential money laundering. The course is repeated bi-annually.
- 2.10. To assist in investigations and to ensure Torbay Council can continue to work with departments to build resilience in processes, and tackle all frauds identified against it and its partners, a further officer was recruited.
- 2.11. Council Tax reviews are ongoing. A match of the charge base against open source information continues. The Council Tax department now has processes in place to prevent and challenge against the possibility of evasion.
- 2.12. Business rates reviews are ongoing. A match of the charge base against open source information continues. The Business Rates department now has processes in place to prevent and challenge against the possibility of evasion.
- 2.13. As reported in July 2018 the fraud officer had conducted investigations into prolific debtors. Cross department working is continuing to build momentum and the revenues section now has an Enforcement Support Officer, working alongside Corporate Fraud, to maximise collection.
- 2.14. Government legislation transferred the ability to prosecute those who committed Fraud in the Housing Benefit system to the Department of Works and Pensions (DWP). The Council Still has a role to play in this and in January 2019 legislation changed to allow the council and the DWP to embark on Joint Investigations
- 2.15. Blue badge fraud, although not a direct cost to the council, has potential to damage revenue. It also causes reputational damage.
- 2.16. The cost of housing people in temporary accommodation is increasing year on year. Ensuring the right people are acquiring properties can help in this area. Torbay Council remains committed to attend in the Devon Tenancy Fraud Forum and will investigate any reports of tenancy fraud alongside or on behalf of housing

association partners.

- 2.17. The Housing Team have removed or prevented entry onto the waiting list as a result of their heightened fraud awareness.
- 2.18. The Corporate Fraud Officer continues to introduce officers to the possibility of a single view of customer, places and businesses.
- 2.19. Devon Audit Partnership also employ fraud staff with historic emphasis on prosecution, the council will use this resource as and if appropriate.

3. 2018/19 Fraud Review

The Corporate Fraud team receives reports of potential frauds through a fraud reporting form available on its internet and intranet sites. Instances of Fraud are also identified by using data-matching and other proactive initiatives.

For the financial year 2018/19, 77 allegations of fraud were received

3.1 Council Tax & Business Rates

- 3.1.1 Council Tax and Business Rates remain the highest area of risk from fraud for Torbay Council. The impact can be financially substantial.
- 3.1.2 A total of 28 allegations of fraud in relation to Business Rates, Council Tax Single Person Discounts and Council Tax Support were received.
- 3.1.3 Proactive Work by the Corporate Fraud Team identified 175 unreported changes during financial year 2018/19 resulting in a change to the tax bases by £359k.
- 3.1.4 Investigations into allegations of fraud and review of open source intelligence has resulted in an increase in the council tax charge base for 2018/19 of £22k. Investigations remain ongoing, this figure is set to increase.
- 3.1.5 A further review of council tax properties which had been left without charge following the occupants passing away. The initial check found an additional £26k.
- 3.1.6 The council tax charge base had 70 properties which had no charge-payer linked to them. A review of those 70 cases reduced the number to 3 and produced £69.8k in previously unallocated charges.
- 3.1.7 A review of accounts carrying a student exemption or disregard conduced in October 2018 identified a saving of £42k.
- 3.1.8 As previously reported, Torbay's Counter Fraud Officer highlighted to the National Fraud Initiative strand of the Cabinet Office potential for the Initiative to identify business rates fraud. A pilot, led by Torbay Council in partnership with the Cabinet Office has occurred in which six Local Authorities in the South West region participated. The pilot matched Business Rates data against Alcohol Licenses, Food Registrations, Creditors Standing Data, Residential Care homes and the Business Rates charge bases of other Local Authorities. The pilot concluded in March 2019 and successfully identified over £304,000 in small business rates fraud. The initiative is now being offered nationally.

https://www.nfi.gov.uk//Documents/NFI_Matters_Edition_3.pdf

- 3.1.9 Stringent checks introduced to prevent fraud and protect the income in Council Tax and Business Rates area remain. Procedures now necessitate the provision of supporting documentation when a change of circumstances is reported late or there is reason for doubt.
- 3.1.10 Premises that have previously caused issue, continue as the subject of more stringent checks, including a visit. Owners of properties are being asked to prove the legitimacy of tenancies/leases. If unable to do so the landlords are pursued for the debt. This has resulted in the rebilling to landlords. A figure is not available to attribute to the amount of Fraud this action has prevented as is now business as usual.
- 3.1.11 A review of the business rates charge base has commenced to ensure the valuation office assessments are up to date and changes at premises are detected in order to maintain an accurate charge-base.
- 3.1.12 The fraud officer continues to support the recovery team in ensuring full evidence is contained within case files to allow tougher recovery action. The Council is now utilising the full strength of recovery tools available which include confiscation orders, county court orders, charging orders, committals, insolvency, personal bankruptcy and the winding up of companies.
- 3.1.13 Alongside the above initiatives which increased the charge-base, the Revenues departments achieved an increase of 0.7% in the Council tax collection rate and 0.2% in the business rates collection rate during the 2018/19 financial year.

3.2 Other Frauds

- 3.2.1 Councils play a key role in identifying Housing Benefit frauds and ensuring that referrals are made to the Single Fraud Investigation Service (SFIS) within the DWP. During the period 1 April 2018 and 31 March 2019 the Revenue and Benefits section referred 76 allegations to the DWP and the Corporate Fraud Officer referred 9 cases.
- 3.2.2 16 allegations of fraud in relation to other council services were received. This included, but not limited to, concessionary fares, Housing Waiting list.
- 3.2.3 Work towards an anti-blue badge fraud campaign commenced in 2018/19, but was halted due to the moratorium. However, 33 allegations of Blue Badge misuse were reported and investigated. Where the investigations identified misuse, reminders of the correct usage were issued to the badge holders and the Parking Enforcement Officers targeted the allegations with appropriate enforcement action.
- 3.2.4 Concessionary Fare Fraud has been an emerging risk during the 2018/19 financial year. A full investigation was conducted and recovery of costs occurred.
- 3.2.5 Housing waiting list fraud has also been an emerging risk during the 2018/19 financial year. The allegations were investigated and resulted in the downgrading of an application and removal of a further person from the waiting list. Enabling two deserving families to obtain a home sooner than anticipated.

4 Forward Plan (Corporate)

- 4.1 To maintain a corporate awareness of responsibilities in the fight against Fraud in Torbay
- 4.2 Corporate Training commencing with talks to members followed by the managers' forum (external company talks)
- 4.3 The bi-annual re-visit by all staff to the Mandatory i-learn course.
- 4.4 Procure a system which allows the Corporate Fraud Team to identify and pursue cases of fraud from the Councils own data-bases.
- 4.5 Investigate any instance of fraud which is reported ensuring monies are re-couped and action is taken where it is in the public interest to do so.

5 Forward Plan (Departmental)

5.1 Council Tax and Business Rates

- 5.1.1 As in previous years, proactive work will continue to monitor and improve both charge-bases taking advantage of opportunities as they arise.
- 5.1.2 A single person's discount review took place in 2017/18. This resulted in the removal of the discount on 790 accounts reflecting a £266k increase in the chargebase. This exercise is to be repeated during financial year 2019/20
- 5.1.3 Following the 2017/18 single persons discount review it was reported this value could be improved upon with the purchase of records from a data-matching company which, they believed, the customer had returned a false statement which would require investigation on a case by case basis. This may be pursued following the 2019/20 review depending on demands.

5.2 Blue Badges

Recommence the project placed on hold, due to a moratorium during 2018/19

5.3 Concessionary fares

As a result of the issues encountered the service area is conducting robust audit checks.

5.4 Caravan Parks

As a result of issues experienced on a national level a review of all caravan parks will occur in partnership with the Councils Licensing Team and Devon Trading Standards

5.5 Housing

Continue to attend Devon Tenancy Fraud Forum group to encourage our Housing Associations to work alongside the team to prevent and investigate instances of fraud.

Other Following the identification of potential Fraud within payments the council makes to "Special Guardians" a full review of the case load is imminent. To include Special Guardians Allowance, Adoption Allowance and Residency Orders and Child Arrangement Orders for which Torbay Council makes payments totalling £1.36 million per annum.

Rachel Worsley Corporate Counter Fraud Officer

Appendices

Appendix I Counter fraud and Corruption Policy
Appendix ii Corporate Sanction and Prosecution Policy

Background Papers:

The following documents/files were used to compile this report:

CIPFA - Local Government counter fraud and corruption strategy 2016 – 2019

Money laundering regulations - http://www.legislation.gov.uk/uksi/2017/692/made



November 2016

Counter Fraud and Corruption Policy



1 Table of Contents

1	Executive Summary	3
2	Introduction	5
3	Culture: Supporting the opposition to fraud through a non-tolerant approach	7
4	Prevention: The most efficient way to tackle fraud	9
5	Information Security and IT	12
6	Whistle-blowing: Encouraging and enabling staff to raise serious concerns	13
7	Audit and Fraud: A robust opposition to fraud	14
8	The cost of fraud	15
9	Awareness and training	17
10	Detection	18
11	Action	19
12	Operational	21
13	Conclusion	23

1 Executive Summary

Torbay Council recognise the requirement of a corporate counter fraud function to lead the Council's counter fraud activities and assist the Council to deter, prevent, detect, investigate and pursue all types of fraud affecting the authority.

This includes:

- raising awareness internally and externally.
- maximising income and minimising loss from collection fund by pro active work
- co-ordinating prosecutions for fraud
- complying with legislation and codes of practice

This Policy supports these points and the anticipated outcomes of the unit whilst setting out the Council's commitment and approach to maintain a strong anti-fraud culture across the authority.

In a time of austerity and increased social demand, it is more important than ever that we protect the councils income, this policy sets out the tools we can and will use to ensure correct and accurate administration of public funds such as investigations, participation in the national fraud initiative and data-matching, internally and externally.

Prevention is the best tool for tackling fraud as once fraud has entered systems it can be costly, not only to take action, but to recover funds that might have been lost.

The Audit Commission (Audit Commission: 2014) estimated between 3% - 11% fraud and error in the Council Tax system and 20% of blue badges in circulation used to avoid parking charges alone.

The Policy outlines to all levels of employees and members their responsibility to prevent fraud from entering systems with links into some of our other policies and regulations (i.e. financial regulations, procurement policy, recruitment policy).

To assist in instilling an anti-fraud culture across the organisation and to support this document, roll out of an on-line course, will improve awareness across the organisation how services can be a target for fraudsters. To maintain this awareness, the staff will be asked periodically to undertake this method of learning.

This Policy is supported by an internal plan, held by the Corporate Fraud Unit which aims to ensure it identifies circumstances which may expose the Council to risk of loss through fraud, corruption or other eventualities.

As not all fraud or irregularities can be prevented, a new on-line reporting form is available on Torbay Council's web pages.

To deter fraudsters, action against proven perpetrators, alongside recovering any financial loss, is necessary Torbay Council will seek to take action.

A Corporate Sanction and Prosecution Policy accompanies this Counter Fraud and Corruption Policy which outlines the various penalties/sanctions that can be imposed or offered by the council permitted by legislation.

The publication of these policies aims to highlight that fraud against the authority will not be tolerated.

2 Introduction

Delivering over 700 services to more than 131,000 residents, Torbay Council is one of few large employers in Torbay. In common with other large organisations, both in the public and private sectors, the size, complexity and general nature of the services provided to our community leaves us at risk to potential losses as a result of fraud and error. Fraud is estimated to cost the UK economy £73billion with £20.3 billion each year suffered by the public sector.

Torbay Council's Head of Finance has the statutory responsibilities in line with Section 151 of the Local Government Act 1972, the Accounts and Audit Regulations 2015 and the Council's own Financial Regulations to ensure proper administration of Torbay Council's financial affairs.

The Fraud Act 2006 established new criminal laws to assist in the fight against fraud by creating a new general offence of fraud. It is defined as Fraud by

- False representation
- Failing to disclose information, and
- Abuse of position

Fraud has a direct financial and social harm impact on local people and local taxpayers.

Allowing error into our systems provides opportunities for fraudsters.

Detected fraud and error results can be instructive in identifying trends and emerging risks. This data can provide an important and robust evidence base for the council to inform a strategic response.

Some possible frauds that the council may incur include

- **Identity**; submitting false identification documentation, deceased identification, stolen identification, false immigration documentation
- Procurement: false /duplicate invoices, false suppliers, inflated invoices, mis-use of grant project funding
- Schools: false invoices, abuse of resources, expenses, overtime, free school meals
- **Social Care fraud**; direct payment budget, bogus carers, false records, deceased relatives not being promptly declared and payments continuing, duplicate care in different areas
- Insurance fraud; false slips n trip /pothole claims
- Recruitment; false CVs, false sickness claims, exaggerated mileage claims, timesheet falsifying
- **Blue Badge** use of a deceased persons badge, disabled persons badge but disabled person is not in the vehicle, stolen badges, counterfeit badges
- Residential Parking: permit misuse and counterfeit permits
- Council Tax; false single person discounts being claimed, false exemptions, false discounts
- Business rates; small business relief, charitable exemptions, discounted properties, empty properties, illegal billboards
- Concessionary bus passes; use of 'lost' or 'stolen' or 'deceased passes,
- Housing Fraud; false homeless claims and social housing tenancy fraud

Whilst this policy does not in itself prevent the risk of fraud occurring, it sets out the council's commitment and approach to maintain a strong anti-fraud culture. To ensure risk from fraud and bribery is kept to a minimum whilst giving consideration to the core values of the Council. This will mean questioning practices we have to find innovative solutions to provide new working practices which deter Fraud and Error while protecting or generating income. This policy is separated into the following areas:

- Culture
- Prevention
- Information Security & IT
- Whistle-blowing
- Audit & Fraud
- Awareness and Training
- Detection
- Action
- Operational
- Conclusion

This Policy will not compromise the Council's Equal Opportunities Policy or any obligations as n employer under the Employee Code of Conduct or Members Code of Conduct.

3 Culture

Supporting the opposition to fraud through a non-tolerant approach

The Council recognises that the success of this Policy and its general credibility will depend largely on the effectiveness of

- Training and responsiveness of all employees throughout the organisation
- Awareness to residents of Torbay
- Corporate Fraud Team
- Prevention and detection
- Torbay Economic Development Company, contractors, consultants, suppliers, service users
- Intelligence infrastructure
- Members
- Response to identified fraudsters

When members or employees reasonably believe that one or more of the following, is likely to, or is in the process of occurring or has occurred

- A criminal offence
- A failure to comply with statutory or legal obligation
- Improper unauthorised use of public or other funds
- A miscarriage of justice
- Maladministration, misconduct or malpractice
- Endangering of an individual's health and safety
- Damage to the environment
- Deliberate concealment of any of the above

All allegations/concerns will be taken seriously and investigated in an appropriate manner immaterial of seniority, rank or status and wherever possible, treated in confidence, with integrity and properly investigated.

The Chief Executive, Directors, Assistant Directors and Executive Heads will report concerns of instances of internal fraud to the section 151 officer and instances of external fraud to Corporate Fraud Officer.

All employees and members, partner organisations have an important role to play in dealing with any instance of fraud. The Council encourages them to use the **fraud reporting form**.

Auditors and managers who identify risks across all areas of the council will work with corporate fraud team to recommend appropriate measures to ensure risks are minimised. Directors will ensure appropriate control improvements are implemented.

When fraud and error has occurred due to a breakdown in the Council's systems or procedures, Directors will ensure that appropriate improvements are implemented to prevent re-occurrence.

In response to the Money Laundering Regulations 2007 the Council has an Anti-Money Laundering Policy in place and a Money Laundering Reporting Officer.

All business units and public functions have a responsibility to control the risk of bribery occurring within all levels of the organisation. The responsibility does not rest solely with assurance functions.

Those who defraud the Council, who are corrupt, or where there has been financial malpractice will be dealt with firmly.

4 Prevention

The most efficient way to tackle fraud

The corporate Counter Fraud Unit, working closely with audit and managers, will ensure resources are used in preventing fraud in the first instance. An enforcement response will be established to pursue fraudsters and deter others.

Where an employee or councillor is suspected of fraudulent behaviour, they will be subjected to investigation, potential disciplinary and criminal sanctions as appropriate.

Recommendations to rectify any system weaknesses will be recorded and monitored via a centralised tracking system.

Directors' responsibilities

Directors are required by Financial Regulations to report all suspected instances of fraud to Section 151 Officer or authorised representative (Devon Audit Partnership). Reporting is essential to the success of this policy and ensures the consistent treatment of information regarding fraud to facilitate the proper investigation by the appropriate officer(s).

Depending on the nature of an allegation, the Section 151 Officer will work closely with the director concerned to ensure all allegations are thoroughly investigated and reported on.

Disciplinary procedures will be used to facilitate a thorough investigation of any allegation of improper conduct as well as the holding of disciplinary hearings and dealing with any recommendations and proceedings thereafter.

Following discussion between investigating officers and Chief Executive a decision will be made whether there are grounds to report the matter to the Police.

Managers' responsibilities

The Council's Recruitment and Selection Policy contains appropriate safeguards on matters such as written references, eligibility to work in the UK and verifying qualifications held. Criminal records of successful candidates are checked where appropriate and considered for recruitment purposes only. It is at the recruitment stage, as far as possible, the honesty and integrity of potential employees is established.

Safeguards to ensure the appropriate documentation is provided as evidence of entitlement to work in the United Kingdom are included in the recruitment process.

All Employees' responsibilities

To adhere to standards set out in the Code of Conduct. Employees are further governed by the council's Disciplinary procedure which contains reference to disciplinary rules and gives examples of misconduct/gross misconduct and how such situations will be managed.

The role that employees are expected to play in the framework of prevention and detection of fraud will be included in staff induction procedures via I-learn as appropriate.

All employees are reminded of their obligation to comply with section 117 of the Local Government Act 1972 which requires any interests in contracts that have been or proposed to be entered into by the Council to be declared. The legislation also prohibits the acceptance of fees or rewards other than by means of proper remuneration.

Employees must register any interests they have in the departmental register via Register of Financial and other Interests available on the intranet. It is the employees' responsibility to ensure information relating to interests remains up to date.

All offers of gifts and hospitality over £25 must be reported via Registration of Gifts and Hospitality available on the intranet (regardless if accepted or declined). Each business unit is responsible for maintaining a Register of Gifts and Hospitality and providing those reports to corporate fraud.

All employees have a responsibility to ensure Fraud is prevented from entering Torbay Council's financial systems.

Councillors' responsibilities

Councillors are reminded of their responsibilities included in the Constitution. These include

- Members Code of Conduct
- Financial Regulations and contracts procedures
- Local Protocol on gifts and hospitality

These matters are specifically brought to the attention of members in their induction and include the declaration and registration of potential areas of conflict. The Monitoring Officer advises members of new legislative or procedural requirement.

Within 28 days of election or appointment to office, members are required to declare specific information concerning financial and other interests. Members are responsible for notifying the monitoring officer as soon as any change occurs within 28 days of any change occurring.

Members are required to declare interests at all meetings, both internal and external, whether decision making or not.

All offers of gifts and hospitality over £25 must be reported via Registration of Gifts and Hospitality Form available on the intranet.

Members are required to register details of any contracts entered into either externally or internally.

Systems

In addition to Financial Regulations and Contract Procedure Rules, the Council's Procurement Policy requires employees to act in accordance with best practice. A procurement toolkit ensures process is consistent.

External services are commissioned by the Corporate Procurement Team who ensures external organisations are aware of the Authority's anti-fraud policy.

Managers and employees are made aware of various sources of guidance and acceptable working practices using an on-line package.

Regulations and accounting instructions are in place governing the procedures and responsibilities of employees in relation to the key financial activities.

The Council has developed and is committed to systems and procedures, which incorporate efficient and effective internal controls and which include adequate separation of duties. Managers are responsible for ensuring that such controls, including those in a computerised environment, are properly maintained and documented. Their existence and appropriateness is independently monitored by Audit Services in accordance with the approved annual internal audit plan.

5 Information Security and IT

The Council has detailed Information and IT security policies that concentrate on specified areas.

Mandatory I-learn courses provide awareness of Information Governance and Information Security.

All employees and members participate in an IT induction session. Awareness is provided of security issues around network passwords and the Computer Security Policy.

The Council acknowledges that access to the internet is an integral part of many jobs and employees are provided with Internet access at work to enable them to do their job. The council has a policy that employees should only use and get information from the internet for their official duties and responsibilities. Use of internet and email services on Council IT equipment is covered by the Council's Internet and e-mail policies.

Full compliance with policies help the council to manage risk from information security threats, external or internal sources, deliberate or accidental.

The Council will seek to ensure information it shares internally and with partner organisations is appropriate and secure.

6 Whistle-blowing

Encouraging and enabling staff to raise serious concerns

Torbay Council has a **Whistle-blowing policy** to enable employees to raise concerns about malpractice/wrongdoing at an early stage and in the correct way. The Whistle-blowing Policy is used for reporting concerns where the employee holds a reasonable belief that the concern is within the public interest or where the organisation, and/or members of it, may be at risk. The policy explains how concerns raised will be dealt with.

The Council will do its utmost to protect an individual's identity when they raise a concern and do not want their name to be disclosed. It must be acknowledged by the employee raising the concern though that the investigation process itself may reveal the source of the information and depending on the outcome, a formal witness statement by the individual may be required as evidence in a Court.

In accordance with law, the Council undertakes that no employee who reports a concern in the public interest under this procedure will be subjected to any detriment as a result. In the event that the employee believes they are being subjected to a detriment by any person within the Council, they have the right to raise concerns of harassment via the Council's **Acceptable Behaviour Policy**.

Where allegations are found to be malicious, they will also be considered for further investigation and subject to appropriate disciplinary action. All referrals are treated in the strictest confidence and callers who wish to may remain anonymous.

7 Audit and Fraud

A robust opposition to fraud

The Accounts and Audit Regulations 2015 part 2 specifies the section 151 officer, on behalf of the authority, must ensure, through internal controls that it has:

- effective financial and operational management
- effective arrangements for the management of risk
- financial control systems which include measures to prevent and detect inaccuracies and fraud
- appropriate management of risk

Therefore, Internal Audit and Corporate Fraud play a preventative role in reviewing and assessing to ensure that systems and procedures prevent and detect fraud. The Audit and/or Fraud team investigate all cases of suspected irregularity. They will liaise with management to recommend changes in procedures to prevent further losses to the authority.

Corporate Fraud and Audit are responsible for all internal and external fraud investigations. All investigations are conducted in accordance with the requirements of the Human Rights Act 1998, Police & Criminal Evidence Act 1994, Criminal Procedures Investigation Act 1996 and other relevant legislation. In cases where employees are involved, they will work with Human Resources and appropriate senior management to ensure correct procedures are followed and this strategy is adhered to. In addition, there is a protocol for the disclosure of information about employees found guilty of fraud, so that this information can be held on their employee file.

In addition to the whistle-blowing procedure, the corporate fraud team operates a separate hotline for use by members of the public. This is publicised in all relevant literature. There is also an online reporting form.

8 The cost of fraud

The true cost of fraud is not alone financial but also causes inconvenience and sometimes direct harm by depriving individuals in genuine need.

Council Tax

The Audit Commission estimated between 3% - 11% fraud in the Council Tax system (Audit Commission: 2014). In line with this estimation, if Torbay can decrease fraud, within the discounts and council tax reduction scheme by the lowest percentage of 3%, an increase in the collection fund of £658,657.

Bromley Borough Council successfully prosecuted a man for falsely claiming Council Tax exemption and single person discount on his Council Tax, was sentenced to a suspended custodial sentence and ordered to pay substantial costs.

The man was summonsed to attend Bromley Magistrates Court where he pleaded not guilty to three charges under Sections 1(2)(a) and 2(1) of the Fraud Act 2006 of making false representations to make a gain for himself totalling £2,637.65. The case went to trial at Bexley Magistrates Court where he was found guilty and sentenced to 17 weeks imprisonment, suspended for two years on each count to run consecutively totalling 51 weeks. He was also ordered to complete 300 hours unpaid work and ordered to pay costs of £2,700.00 to Bromley Council at a rate of £350.00 a month after the Council Tax debt is cleared.

The Chargepayer had fraudulently claimed a single persons discount and a pastoral disregard by submitting false documentation.

Business Rates

If the same argument is used for small business rates relief a 3% rate equates to £131,006 (although Torbay would only retain a percentage of this figure).

Torbay Council is working with the Cabinet Office to develop methods to protect the Business Rates charge base.

Housing

Research published by the Chartered Institute of Public Finance and Accountancy concludes social housing fraud is wide ranging. A pilot undertaking work on Housing Tenancy fraud recovered properties with a value of £1.62 million with 90 properties being recovered each assumed to save £18,000.

Increased demand for bed and breakfast accommodation has meant the council spending an additional £100,000 in this area during 2015/16, and anticipates a further increase in provision for 2016/17 of a further £100,000. As at September 2016, the total number of families on the Housing waiting list stood at 974. Working with our Housing Associations to prevent and detect social housing fraud can ensure that those not entitled to social housing are not depriving a family, on the waiting list, of a home.

Birmingham City Council successfully prosecuted a woman who fraudulently claimed a 70% right to buy discount to buy her property while living in a second home that she had owned for over 10 years.

The tenant, who had rented her social property for 34 years, was actually living at another home she had bought and was renting out her social property. When completing her right to buy application, she failed to declare ownership of her second property.

She pleaded guilty at court and received a 10 week custodial sentence suspended for 18 months together with an 18 month supervision order. The court ruled the whole value of the property, and not just the discount, had been defrauded. The council is seeking to recover the loss under the Proceeds of Crime Act.

Blue Badge

The value of a blue badge (outside London) is estimated at £500 per annum by the Audit Commission.

Torbay has a total of 8129 blue badges in circulation, 7999 to individuals and 130 to organisations. The National Fraud Authority estimated that around 20% of all blue badges in circulation are abused at a cost of £46 million per annum to local authorities. This means a potential misuse figure in Torbay of up to 1625.

Misuse of a blue badge deprives those with a genuine need from using disabled parking facilities. The is also a knock on effect to local businesses as it could force individuals to shop or use facilities elsewhere where parking is less of an issue.

A man from Northfleet was found guilty after being caught using a blue badge which had been cancelled. The badge holder had passed away six months previously. The man pleaded guilty of the offence and was ordered to pay £400 fine with £400 costs and a £40 victim surcharge. The maximum fine in such an offence is £1,000.

Free School Meals

The cost of the provision of free school meals by Torbay Council is circa £270,000 pa.

Although statistics of fraud in this area are not available, abuse of the system provides a risk to budget provisions.

9 Awareness and training

The continuing success of this Policy and its general credibility will depend largely on the effectiveness of training and responsiveness of employees throughout the organisation.

To facilitate this, appropriate provision will be made through induction and refresher training and for employees via the Council's on-line I-learn system.

Emerging issues will be rolled out across the authority using on-line training or media as appropriate. Employees who ignore such training and guidance risk the possibility of disciplinary action.

It is often the vigilance of members, employees and members of the public that enables detection to occur and appropriate action to take place. Campaigns raise fraud awareness and encourage people to report suspicious activity.

Regular reports will be submitted to the Audit Committee and high profile campaigns will be publicised accordingly.

10 Detection

Audit

Internal Audit may identify fraud and irregularities as a result of the work they undertake. Included in their plans are reviews of systems, financial controls, specific fraud checks, error tests, spot checks and unannounced visits. The Council's preventative systems, particularly internal control systems, are designed to deter any fraudulent activity.

Torbay and South Devon NHS Foundation Trust

The responsibility for investigating fraud within adult social services has been delegated to the Director of Finance of Torbay and Southern Devon Care Trust. The Trust's Director of Finance is supported in this role by the Torbay and Southern Devon Care Trust Counter Fraud Service. Where appropriate, issues will be discussed with Torbay Council's Corporate Counter Fraud Team to ensure cases are investigated in the most effective manner. The Council's Section 151 Officer receives an annual letter of assurance.

Co-operating with others

The exchange of information on national and local fraud activity and its impact on local authorities will be shared with:

- The Police
- Inter Authority Audit Groups
- **External Audit**
- Her Majesty's Revenues and Customs
- The Department of Works and Pensions
- **Borders and Immigration**
- **Housing Associations**

Data Matching

The Council will undertake specific fraud drives where it may use its own data bases such as Payroll, Personnel, Parking, Council Tax, Claimants of Housing Benefit/Council Tax Support. The Council will exchange information with other agencies such as Police, Benefit Agencies, HMRC and Housing Associations.

The Council will undertake data matching with other Local Authorities and relevant external organisations to pro-actively identify fraudulent activity.

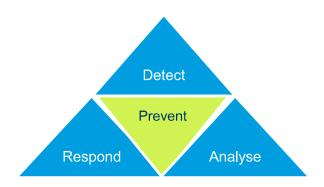
The Council will use National Fraud initiatives, social media, Charities Commission and tracing companies and seek to identify other sources of data as necessary to ensure correct and accurate administration of public funds.

Torbay Council will work with the Cabinet Office to develop methods to prevent fraud in the Business Rates charge base

National Anti-fraud Network (NAFN)

The Council subscribes to and works with the National Anti-fraud Network (NAFN) to ensure it has access to all intelligence sources to combat fraud and corruption.

11 Action



Sanction and redress

The Council has developed a Corporate Sanction and Prosecution Policy.

In all cases where the Council has suffered financial loss, it will seek to recover it in full, in addition to costs incurred by the Authority as a result of pursuing this repayment. As a deterrent and to make public its position with regard to misappropriation of public money or other resources, the Council will seek to publicise successful sanctions in the press and through social media.

Members

The Council will utilise its own Standards Committee to the fullest extent to promote high standards and regulate the conduct of members.

Staff

In the event that an allegation is made against an employee, the Counter Fraud Officer will consult with Audit, Human Resources and the relevant service manager, in accordance with the council's disciplinary policy. Any disciplinary action will be taken in conjunction with HR and the decision as to whether to refer the issue to any other enforcement agency, for example the Police or HMRC will be a joint decision between the Counter Fraud Officer, HR and Service Manager. Sanctions may include warnings or dismissal.

No Action

A case may be closed without action. This may be due to the following:

- Offence is minor
- Evidence is not robust or reliable
- Cost to pursue the case is not proportional to the offence

The decision to refer the matter on for further action, such as prosecution will be taken by the relevant director in conjunction with Corporate Fraud Officer or Section 151 Officer.

System weaknesses identified as a result of investigation will be addressed through an agreed action plan which the relevant service area manager is responsible for implementing. As appropriate, Corporate Fraud will monitor implementation of agreed actions and report progress to the council's Audit Committee.

Contractors

The terms of the council's contracts require that contractors take all reasonable steps, in accordance with good industry practice, to prevent any fraudulent activity by the staff, the contractor (including its shareholders, members, directors) and/or any of the contractor's suppliers, in connection with the receipt of monies from the Authority. The contractor must notify the council immediately if it has reason to suspect that any fraud has occurred or is occurring.

In response to this information, the council will decide how to respond. Its response will usually involve one of the following steps

- Investigation by management/Internal Audit or by disciplinary procedures
- Referral to the Police
- Referral to the external auditor or
- Set up an independent enquiry

At the conclusion of an investigation, the investigator will produce a report. The manager whose responsibility encompasses the area of that investigation must formally accept the report and take the appropriate action (disciplinary or other).

Public and External Organisations

The Council seeks to apply a sanction in all appropriate cases of fraud and attempted fraud. This will range from financial penalties, official warnings to criminal prosecution. In all cases, the Council will seek to recover any fraudulently obtained amounts, and where necessary and appropriate, its costs incurred in doing so, and will utilise all means available to recover these amounts. This will include freezing assets, confiscation orders, civil litigation and general debt recovery.

12 Operational

Resources

Dependant on the type of allegation, corporate fraud or internal audit will utilise resources as necessary. Initial intelligence and evidence gathering is necessary to establish if there is grounds to commence a formal investigation. What is reasonable in each case will depend on the particular circumstances.

Any information obtained will be retained in an evidentially secure manner and the confidentiality of the information will also be maintained.

Transparencies

In line with section 53 of the Government's Transparency Code, the following will be made available and updated annually on the corporate fraud web pages

- number of occasions powers under the Prevention of Social Housing Fraud are used (Power to Require Information) (England) Regulations 201444, or similar powers
- total number (absolute and full time equivalent) of employees undertaking investigations and prosecutions of fraud
- total number (absolute and full time equivalent) of professionally accredited counter fraud specialists
- total amount spent by the authority on the investigation and prosecution of fraud, and
- total number of fraud cases investigated.

Plan

As an outcome of investigations, corporate fraud and/or audit will maintain a corporate risk register. This will be used to inform a yearly pro-active counter fraud plan.

In the interest of preventing further instances of fraud, resulting in loss of revenue or reputational damage, the corporate counter fraud team and audit will make recommendations to managers and use the risk register to inform pro-active work.

Reporting

Instances of fraud will be reported to the Council's Audit Committee every six months.

Delivery

The internal audit team and corporate counter fraud team work side by side to provide the Council's audit and fraud investigation functions. They employ a multi-disciplinary approach that includes pro-active work. In addition, the team are free to work with other agencies in pursuance of anti-fraud.

The ability to report suspected fraud using the on-line reporting form or fraud hotline provides a deterrent to fraudulent activity.

Any instance of fraud reported will be assessed to establish:

- details of the allegation
- If the allegation provides detail to suggest an offence has occurred to warrant investigation

- Elements of the offence to be proved
- Potential Lines of Enquiry

All reported frauds will be treated confidentially and with integrity.

Any documentation obtained or recorded will be kept and maintained in a secure manner.

Details of investigations will not be released to the reporter.

If a suspect makes a subject access request during an investigation, details of the investigation will not be released as may prejudice the investigation.

In cases where fraud is discovered we will take criminal, civil or disciplinary action or a combination of these. Decisions will be based on council policies and the Code for Crown Prosecutors which includes the evidential and public interest tests for prosecution

The corporate counter fraud team will work in partnership with other organisations such as the UK Borders Agency and the Police.

Training

Torbay Council is committed to preventing fraud and will invest to ensure development and knowledge to minimise the impact from fraud.

Corporate counter fraud officers will undertake training to become Accredited Counter Fraud Specialists.

Corporate counter fraud officer and audit will partake in regular training and events hosted by companies that specialise in Fraud Prevention such as The European Institute Combating Corruption and Fraud (TEICCAF) and Chartered Institute of Public Finance and Accountancy (CIPFA).

13 Conclusion

We have a responsibility to the residents of Torbay to be

- Transparent
- Accountable
- Honest
- Selfless
- Preventing, deterring and promoting detection of fraudulent and corrupt acts
- Taking action when fraud or irregularities occur

The Council has in place a clear network of systems and procedures to assist it in dealing with fraud and corruption. It is determined that these arrangements will keep pace with any future developments in both preventative and detection techniques regarding fraudulent or corrupt activity that may affect its operation.

The Council has always taken pride in setting and maintaining high standards and a culture of openness, with core values of fairness, trust and value. This strategy fully supports the Council's desire to maintain an honest authority, free from fraud and irregularities.

This Policy will be reviewed annually.



December 2016

Corporate Sanction and Prosecution Policy



1 Contents

2	Introduction	3
3	Evidential Stage Test	4
4	Public Interest Test	4
5	Members / Staff / Teachers / School Support Staff	4
6	Welfare Fraud	5
7	Council Tax Penalties for Registration, Discounts and Exemptions	5
8	Penalties and Prosecution for Council Tax Support	5
9	Housing Tenancy and Homeless Application Fraud	6
10	Other Fraud	7
11	Circumstances in which the Council is less likely to prosecute or impose a penalty	7
12	Proceeds of Crime	8
13	Recording Penalties Sanctions and Prosecutions	8
14	Publicity	8
15	Reporting and Review	8

2 Introduction

The Council's Corporate Sanction and Prosecution Policy sets out our aims and objectives with regard to tackling fraud and associated offences.

The Policy states that we will seek a possible sanction against any individual or organisation that defraud, or seek to defraud the Council. The use of sanctions will be governed by this Policy and the principles of the Policy shall apply equally to any fraud against the Council or against funds for which the Council has responsibility.

The objectives of this Policy are to ensure that:

- the Council applies a full range of sanctions in a fair and consistent manner.
- sanctions are applied in an effective and cost efficient manner.
- the sanction decision making process is stringent, robust and transparent.

This Policy is designed to provide a framework to ensure the most appropriate resolution to a case is reached. The sanction decision will have regard at all times to the Council's Corporate Sanction and Prosecution Policy objectives, the individual circumstances of each person concerned and the overall impact of the punishment to both the individual and the community.

A range of sanctions is available to the Council. These include disciplinary action, civil proceedings, criminal proceedings and civil/financial penalties. In appropriate cases we may take more than one form of action. For example, where staff defrauds the Council we may take disciplinary, prosecution and civil recovery action.

One sanction available to the Council is criminal prosecution. We recognise that this is a serious step to take and the decision to refer cases for prosecution will not be taken lightly. The ultimate decision on prosecution will be taken by the prosecuting body. In some cases this will be the Council, through Legal Services, in others the Crown Prosecution Service.

Other than where the Crown Prosecution Service is the most appropriate prosecuting authority, we will utilise the Council's internal Legal Services to undertake criminal prosecutions. In these cases the decision to refer cases for prosecution to Legal Services will be taken by either Internal Audit or Corporate Counter Fraud Officer.

The decision to issue civil/financial penalties as alternatives to prosecution, where permitted by certain legislation, will lie with the Internal Audit and Corporate Counter Fraud Officer with guidance from Legal Services.

Alternatively, we may refer cases to the police for investigation who may then refer matters to the Crown Prosecution Service or other prosecutor. This may occur in cases of staff fraud or where the Council is the 'victim' or the fraud is complex and/or of a serious nature.

This Policy outlines various penalties/sanctions or criminal prosecution that can be imposed/offered by the council, and are permitted by legislation, where offending contrary to any of the following has occurred, although this list is not exclusive.

- Theft Acts 1968/ 1978
- Forgery and Counterfeiting Act 1987 (FCA)
- Computer Misuse Use Act 1990
- Social Security Administration Act 1992 (SSAA)
- Local Government Finance Act 1992 (LFGA)
- Data Protection Act 1998 (DPA)
- Identity Card Act 2006
- Fraud Act 2006
- Council Tax Reduction Schemes (Detection of Fraud and Enforcement (England) Regulations 2013
- The Bribery Act 2010

- Welfare Reform Act 2012 (WRA)
- The Prevention of Social Housing Fraud Act 2013. (PoSHFA)

When considering a case for prosecution it is generally accepted that there are two "tests" to be applied – the evidential test and the public interest test. These are currently set out in the Code for Crown Prosecutors 2013.

3 Evidential Stage Test

Prosecutors must be satisfied that there is sufficient evidence to provide a realistic prospect of conviction against each suspect on each charge. They must consider what the defence case may be, and how it is likely to affect the prospects of conviction. A case which does not pass the evidential stage must not proceed, no matter how serious or sensitive it may be. The evidence must be acquired in a form which can be used by the court and be admissible and there must be enough evidence to form a realistic prospect of conviction.

In order to ensure that a "realistic prospect of conviction" exists officers of the Counter Fraud Team and prosecutors will at all times ensure that investigations are conducted in accordance with all relevant legislation and Codes of Practice with regard to evidence gathering, interviewing and rules of disclosure.

The evidence gathered will be examined in the first instance by the investigator. When satisfied that sufficient evidence exists to successfully prosecute and that the Public Interest Stage is also satisfied the case file will be passed on to either the council's Legal Services team or the Crown Prosecution Service. All prosecutors will then apply their own inspection of the evidence to ensure that both tests are met.

4 Public Interest Test

A prosecution will usually take place unless the prosecutor is sure that there are public interest factors tending against prosecution which outweigh those tending in favour, or unless the prosecutor is satisfied that the public interest may be properly served, in the first instance, by offering the offender the opportunity to have the matter dealt with by an out-of-court disposal.

The more serious the offence or the offender's record of criminal behaviour, the more likely it is that a prosecution will be required in the public interest.

Aggravating and mitigating factors will be taken into consideration when deciding on the appropriate sanction as set out in the Code for Crown Prosecutors.

5 Members / Staff / Teachers / School Support Staff

In all cases of fraud, theft, financial misconduct, serious and intentional breach of financial regulations and corruption committed by employees of the council or its maintained schools we will seek disciplinary action. The normal recommendation for staff would be gross misconduct. This will include cases of fraud against the council, other councils and other public sector bodies.

Where financial loss has been identified we will always seek to recover this loss either through the civil or criminal process. In addition, where staff are members of professional bodies or are subject to national codes of conduct such as teaching and social services staff, we will refer cases to the relevant professional body.

Where appropriate under this policy we will refer cases to the relevant prosecuting authority for criminal prosecution.

6 Welfare Fraud

In all cases where potential fraud is identified against the Department of Works and Pensions welfare system, the Council will refer cases to the Single Fraud Investigations Service.

The Welfare Reform Act 2012 provided for the abolition of Council Tax Benefit.

7 Council Tax Penalties for Registration, Discounts and Exemptions

Councils are legally entitled to obtain information from residents, owners or managing agents to identify the person(s) liable for payment of Council Tax.

Where a person fails to supply information within a month, a change that affects council tax registration, discounts and exemptions, regulations provide that local authorities may impose a £70 penalty on any occupier, owner or managing agent of a property in the following circumstances

- Negligently made an incorrect statement or without reasonable excuse, fail to give a prompt
 notification of a relevant change in circumstance affecting their entitlement to Council Tax Support,
 discount or exemption and fails to take reasonable steps to correct the error.
- Without reasonable excuse, failed to give, (within one month) notification of a relevant change in circumstances, affecting their entitlement to a Council Tax Support, discount or exemption.

In both circumstances the occupier, owner or managing agent must not have been charged with an offence or cautioned or been given a penalty in accordance with the Council Tax Reduction scheme (Detection of Fraud and Enforcement) (England) Regulations 2013.

Where the Council has imposed a penalty and a further request for the same information is made to that person and is not properly complied with, a further penalty of £280 may be imposed.

This penalty may be imposed each time the Council repeats the request and the person does not fulfil their statutory obligations, schedule 3 of the Local Government Finance Act 1992.

Penalties will be added to the appropriate person's Council Tax bill, in all other cases an invoice will be raised.

8 Penalties and Prosecution for Council Tax Support

Since 1 April 2013 local authorities in England have a responsibility for administering their own Council Tax Support Schemes subject to the Council Tax Reduction Schemes (Prescribed Requirements)(England) Regulations 2012 and Council Tax Reduction Scheme (Detection of Fraud and Enforcement)(England) Regulations 2013.

The Council Tax Support Scheme, for working-age customers, is based upon the Council Tax Reduction Scheme Policy. For pension age customers it is based upon national legislation.

Prosecution proceedings for a Council Tax Support Scheme offence may begin at any time within a period of three months from the date on which evidence, sufficient in the opinion of the prosecutor to justify a prosecution for an offence, comes to the prosecutor's knowledge or within a period of twelve months from the commission of the offence, whichever period expires last.

The offences which can be considered are:

- A delay, obstruction, refusal or failure to comply with, requests for information by an authorised
 officer of Torbay Council. In this case, where found guilty of an offence, they will be liable to a fine
 not exceeding level 3 on the standard scale and where if they are convicted their refusal or failure to
 comply continues will result on a summary conviction to a fine not exceeding £40 for each day it is
 continued.
- False representation for obtaining a reduction applies to a person who obtains a reduction under the Council Tax Support Scheme by making a statement which they know to be false or provides or knowingly allows to be provided, any false document or information. In this case where found guilty of an offence they will be liable on summary conviction to a fine not exceeding level 4 on the standard scale, or imprisonment for a term not exceeding three months, or to both.
- Failure to notify a change of circumstances this applies to a person who is entitled to a reduction
 and has a change in circumstances which they know changes their entitlement to a reduction and
 fails to give prompt notification of that change. If found guilty of this offence they will be liable on
 summary conviction, to a fine not exceeding level 4 on the standard scale, or to imprisonment for a
 term not exceeding 3 months, or to both.
- Penalties as an alternative to prosecution As an alternative to prosecution, where there are grounds
 for instituting proceedings against a person, Torbay Council may write to the person inviting them to
 agree to pay a penalty instead of prosecution action starting.

The amount of the penalty is to be 50 per cent of the amount of the excess reduction of Council Tax Support which has been overpaid to the customer subject to:

- a minimum amount of £100; and
- a maximum amount of £1,000.

If the penalty is accepted by the customer and an agreement for repayment is made no further action will be taken against the customer for this offence.

The customer can withdraw their acceptance within 14 days of their agreement. After this period expires there is no right of appeal. If the customer does withdraw their acceptance prosecution will then be considered.

Penalties for incorrect statements and failing to notify a change of circumstances - In a similar way to Civil Penalties for Council Tax Benefit, if a customer who has applied for or is in receipt of a Council Tax Support either:

- negligently makes an incorrect statement or representation or negligently gives incorrect
 information or evidence and does not take reasonable steps to correct this error and as a result
 of this has an excess reduction in their Council Tax Support; or
- without reasonable excuse fails to give a prompt notification of a relevant change of circumstances which results in an excess reduction in their Council Tax Support

In these cases a £70 penalty may be imposed.

9 Housing Tenancy and Homeless Application Fraud

In all cases of fraudulent housing tenancy fraud, the Council will seek to work with the relevant Housing Association. The Council's view is that a housing association tenancy lost to fraud is one less property available to customers on our homeless waiting list.

Fraud and illegal sub-letting committed by Housing Association tenants and homeless applicants will be considered for criminal prosecution using the Theft Act, Fraud Act, Housing Acts and/or the Prevention of Social Housing Fraud Act.

In both instances, the factors that will affect the decision to prosecute will be based on the evidential and public interest tests.

10 Other Fraud

This applies to Direct Care Payments, Grants, Reliefs or non-domestic rates and other benefits awarded such as Blue Badges.

In cases where the Council suffers a financial loss, we will always seek recovery. Where an organisation is involved in the fraud, the Council will also make referrals to the relevant governing body, e.g. Charities Commission, Registrar of Companies.

The Council will also consider criminal prosecution. The factors that will affect our decision to prosecute will be based on the evidential and the public interest test. This will include cases of attempted fraud i.e. applications for renovation grants where the financial estimates are deliberately misstated; false applications for direct care payments.

11 Circumstances in which the Council is less likely to prosecute or impose a penalty

It is probable that the Council will not wish to pursue further action in cases where, although there is sufficient evidence to take further action, the alleged offender or any partner:

- has a significant degree of physical or mental infirmity, such as a terminal illness, severe clinical depression, hearing/sight/speech problems, learning difficulties or extreme old age;
- has made a voluntary disclosure of the alleged offence before the Council had any suspicions. This
 does not include disclosure during a visit or completion of a review form.
- was driven to commit the offence by a difficult domestic situation.
- if prosecuted there exists the possibility of mental injury to a third party, for example where an adopted or fostered child would be made aware of their true status.
- could be dealt with more effectively without redress to proceedings, for example due to age or immaturity, although youth in itself is not a good enough reason not to instigate proceedings.

The Council will also take into consideration the suitability of evidence obtained and any failures or delays in the investigation or administration. Examples would be when the application form has been wrongly completed by an officer of the Council or when there has been a failure to identify obvious flaws in a statement or document.

The Council will apply the Code for Crown Prosecutors fairly, independently and objectively in each case. Personal views about the ethnic or national origin, gender, disability, age, religion or belief, political views, sexual orientation, or gender identity of the suspect, victim or any witness will not influence its decisions. Nor will the Council be affected by improper or undue pressure from any source and will always act in the interests of justice and not solely for the purpose of obtaining a conviction.

12 Proceeds of Crime

The Council will use the Proceeds of Crime Act 2002, Criminal Justice Act 1988 and the provisions of PoSHFA 2013 to obtain Confiscation Orders to include Compensation Orders as well as recovery of the full criminal benefit figure where possible. The council may use its own accredited Financial Investigators or those attached to other law enforcement agencies in order to conduct investigation, obtain orders and present evidence.

13 Recording Penalties Sanctions and Prosecutions

For an effective regime of sanctions to be successful it is a requirement that accurate records of all convictions, penalties and cautions are maintained. This will enable the correct decisions to be made taking full account of the defendant's background. Therefore, it is important that a record of each is maintained.

All sanctions must be recorded by the Council and copies of all documents used to consider and issue the sanction retained, in accordance with the Council's Retention Policy, by the Counter Fraud Team and the affected service. Relevant paperwork must also be sent to the DWP (in benefit fraud cases) and the National Anti-Fraud Network to be retained on its central data-base.

In the case of prosecution all cases that result in successful convictions must be reported to the Police National Computer (PNC) Bureau at Devon & Cornwall Constabulary to update the central databases on sanction activity. Please discuss with the council's Legal Services team first, as this may have automatically been done by the Court if an Arrest Summons Number had been obtained from the Police prior to the issue of Court proceedings.

14 Publicity

It is the Council's intention to positively promote this policy as well as the outcome of any prosecutions, which will deter others from fraudulent activity.

15 Reporting and Review

In accordance with the Torbay Council's Corporate Sanction and Prosecution Policy instances of Fraud will be reported annually to the Audit Committee.

This Policy will be reviewed annually.